

South Coast Air Quality Management District 21865 Copley Drive, Diamond Bar, CA 91765

(909) 396-2000, <u>www.aqmd.gov</u>

# HYBRID STATIONARY SOURCE COMMITTEE MEETING

**Committee Members** 

Mayor Larry McCallon, Chair Supervisor Holly J. Mitchell, Vice Chair Councilmember Michael A. Cacciotti Senator Vanessa Delgado (Ret.) Board Member Veronica Padilla-Campos Councilmember José Luis Solache

April 21, 2023 + 10:30 a.m.

# **TELECONFERENCE LOCATIONS**

Kenneth Hahn Hall of Administration 500 W. Temple Street HOA Room 372 Los Angeles, CA 90012

Office of Senator Vanessa Delgado 6055 E. Washington Blvd., Suite 495 Commerce, CA 90040 Lynwood City Hall 11330 Bullis Road (Council Chambers Conference Room) Lynwood, CA 90262

A meeting of the South Coast Air Quality Management District Stationary Source Committee will be held at 10:30 a.m. on Friday, April 21, 2023 through a hybrid format of in-person attendance in the Dr. William A. Burke Auditorium at the South Coast AQMD Headquarters, 21865 Copley Drive, Diamond Bar, California, and remote attendance via videoconferencing and by telephone. Please follow the instructions below to join the meeting remotely.

Please refer to South Coast AQMD's website for information regarding the format of the meeting, updates if the meeting is changed to a full remote via webcast format, and details on how to participate:

http://www.aqmd.gov/home/news-events/meeting-agendas-minutes

ELECTRONIC PARTICIPATION INFORMATION (Instructions provided at bottom of the agenda) Join Zoom Webinar Meeting - from PC or Laptop <u>https://scaqmd.zoom.us/j/94141492308</u>

Zoom Webinar ID: 941 4149 2308 (applies to all) Teleconference Dial In +1 669 900 6833 One tap mobile +16699006833,94141492308# Audience will be allowed to provide public comment in person or through Zoom connection or telephone. PUBLIC COMMENT WILL STILL BE TAKEN

Cleaning the air that we breathe...

# AGENDA

Members of the public may address this body concerning any agenda item before or during consideration of that item (Gov't. Code Section 54954.3(a)). If you wish to speak, raise your hand on Zoom or press Star 9 if participating by telephone. All agendas for regular meetings are posted at South Coast AQMD Headquarters, 21865 Copley Drive, Diamond Bar, California, at least 72 hours in advance of the regular meeting. Speakers may be limited to three (3) minutes total for all items on the agenda.

# CALL TO ORDER

# **ROLL CALL**

## **INFORMATIONAL ITEM (Item 1)**

1.	Status of Proposed Amended Rule 1405 – Control of Ethylene (10 mins)Oxide Emissions from Sterilization and Related Operations(No Motion Required)Proposed Amended Rule 1405 includes new and enhanced requirements to further reduce stack and fugitive ethylene oxide emissions from sterilization operations, as well as reporting requirements for certain warehouses that receive materials sterilized by ethylene oxide. Staff will provide a briefing on the proposed amended rule and any key remaining issues. (Written Material Attached)	Michael Krause Assistant Deputy Executive Officer
WR	ITTEN REPORTS (Items 2 through 4)	
2.	Monthly Update of Staff's Work with U.S. EPA and CARB on New Source Review Issues for the Transition of RECLAIM Facilities to a Command-and-Control Regulatory Program ( <i>No Motion Required</i> ) This is a monthly update on staff's work with U.S. EPA and CARB regarding New Source Review issues related to the RECLAIM transition. ( <i>Written Material Attached</i> )	Michael Krause
3.	Twelve-month and Three-month Rolling Average Price of Compliance Years 2022 and 2023 NOx and SOx RTCs (January – March 2023) ( <i>No Motion Required</i> ) The attached report summarizes the twelve-month and three-month rolling average prices of NOx and SOx RTCs. ( <i>Written Material Attached</i> )	Jason Aspell Deputy Executive Officer
4.	Notice of Violation Penalty Summary ( <i>No Motion Required</i> ) This report provides the total penalties settled in March 2023 which includes Civil, Supplemental Environmental Projects, Mutual Settlement Assessment Penalty Program, Hearing Board and Miscellaneous. ( <i>Written Material Attached</i> )	Bayron Gilchrist General Counsel

# **OTHER MATTERS**

# 5. Other Business

Any member of the Committee, or its staff, on his or her own initiative or in response to questions posed by the public, may ask a question for clarification, may make a brief announcement or report on his or her own activities, provide a reference to staff regarding factual information, request staff to report back at a subsequent meeting concerning any matter, or may take action to direct staff to place a matter of business on a future agenda. (Gov't. Code Section 54954.2)

# 6. Public Comment Period

At the end of the regular meeting agenda, an opportunity is also provided for the public to speak on any subject within the Committee's authority that is not on the agenda. Speakers may be limited to three (3) minutes each.

7. Next Meeting Date: Friday, May 19, 2023 at 10:30 a.m.

# ADJOURNMENT

## Americans with Disabilities Act and Language Accessibility

Disability and language-related accommodations can be requested to allow participation in the Stationary Source Committee meeting. The agenda will be made available, upon request, in appropriate alternative formats to assist persons with a disability (Gov't Code Section 54954.2(a)). In addition, other documents may be requested in alternative formats and languages. Any disability or language related accommodation must be requested as soon as practicable. Requests will be accommodated unless providing the accommodation would result in a fundamental alteration or undue burden to the South Coast AQMD. Please contact Catherine Rodriguez at (909) 396-2735 from 7:00 a.m. to 5:30 p.m., Tuesday through Friday, or send the request to <u>crodriguez@aqmd.gov</u>.

## **Document Availability**

All documents (i) constituting non-exempt public records, (ii) relating to an item on an agenda for a regular meeting, and (iii) having been distributed to at least a majority of the Committee after the agenda is posted, are available by contacting Catherine Rodriguez at (909) 396-2735, or send the request to <u>crodriguez@aqmd.gov</u>.

# Instructions for Participating in a Virtual Meeting as an Attendee

As an attendee, you will have the opportunity to virtually raise your hand and provide public comment.

Before joining the call, please silence your other communication devices such as your cell or desk phone. This will prevent any feedback or interruptions during the meeting.

**Please note:** During the meeting, all participants will be placed on Mute by the host. You will not be able to mute or unmute your lines manually.

After each agenda item, the Chairman will announce public comment.

A countdown timer will be displayed on the screen for each public comment.

If interpretation is needed, more time will be allotted.

Once you raise your hand to provide public comment, your name will be added to the speaker list. Your name will be called when it is your turn to comment. The host will then unmute your line.

# Directions for Video ZOOM on a DESKTOP/LAPTOP:

• If you would like to make a public comment, please click on the **"Raise Hand"** button on the bottom of the screen. This will signal to the host that you would like to provide a public comment and you will be added to the list.

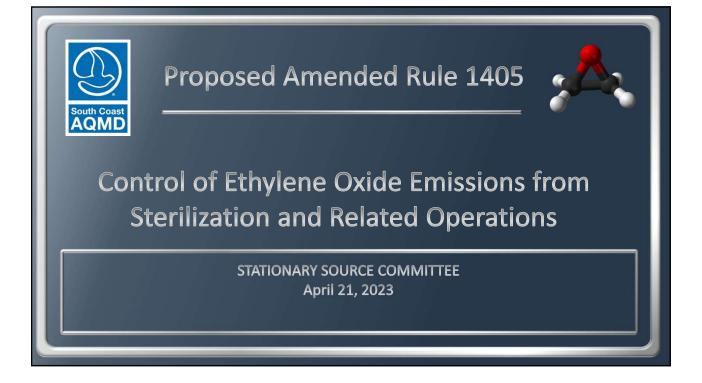
# Directions for Video Zoom on a SMARTPHONE:

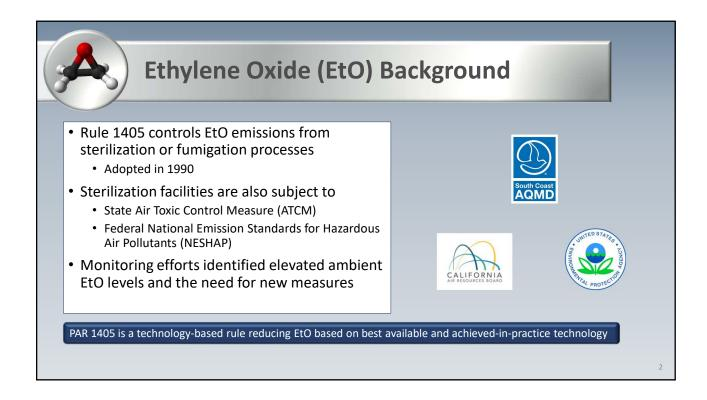
• If you would like to make a public comment, please click on the **"Raise Hand"** button on the bottom of your screen. This will signal to the host that you would like to provide a public comment and you will be added to the list.

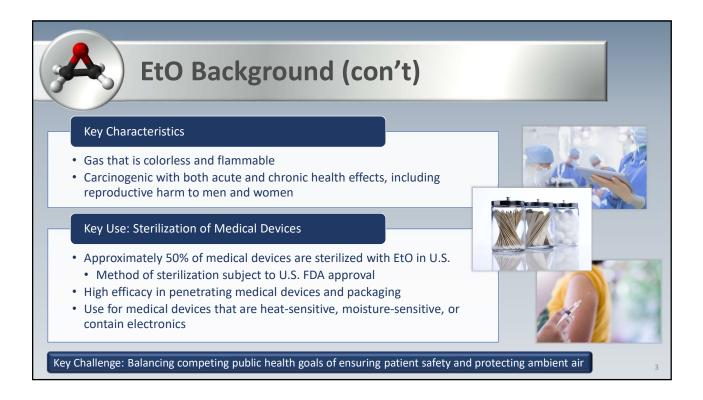
# Directions for TELEPHONE line only:

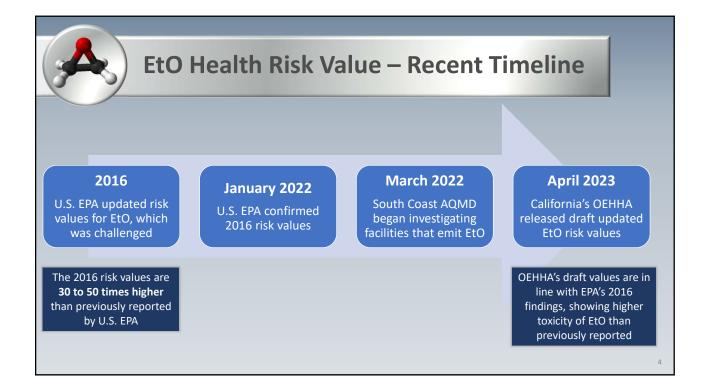
• If you would like to make public comment, please **dial** \*9 on your keypad to signal that you would like to comment.









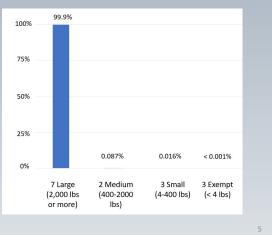


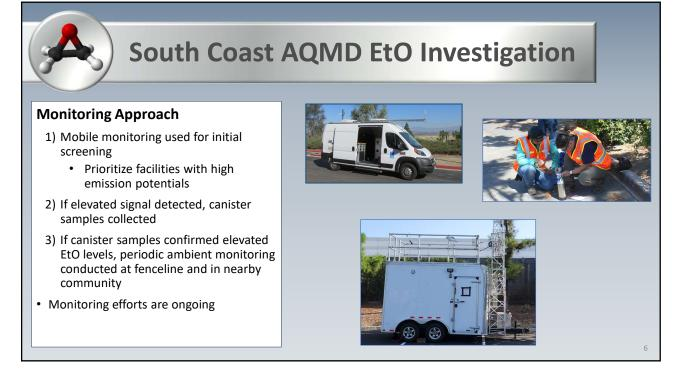


# **Universe of Sterilization Facilities**

- A total of 15 facilities performing EtO sterilization in South Coast AQMD
- Almost all EtO usage from large facilities (permitted for 2,000 lbs or more of EtO)
  - Four contract sterilizers
  - Three medical manufacturers
  - Mobile monitoring performed at all seven large sterilization facilities
- One facility accounts for half of permitted used

#### Permitted EtO Amount

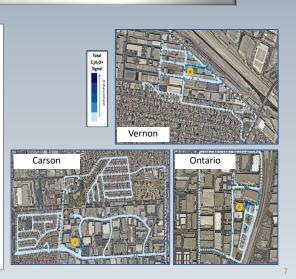


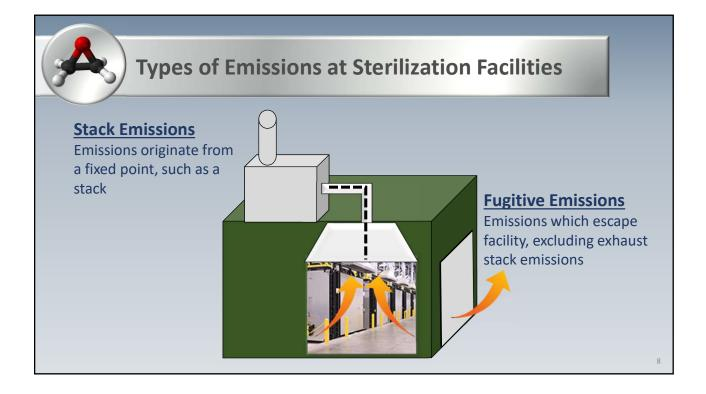




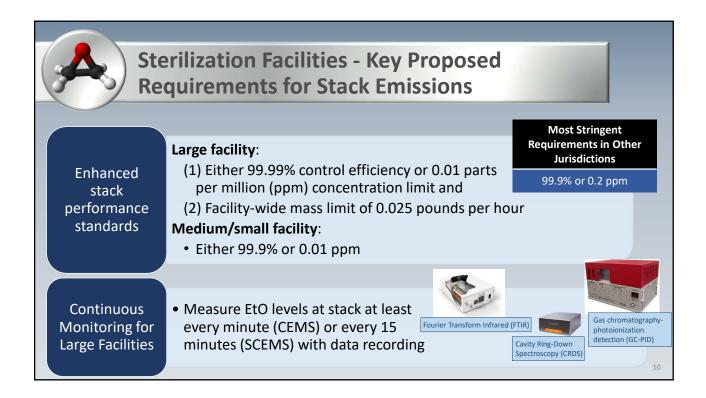
# **EtO Investigation Findings**

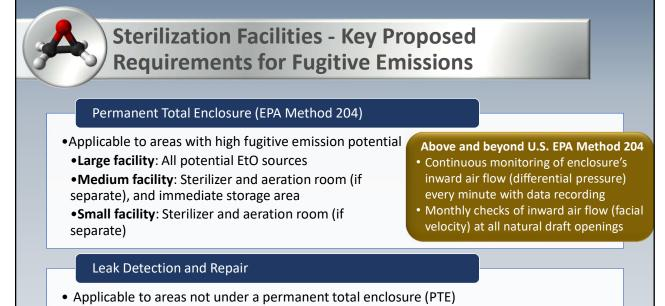
- Among all sterilization facilities monitored, elevated ambient EtO levels measured outside three large sterilization facilities
  - EtO levels drop significantly a few hundred feet away from source
  - Levels at all nearby residential communities were within typical background levels
  - Two facilities are under the AB 2588 (Air Toxics Hot Spots Program) and required to implement an Early Action Reduction Plan
  - Third facility voluntarily shut down in August 2022 to install additional controls; ambient EtO levels drop significantly



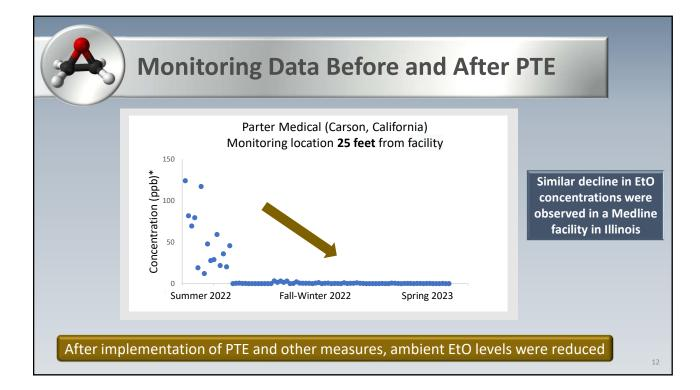








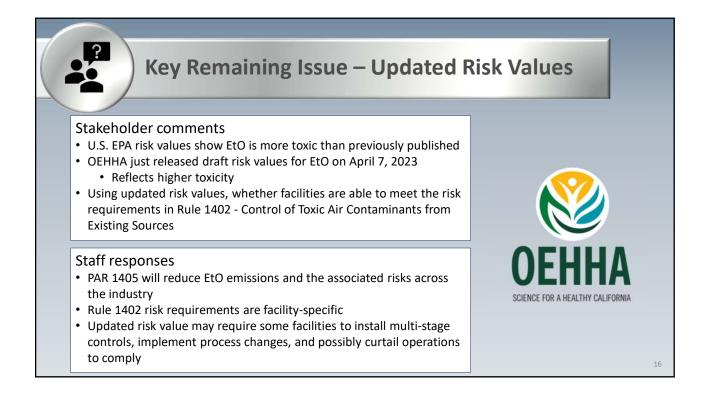
- Daily audio-visual checks
- Monthly inspections using a portable detector







	pacts	
Environmental Impacts	<ul> <li>Evaluating potential impacts under California Environmental Quality Act (CEQA)</li> <li>Preparing appropriate CEQA documentation</li> </ul>	
Costs	<ul> <li>Evaluating cost to implement rule requirements</li> <li>One-time costs (e.g., installation of control, continuous monitoring)</li> <li>Recurring costs (e.g., operating and maintenance)</li> <li>Preparing a Socioeconomic Impact Assessment</li> </ul>	
		15



# Key Remaining Issue - Delay PAR 1405

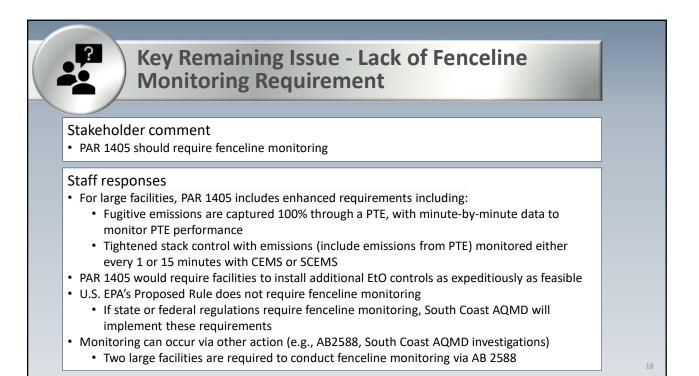
Stakeholder comment

 South Coast AQMD should pause PAR 1405 until U.S. EPA rulemaking on NESHAP is complete

#### Staff responses

- U.S. EPA's Proposed Rule released April 11, 2023 and South Coast AQMD staff is evaluating for any conflict between PAR 1405 and U.S. EPA NESHAP
  - Proposed Rule will go through its public process, and the time of final rule adoption is uncertain
- PAR 1405 would require facilities to install additional EtO controls as expeditiously as feasible and also address sterilization and related operations outside the scope of the NESHAP (i.e., warehouses)
- Rule 1405 can be amended to align with NESHAP requirements once finalized

The forger: Indicators Indicators Antidiate Antidiate Antidiate Antidiate Constructions	Environmental Topics V Laws & Regulations V	Report a Violation 🗸 About EPA 🗸
Sterfilization Facilities: National Emission Standards for Hazardous Air Pollutants NESHAP) ************************************	elated Topics: Stationary Sources of Air Pollution	CONTACT US
	Sterilization Facilities: Na	ational Emission
Citations Citations  • d)CTP Multi Student 0 @  Rule Summary  Phi action premulgates National Emission Standards for Hazardous Air Polletans  • EMANG CARA 2021-4197 @	On this page: • Bule Summary	Basic Information
Rule Summary This Joint permitting the Model Emitting Standards for Frankands on Frankands This Joint permitting the Model Emitting Standards for Frankands on Frankands This Joint permitting and the Model Standards on Frankands This Joint Permitting Standards for Frankands This Joint Permitting Standards for Frankands This Joint Permitting This Join		
spirations emit ethylene oxide, a politizant identified in the Act list of 120 hazardous by politizets 0440°, The instead of the standards is to protect public health by requiring existing and new major sources to control emissions to the instead achievable by the maximum achievable control technology (VACT) and by requiring existing and new area sources.	This action promulgates National Emission Standards for Hazardous Air NLSHAP) for ethylene code commercial sterilization and fumigation o These standards implement section 122 of the Clean Air Act and are bas	Docket Numbers           Pollutants         • <u>FPA-HQ-CAR-2013-0197</u> (#           rentifiers.         • <u>FPA-HQ-CAR-2013-0178</u> (#           ed on the         •
	operations emit ethylene oxide, a pollutant identified in the Act list of air pollutants (HAP). The intent of the standards is to protect public hear missions to the level achievable by the maximum achievable control b	IP hearerdous th by requiring existing and new major sources to control chnology (MACT) and by requiring existing and new area sources





# Key Remaining Issue – Feasibility of Implementation Timeline and Performance Standards

### Stakeholder comment

- Implementation timeline of December 31, 2024 for large facilities is insufficiently short and more time is needed due to limited vendors, supply chain issues and surge of demand for control and monitoring equipment with U.S. EPA's rulemaking
- · Performance standards are not feasible to achieve and should be less stringent

### Staff responses

- Implementation timeline developed based on stakeholder input and three large sterilization facilities that have implemented or have committed to implement these control measures in a similar timeframe
- Performance standards are established based on source test data and monitoring data from sterilization facilities that have already recently upgraded their air pollution controls
- Continue to evaluate feasibility of proposed requirements



# April 2023 Update on Work with U.S. EPA and CARB on New Source Review Issues for the RECLAIM Transition

At the October 5, 2018 Board meeting, the Board directed staff to provide the Stationary Source Committee with a monthly update of staff's work with U.S. EPA regarding resolving NSR issues for the transition of facilities from RECLAIM to a command-and-control regulatory structure. Key activities with U.S. EPA and CARB since the last report are summarized below.

- RECLAIM/NSR Working Group meeting was not held in April
- Next meeting scheduled for May 11, 2023 to discuss the latest considerations for proposed amendments to Regulation XIII and XX



# Twelve-Month and Three-Month Rolling Average Price of Compliance Years 2022 and 2023 NOx and SOx RTCs (January – March 2023)

April 2023 Report to Stationary Source Committee

# Table I

Twelve-Month Rolling Average Price Data for Compliance Year 2022 NOx RTCs (Report to Governing Board if rolling average price greater than \$22,500/ton)<sup>1</sup>

Tw	Twelve-Month Rolling Average Price Data for Compliance Year 2022 NOx RTC							
Reporting Month	12-Month Period	Total Volume Traded with Price During Past 12-month (tons)	Total Price of Volume Traded During Past 12-month (\$)	Number of Trades with Price	Rolling Average Price <sup>2</sup> (\$/ton)			
Jan-22	Jan-21 to Dec-21	165.4	\$5,473,709	18	\$33,085			
Feb-22	Feb-21 to Jan-22	165.4	\$5,473,709	18	\$33,085			
Mar-22	Mar-21 to Feb-22	165.4	\$5,473,709	18	\$33,085			
Apr-22	Apr-21 to Mar-22	193.6	\$6,611,522	22	\$34,146			
May-22	May-21 to Apr-22	194.6	\$6,656,124	24	\$34,198			
Jun-22	Jun-21 to May-22	176.4	\$6,227,716	22	\$35,311			
Jul-22	Jul-21 to Jun-22	174.8	\$6,373,786	24	\$36,457			
Aug-22	Aug-21 to Jul-22	176.3	\$6,434,733	32	\$36,489			
Sep-22	Sep-21 to Aug-22	174.6	\$6,443,413	33	\$36,894			
Oct-22	Oct-21 to Sep-22	151.8	\$5,960,928	31	\$39,280			
Nov-22	Nov-21 to Oct-22	155.6	\$6,005,989	44	\$38,611			
Dec-22	Dec-21 to Nov-22	105.6	\$4,005,989	42	\$37,953			
Jan-23	Jan-22 to Dec-22	87.8	\$3,238,965	41	\$36,871			
Feb-23	Feb-22 to Jan-23	286.8	\$6,212,543	77	\$21,659			
Mar-23	Mar-22 to Feb-23	356.0	\$7,298,709	93	\$20,501			
Apr-23	Apr-22 to Mar-23	327.8	\$6,160,896	89	\$18,792			

# Table II

Twelve-Month Rolling Average Price Data for Compliance Year 2023 NOx RTCs (Report to Governing Board if rolling average price greater than \$22,500/ton)<sup>1</sup>

Two	Twelve-Month Rolling Average Price Data for Compliance Year 2023 NOx RTC							
Reporting Month	12-Month Period	Total Volume Traded with Price During Past 12-month (tons)	Total Price of Volume Traded During Past 12-month (\$)	Number of Trades with Price	Rolling Average Price <sup>2</sup> (\$/ton)			
Jan-23	Jan-22 to Dec-22	40.8	\$1,954,673	5	\$47,864			
Feb-23	Feb-22 to Jan-23	40.9	\$1,956,548	6	\$47,866			
Mar-23	Mar-22 to Feb-23	40.9	\$1,956,548	6	\$47,866			
Apr-23	Apr-22 to Mar-23	40.9	\$1,956,548	6	\$47,866			

# Table III

Three-Month Rolling Average Price Data for Compliance Year 2022 NOx RTCs (Report to Governing Board if rolling average price greater than \$35,000/ton)<sup>1</sup>

Th	Three-Month Rolling Average Price Data for Compliance Year 2022 NOx RTC							
Reporting Month	3-Month Period	Total Volume Traded with Price During Past 3- month (tons)	Total Price of Volume Traded During Past 3-month (\$)	Number of Trades with Price	Rolling Average Price <sup>2</sup> (\$/ton)			
Jan-22	Oct-21 to Dec-21	97.4	\$3,780,324	10	\$38,803			
Feb-22	Nov-21 to Jan-22	79.5	\$3,110,524	7	\$39,114			
Mar-22	Dec-21 to Feb-22	29.5	\$1,110,524	5	\$37,614			
Apr-22	Jan-22 to Mar-22	28.2	\$1,137,813	4	\$40,372			
May-22	Feb-22 to Apr-22	29.2	\$1,182,415	6	\$40,506			
Jun-22	Mar-22 to May-22	29.2	\$1,182,415	6	\$40,506			
Jul-22	Apr-22 to Jun-22	21.3	\$852,942	6	\$40,000			
Aug-22	May-22 to Jul-22	24.3	\$962,009	13	\$39,531			
Sep-22	Jun-22 to Aug-22	25.1	\$998,189	15	\$39,706			
Oct-22	Jul-22 to Sep-22	4.8	\$189,849	11	\$39,359			
Nov-22	Aug-22 to Oct-22	22.5	\$751,041	18	\$33,377			
Dec-22	Sep-22 to Nov-22	21.7	\$714,861	16	\$32,946			
Jan-23	Oct-22 to Dec-22	33.5	\$1,058,361	20	\$31,577			
Feb-23	Nov-22 to Jan-23	210.8	\$3,317,078	40	\$15,735			
Mar-23	Dec-22 to Feb-23	280.0	\$4,403,244	56	\$15,726			
Apr-23	Jan-23 to Mar-23	268.2	\$4,059,744	52	\$15,138			

# Table IV

Three-Month Rolling Average Price Data for Compliance Year 2023 NOx RTCs (Report to Governing Board if rolling average price greater than \$35,000/ton)<sup>1</sup>

Th	Three-Month Rolling Average Price Data for Compliance Year 2023 NOx RTC							
Reporting Month	3-Month Period	Total Volume Traded with Price During Past 3- month (tons)	Total Price of Volume Traded During Past 3-month (\$)	Number of Trades with Price	Rolling Average Price <sup>2</sup> (\$/ton)			
Jan-23	Oct-22 to Dec-22	14.4	\$545,813	3	\$38,000			
Feb-23	Nov-22 to Jan-23	14.4	\$547,688	4	\$38,031			
Mar-23	Dec-22 to Feb-23	14.4	\$547,688	4	\$38,031			
Apr-23	Jan-23 to Mar-23	0.04	\$1,875	1	\$50,000			

<sup>&</sup>lt;sup>1</sup> District Rule 2002 (f)(1)(H) requires that any rolling average price greater than the threshold triggers a report to the Governing Board. The Governing Board determined at the March 3, 2023 meeting that the requirements of Rule 2002 (f)(1)(H) are no longer applicable to the RECLAIM program, therefore this information is provided as a courtesy.

<sup>&</sup>lt;sup>2</sup> District Rule 2015(b)(6) - Backstop Provisions provides additional "evaluation and review of the compliance and enforcement aspects of the RECLAIM program" if the average annual RTC price reported in the RECLAIM Annual Audit Report exceeds \$15,000 per ton. The average annual RTC price is reported to the Governing Board in March of each year. The Governing Board determined at the March 3, 2023 meeting that no additional analysis or action was required in response to the price threshold exceedance from the most recent report.

# Table V

Twelve-Month Rolling Average Price Data for Compliance Year 2022 SOx RTCs (Report to Governing Board if rolling average price greater than \$50,000/ton)<sup>3</sup>

Tw	Twelve-Month Rolling Average Price Data for Compliance Year 2022 SOx RTC						
Reporting Month	12-Month Period	Total Volume Traded with Price During Past 12- month (tons)	Total Price of Volume Traded During Past 12-month (\$)	Number of Trades with Price	Rolling Average Price⁴ (\$/ton)		
Jan-22	Jan-21 to Dec-21	None	-	-	-		
Feb-22	Feb-21 to Jan-22	None	-	-	-		
Mar-22	Mar-21 to Feb-22	None	-	-	-		
Apr-22	Apr-21 to Mar-22	None	-	-	-		
May-22	May-21 to Apr-22	None	-	-	-		
Jun-22	Jun-21 to May-22	None	-	-	-		
Jul-22	Jul-21 to Jun-22	None	-	-	-		
Aug-22	Aug-21 to Jul-22	None	-	-	-		
Sep-22	Sep-21 to Aug-22	None	-	-	-		
Oct-22	Oct-21 to Sep-22	None	-	-	-		
Nov-22	Nov-21 to Oct-22	None	-	-	-		
Dec-22	Dec-21 to Nov-22	None	-	-	-		
Jan-23	Jan-22 to Dec-22	131.5	\$262,908	6	\$2,000		
Feb-23	Feb-22 to Jan-23	135.3	\$273,999	8	\$2,025		
Mar-23	Mar-22 to Feb-23	135.3	\$273,999	8	\$2,025		
Apr-23	Apr-22 to Mar-23	135.3	\$273,999	8	\$2,025		

# Table VI

Twelve-Month Rolling Average Price Data for Compliance Year 2023 SOx RTCs (Report to Governing Board if rolling average price greater than \$50,000/ton)<sup>3</sup>

Tw	Twelve-Month Rolling Average Price Data for Compliance Year 2023 SOx RTC							
Reporting Month	12-Month Period	Total Volume Traded with Price During Past 12- month (tons)	Total Price of Volume Traded During Past 12-month (\$)	Number of Trades with Price	Rolling Average Price⁴ (\$/ton)			
Jan-23	Jan-22 to Dec-22	None	-	-	-			
Feb-23	Feb-22 to Jan-23	None	-	-	-			
Mar-23	Mar-22 to Feb-23	None	-	-	-			
Apr-23	Apr-22 to Mar-23	None	-	-	-			

 <sup>&</sup>lt;sup>3</sup> Pursuant to District Rule 2002(f)(1)(Q), the requirement to report 12-month rolling average SOx RTC price ended February 1, 2020. This table is provided as a courtesy.
 <sup>4</sup> District Rule 2015(b)(6) - Backstop Provisions provides additional "evaluation and review of the compliance and enforcement aspects of the RECLAIM program" if the average annual RTC price reported in the RECLAIM Annual Audit Report exceeds \$15,000 per ton. The average annual RTC price is reported to the Governing Board in March of each year.

### SOUTH COAST AIR QUALITY MANAGEMENT DISTRICT General Counsel's Office

## Settlement Penalty Report (03/01/2023 - 03/31/2023)

Total Penalties	6
Civil Settlement: Hearing Board Settlement: MSPAP Settlement:	\$232,318.00 \$7,000.00 \$27,339.00
Total Cash Settlements:	\$266,657.00

### Fiscal Year through 03/31/2023 Cash Total: \$4,412,244.71

Fac ID	Company Name	Rule Number	Settled Date In	t Notice Nbrs	<b>Total Settlement</b>
Civil					
185836	CASSADY ROOFING, INC.	40 CFR 61.145, 1403	03/29/2023 NE	P67525	\$10,900.00
148925	CHERRY AEROSPACE	2012	03/01/2023 NE	P68669	\$2,727.50
800372	EQUILON ENTER. LLC, SHELL OIL PROD. US	462, 2004, 2012 Appendix A, 3002	03/01/2023 EC	P67380, P69255, P69285	\$4,000.00
12332	GATX CORPORATION	3002	03/01/2023 JL	P74107, P74131	\$9,819.00
190666	H&T SEAFOOD, INC.	1415.1	03/03/2023 SH	P67025	\$1,000.00
97578	HI TECH ENVIRONMENTAL SVCS, INC.	222, 1403	03/24/2023 BT	P65934, P68810, P69443	\$2,000.00
177197	IDCS CONSTRUCTION	40 CFR 61.145, 1403	03/10/2023	P72964	\$3,900.00
193175	JEFFERSON, BARBARA L TRUST	40 CFR 61.145, 1403	03/08/2023 NE	P67529	\$1,865.00
155877	MILLERCOORS USA, LLC	2004, 2012 Appendix A, 3002	03/01/2023 EC	P66122, P66129, P66130, P66144	\$14,200.00
163406	P.W. STEPHENS ENVIRONMENTAL, INC.	40 CFR 61.145, 1403	03/24/2023 BT	P64590, P64591, P65515, P65918, P65929, P66442, P67407, P67490, P68801, P69404, P69421, P69832, P70135, P70289, P74423, P74439, P74572, P74588, P76228	\$56,900.00

Fac ID	Company Name	Rule Number	Settled Date	Init	Notice Nbrs	Total Settlement
140518	SHANCOR TESTING	461, 1166	03/29/2023	ND	P66023, P67604, P68446, P70233, P70367	\$28,689.50
101977	SIGNAL HILL PETROLEUM, INC.	1173, 203, 2004	03/29/2023	JL	P66516, P66849, P73367, P74525	\$33,373.50
170543	SIGNAL HILL PETROLEUM, INC.	203, 463	03/08/2023	ND	P66841, P69295	\$16,926.00
183009	SIGNAL HILL PETROLEUM, INC.	203, 463	03/29/2023	JL	P69267	\$8,782.50
800436	TESORO REFINING AND MARKETING CO., LLC	221, 463, 1105.1, 1118, 1173, 1176, 2012, 3002	03/22/2023	DH	P63370, P68964, P68966, P68968	\$1,000.00
800288	UNIV CAL IRVINE (NSR USE ONLY)	218, 3002	03/08/2023	JL	P68591, P68596, P76404	\$19,638.00
192287	WHITTIER BROKERS	40 CFR 61.145, 1403	03/08/2023	ND	P67526	\$3,597.00
177720	ZOUHEIR OIL, INC.	461, 41960.2	03/29/2023	JL	P69624, P69631, P69636	\$13,000.00
Total Civil	Settlements : \$232,318.00					
Hearing Bo	pard					
112573	FREUND BAKING COMPANY	1153.1	03/29/2023	JL	6226-1	\$3,500.00
112573	FREUND BAKING COMPANY	1153.1	03/01/2023	JL	6226-1	\$3,500.00
Total Heari	ng Board Settlements : \$7,000.00					
MSPAP						
147870	ARCO OF DOWNEY	461	03/24/2023	GV	P78651	\$718.00
57088	ASSOCIATED READY MIXED CONCRETE	403	03/03/2023	MT	P76410	\$4,455.00
194813	DR HORTON DEL SOL PROJECT	403	03/17/2023	GV	P64790	\$4,455.00
115888	INTERNATIONAL FORKLIFT CO., INC	203	03/03/2023	GV	P74458	\$1,337.00
155794	LAX WHEEL REFINISHING, INC.	203, 1147	03/10/2023	GV	P76302	\$6,415.00
101461	ORTIZ ENTERPRISES, INC.	403	03/07/2023	GV	P68787	\$2,807.00
135682	VASQUEZ MAINTENANCE	1166	03/03/2023	GV	P70198	\$1,524.00
173722	WESTERN OIL, INC.	41960, 461	03/17/2023	GV	P74822	\$2,118.00
52142	YOLANDAS PLATING	203, 1469	03/03/2023	GV	P70148	\$3,510.00
Total MSPA	AP Settlements : \$27,339.00					

### SOUTH COAST AQMD'S RULES AND REGULATIONS INDEX FOR MARCH 2023 PENALTY REPORT

### **REGULATION II - PERMITS**

- Rule 203 Permit to Operate
- Rule 218 Continuous Emission Monitoring
- Rule 221 Plans
- Rule 222 Filing Requirements for Specific Emission Sources Not Requiring a Written Permit Pursuant to Regulation II.

### **REGULATION IV - PROHIBITIONS**

- Rule 403 Fugitive Dust Pertains to solid particulate matter emitted from man-made activities.
- Rule 461 Gasoline Transfer and Dispensing
- Rule 462 Organic Liquid Loading
- Rule 463 Storage of Organic Liquids

### **REGULATION XI - SOURCE SPECIFIC STANDARDS**

- Rule 1105.1 Reduction of PM and Ammonia Emissions from Fluid Catalytic Cracking Units
- Rule 1118 Emissions from Refinery Flares
- Rule 1147 NOx Reductions from Miscellaneous Sources
- Rule 1153.1 Emissions of Oxides of Nitrogen from Commercial Food Ovens
- Rule 1166 Volatile Organic Compound Emissions from Decontamination of Soil
- Rule 1173 Fugitive Emissions of Volatile Organic Compounds
- Rule 1176 Sumps and Wastewater Separators

### **REGULATION XIV - TOXICS**

- Rule 1403 Asbestos Emissions from Demolition/Renovation Activities
- Rule 1415.1 Reduction of Refrigerant Emissions from Stationary Refrigeration Systems
- Rule 1469 Hexavalent Chromium Emissions from Chrome Plating and Chromic Acid Anodizing Operations

## **REGULATION XX - REGIONAL CLEAN AIR INCENTIVES MARKET (RECLAIM)**

- Rule 2004 Requirements
- Rule 2012 Requirements for Monitoring, Reporting, and Recordkeeping for Oxides of Nitrogen (NOx) Emissions

Appendix A

Rule 2012 Protocol for Monitoring, Reporting, and Recordkeeping for Oxides of Nitrogen (NOx) Emissions

### **REGULATION XXX-TITLE V PERMITS**

Rule 3002 Requirements

# CODE OF FEDERAL REGULATIONS

40 CFR 61.145 Standard for Demolition and Renovation

# CALIFORNIA HEALTH AND SAFETY CODE

41960 Certification of Gasoline Vapor Recovery System

41960.2 Gasoline Vapor Recovery