
Field Evaluation of SainSmart





Background

- From 3/17/2017 to 5/12/2017, three **SainSmart** sensors were deployed in Rubidoux and were run side-by-side SCAQMD Federal Reference Method (FRM) instruments measuring the same pollutants
- SainSmart (3 units tested):
 - Particle sensor; Plantower PMS5003 (optical; non-FEM)
 - Each unit measures PM_{2.5} (μg/m³), HCHO (μg/m³), CO₂ (ppm), ambient air temperature (C), relative humidity (%)
 - ➤ Unit cost: ~\$170
 - ➤ Time resolution: 30-sec
 - ➤ Units IDs:
 - COM_22
 - COM_23
 - COM_24



- MetOne BAM (reference method):
 - ▶Beta-attenuation monitor (FEM PM_{2.5})
 - ➤ Measures PM_{2.5} (μg/m³)
 - ➤ Unit cost: ~\$20,000
 - ➤ Time-resolution: 1-hr

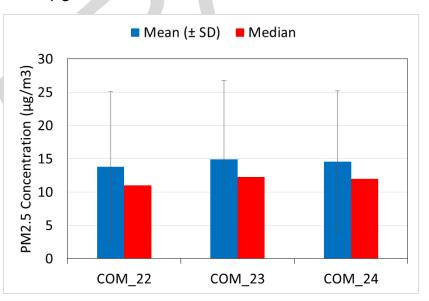


Data validation & recovery

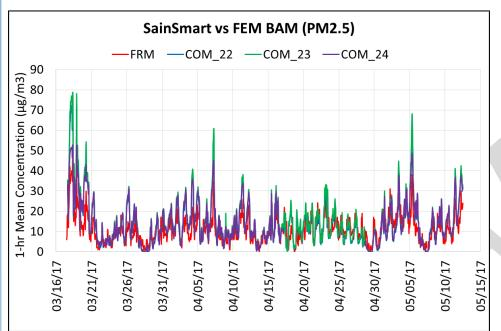
- Basic QA/QC procedures were used to validate the collected data (i.e. obvious outliers, negative values, and invalid data-points were eliminated from the data-set)
- Except for COM_24, data recovery was near 100% for other units testes
- For COM_24, data recovery was ~80% since the unit was down for 12 days

SainSmart; intra-model variability

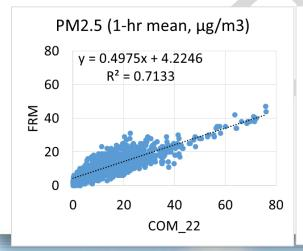
• Low measurement variations were observed between the three SainSmart devices tested for $PM_{2.5}$ mass concentrations in $\mu g/m^3$.

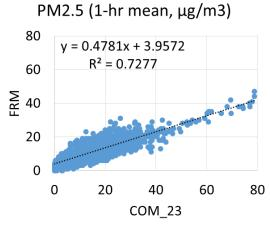


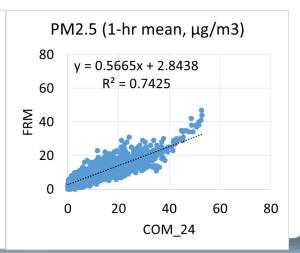
SainSmart Sensor vs FEM BAM (PM_{2.5} Mass; 1-hr mean)



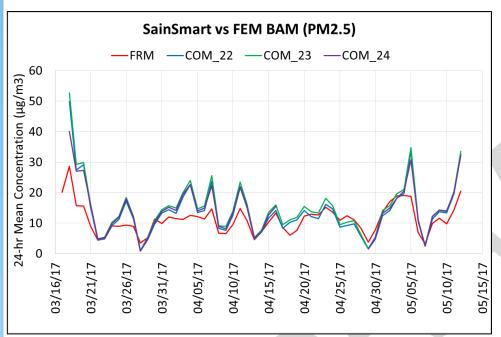
- SainSmart PM_{2.5} mass measurements show strong correlations with the corresponding FEM BAM data (R² > 0.71).
- The three sensors seem to track well the diurnal variations as recorded by the FEM BAM instrument.
- SainSmart devices moderately overestimate the FEM measurement data.



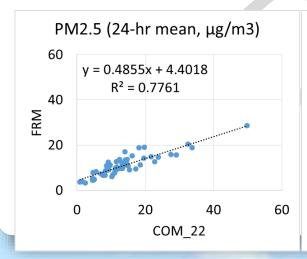


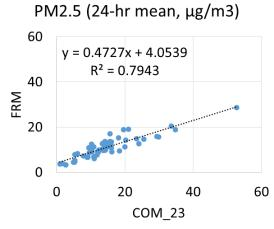


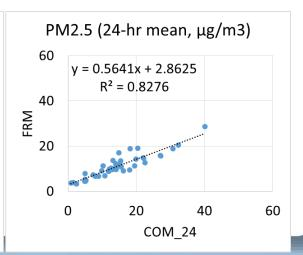
SainSmart Sensor vs FEM BAM (PM_{2.5} Mass; 24-hr mean)



- SainSmart PM_{2.5} mass measurements correlate very well with the corresponding FEM BAM data (R² > 0.77).
- SainSmart devices moderately overestimate the FEM measurement data.







Discussion

- Overall, SainSmart devices were reliable with high data recovery (~100%), except for one unit which showed ~80% data recovery
- All three sensors showed low intra-model variability for PM_{2.5} mass concentration
- The SainSmart sensors demonstrated very well correlations (R² > 0.7) with the FEM instrument and moderately overestimated the FEM (BAM) measurement data
- The sensors tracked well the PM_{2.5} diurnal variations as recoded by the FEM instrument.
- It should be noted that no sensor calibration had been performed by SCAQMD Staff prior to the beginning of this field testing
- Laboratory chamber testing may be necessary to fully evaluate the performance of these sensors over different / more extreme environmental conditions
- All results are still preliminary