# **AQ-SPEC**

## Air Quality Sensor Performance Evaluation Center

# Sensor Description

Manufacturer/Model: Ecomesure/EcomSmart

Pollutants: **NO**<sub>2</sub>

Time Resolution: 1-min

Type: Electrochemical



# Additional Information

### Field evaluation report:

http://www.aqmd.gov/aqspec/evaluations/criteriapollutants/field

### Lab evaluation report:

http://www.aqmd.gov/aqspec/evaluations/criteriapollutants/laboratory

#### **AQ-SPEC** website:

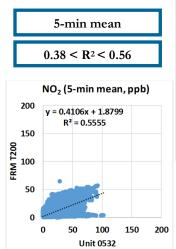
http://www.aqmd.gov/aq-spec

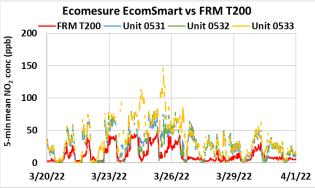
## **Evaluation Summary**

- The accuracy of the Ecomesure EcomSmart sensors ranged from -290% to 48%. Overall, the sensors overestimated the NO<sub>2</sub> measurements from FRM T200 in the laboratory experiments at 20°C and 40% RH.
- The Ecomesure EcomSmart sensors exhibited high precision for all T/RH combinations and all NO<sub>2</sub> concentrations.
- The Ecomesure EcomSmart sensors (IDs: 0531, 0532, 0533) showed low intra-model variability in the field and laboratory evaluations.
- Data recovery was  $\sim$ 96% 100% from all units in both field and laboratory evaluations.
- The Ecomesure EcomSmart sensors showed weak to moderate correlations (0.38 < R<sup>2</sup> < 0.56, 5-min mean) with the corresponding FRM T200 data in the field evaluation and strong correlations with the FRM T200 in the laboratory evaluations (R<sup>2</sup> ~ 0.89).
- The same three Ecomesure EcomSmart units were tested both in the field (1st stage of testing) and in the laboratory (2nd stage of testing). Note that Unit 0531 did not transmit data during the NO<sub>2</sub> evaluation.

## Field Evaluation Highlights

- Deployment period 03/10/2022 to 05/10/2022: the three Ecomesure EcomSmart sensors showed weak to moderate correlations with the corresponding FRM NO<sub>2</sub> data.
- The units exhibited low intra-model variability and data recovery for NO<sub>2</sub> measurements was ~96% from all units.





Coefficient of Determination (R<sup>2</sup>) quantifies how the three sensors followed the NO<sub>2</sub> concentration change by the reference instruments.

An R<sup>2</sup> approaching the value of 1 reflects a near perfect agreement, whereas a value of 0 indicates a complete lack of correlation.

## Laboratory Evaluation Highlights

#### Accuracy (NO<sub>2</sub>)

A (%) = 
$$100 - \frac{|\bar{X} - \bar{R}|}{\bar{R}} * 100$$

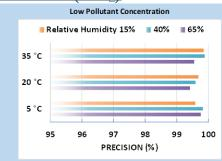
Steady State (#)	Sensor Mean (ppb)	FRM T200 (ppb)	Accuracy (%)
1	135.1	27.6	-290.0
2	139.6	49.6	-81.5
3	154.3	71.3	-16.4
4	187.9	102.6	16.9
5	320.6	210.9	48.0

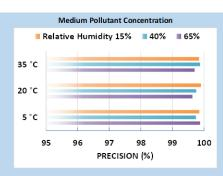
Accuracy was evaluated by a concentration ramping experiment at 20 °C and 40% RH. The sensor's readings at each ramping steady state are compared to the reference instrument.

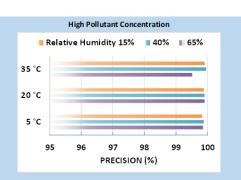
A negative % means sensors' overestimation by more than two fold. The higher the positive value (close to 100%), the higher the sensor's accuracy.



Precision (NO<sub>2</sub>)



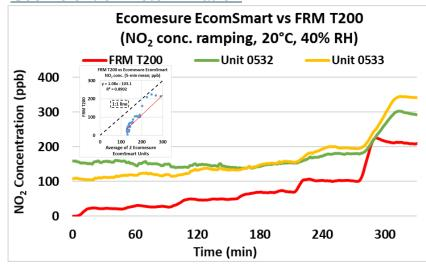




100% represents high precision.

Sensor's ability to generate precise measurements of NO<sub>2</sub> concentration at low, medium, and high pollutant levels were evaluated under 9 combinations of T and RH, including extreme weather conditions like cold and dry (5°C and 15% RH) cold and humid (5°C and 65% RH), hot and humid (35°C and 65% RH), or hot and dry (35°C and 15% RH).

#### Coefficient of Determination



The Ecomesure EcomSmart sensors showed strong correlations with the corresponding FRM T200 NO<sub>2</sub> data ( $R^2 \sim 0.89$ ) at 20°C and 40% RH.

### **Climate Susceptibility**

From the laboratory studies, temperature and relative humidity had minimal effect on the Ecomesure EcomSmart sensors' precision.

#### **Observed Interferents**

RН



All documents, reports, data, and other information provided in this document are for informational use only. Mention of trade names or commercial products does not constitute endorsement or recommendation. As a Government Agency, the South Coast AQMD and its AQ-SPEC program highly recommend interested entities to make use and purchase decisions based on the requirements of their study design, the technical aspects and features of their specific project applications.