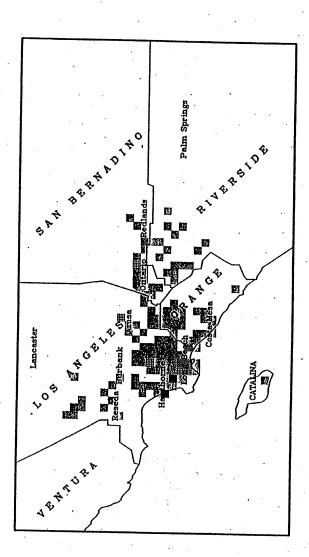


# RECLAIM Annual Report Quarterly Emission Maps Compliance Year 1995

#### APPENDIX G QUARTERLY EMISSION MAPS

# RECLAIM Facilities

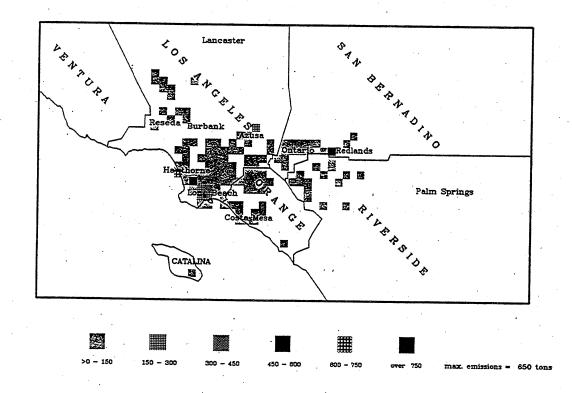
7/96 To 9/96 Certified NOx Emissions (Tons) From



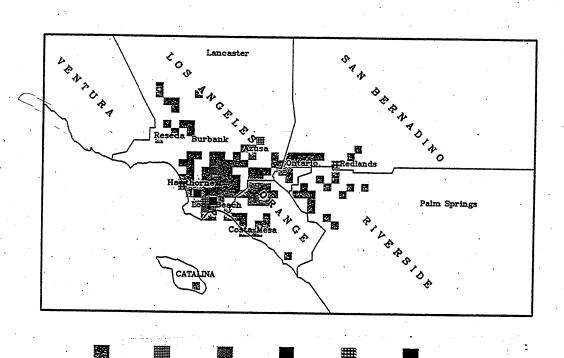
#

>0 - 150

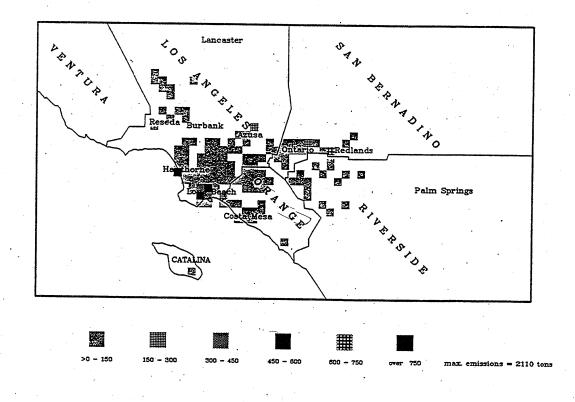
Certified NOx Emissions (Tons) From 4/96 To 6/96



# RECLAIM Facilities Certified NOx Emissions (Tons) From 1/96 To 3/96

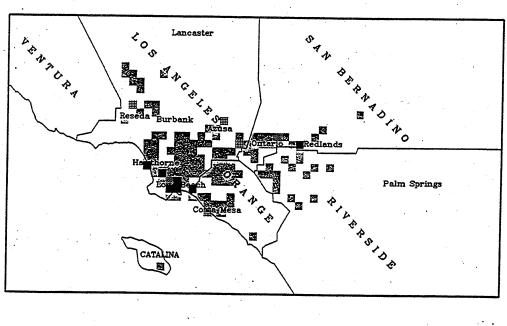


Certified NOx Emissions (Tons) From 10/95 To 12/95



## **RECLAIM Facilities**

Certified NOx Emissions (Tons) From 7/95 To 9/95





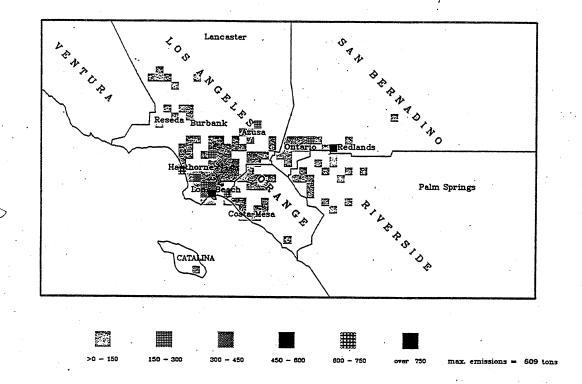






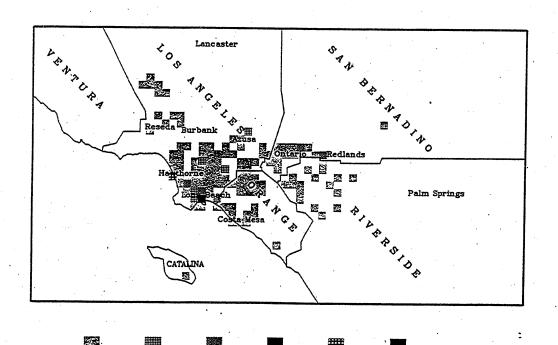


Certified NOx Emissions (Tons) From 4/95 To 6/95

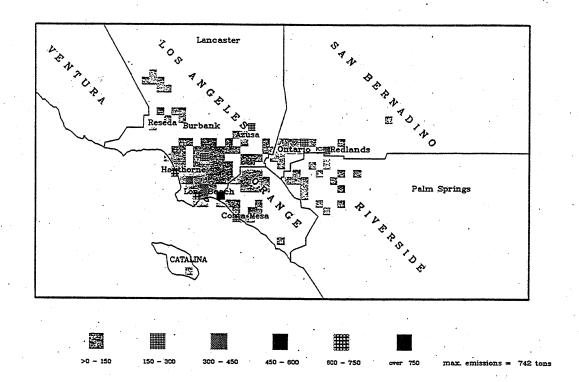


## **RECLAIM Facilities**

Certified NOx Emissions (Tons) From 1/95 To 3/95

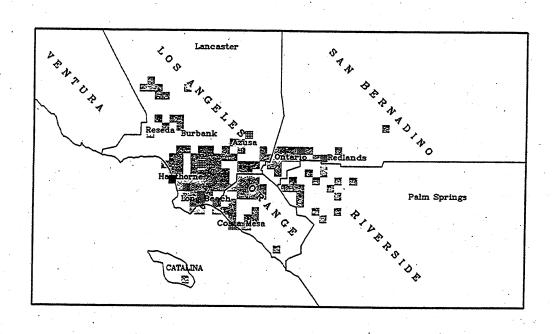


Certified NOx Emissions (Tons) From 10/94 To 12/94

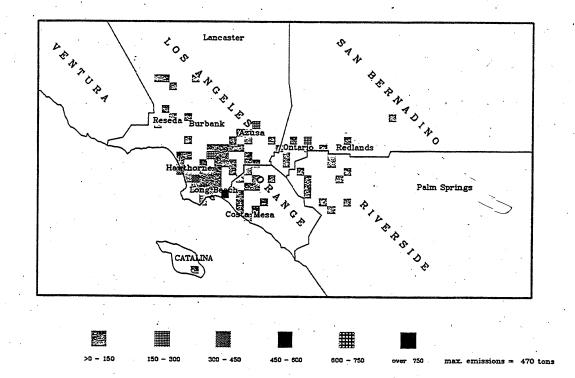


# **RECLAIM Facilities**

Certified NOx Emissions (Tons) From 7/94 To 9/94

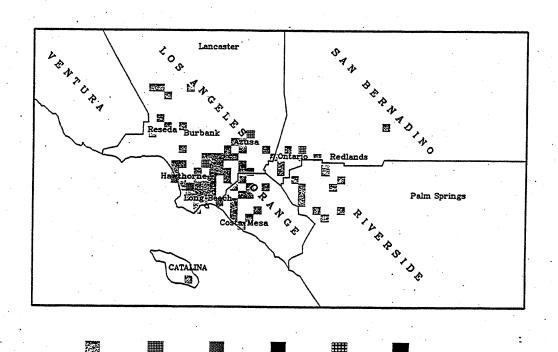


Certified NOx Emissions (Tons) From 4/94 To 6/94



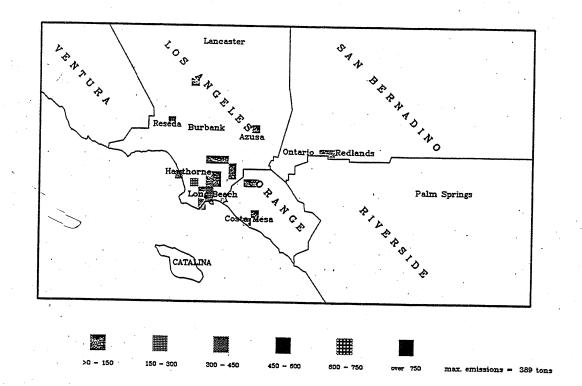
#### **RECLAIM Facilities**

Certified NOx Emissions (Tons) From 1/94 To 3/94



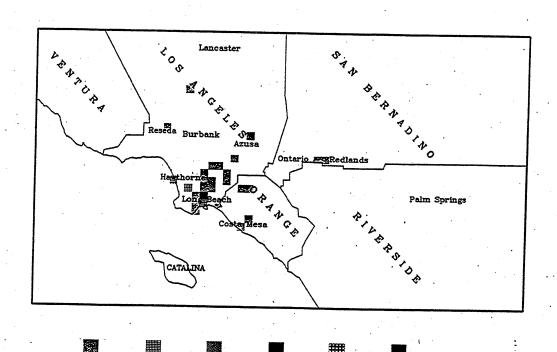
111

Certified SOx Emissions (Tons) From 7/96 To 9/96

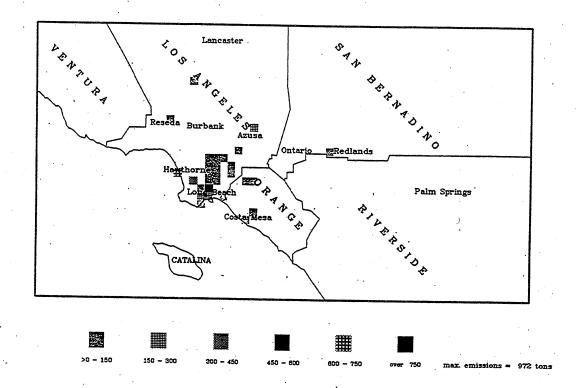


# RECLAIM Facilities

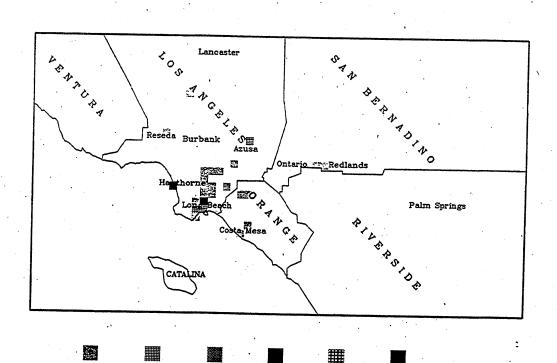
Certified S0x Emissions (Tons) From 4/96 To 6/96



Certified SOx Emissions (Tons) From 1/96 To 3/96

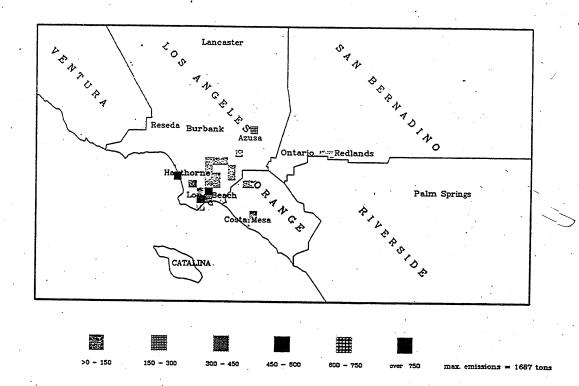


# RECLAIM Facilities Certified SOx Emissions (Tons) From 10/95 To 12/95



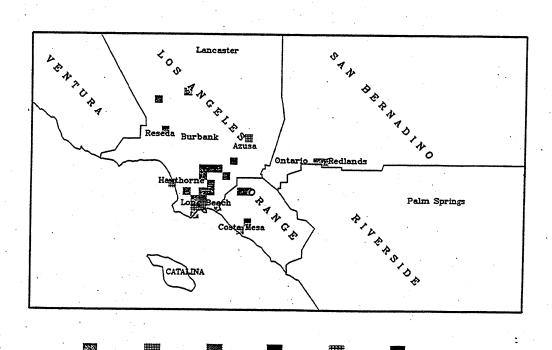
115

Certified SOx Emissions (Tons) From 7/95 To 9/95

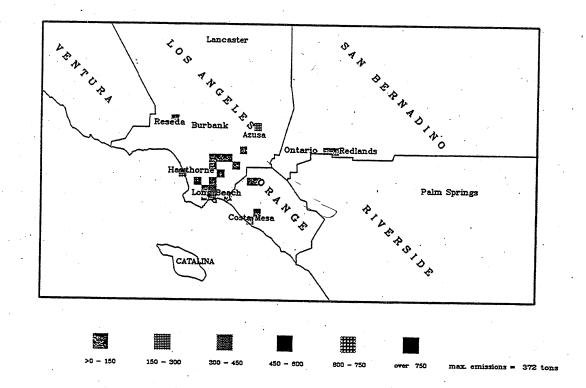


# RECLAIM Facilities

Certified S0x Emissions (Tons) From 4/95 To 6/95



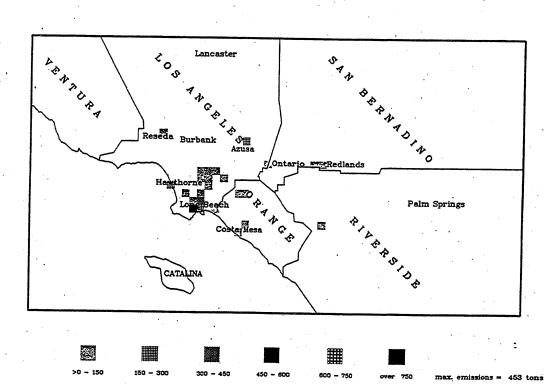
Certified SOx Emissions (Tons) From 1/95 To 3/95



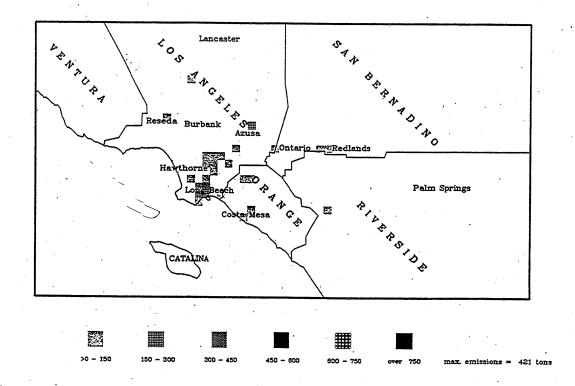
118

# **RECLAIM Facilities**

Certified SOx Emissions (Tons) From 10/94 To 12/94

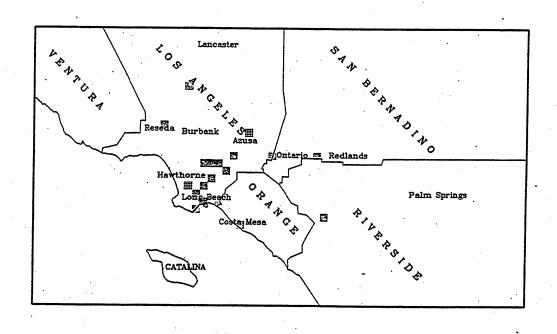


Certified SOx Emissions (Tons) From 7/94 To 9/94



# **RECLAIM** Facilities

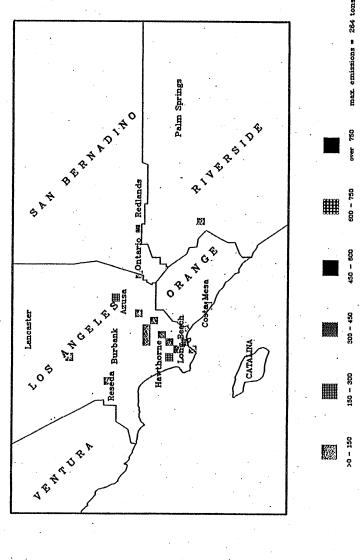
Certified SOx Emissions (Tons) From 4/94 To 6/94



121

RECLAIM Facilities

3/94 Certified SOx Emissions (Tons) From 1/94 To



APPENDIX H
ANNUAL EMISSION MAPS