

RECLAIM Annual Report Quarterly Emission Maps Compliance Year 1996

Facility ID Facility Name City and County SIC

19167 RJ Noble Company Orange, Orange County 2951 NOx

Pollutant(s) Cycle Job Gain Job Loss

2 0

Comments

No actual job gain but hiring of consultants to prepare RECLAIM reports has increased.

APPENDIX F **QUARTERLY NOX EMISSION MAPS**

PAGE E - 4

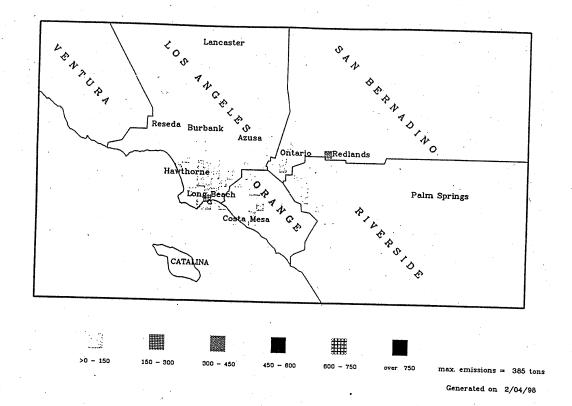
MARCH 1998

000063

PAGE F - 1

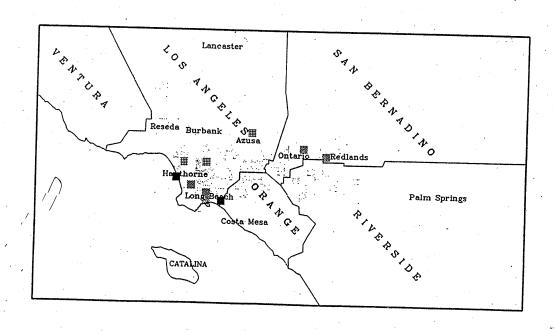
MARCH 1998

Certified NOx Emissions (Tons) From 10/97 To 12/97



RECLAIM Facilities

Certified NOx Emissions (Tons) From 7/97 To 9/97

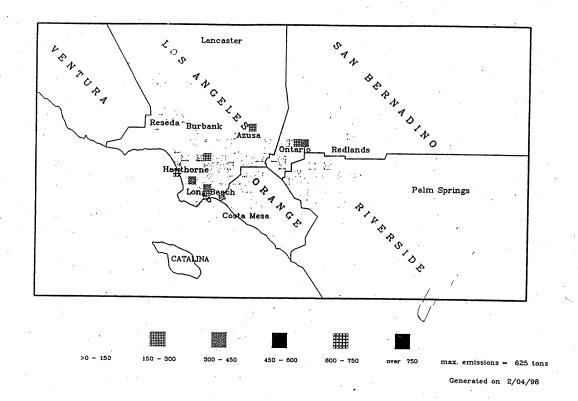


000066

000065

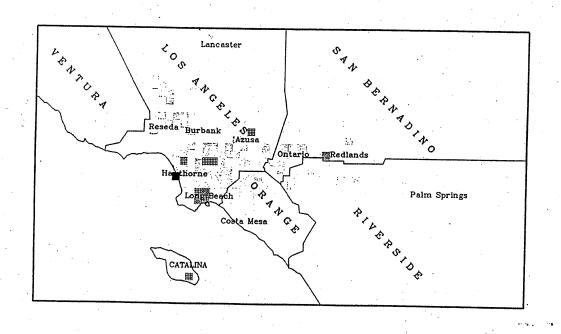
150 150 - 300 300 - 450 450 - 800 800 - 750 over 750 max. emissions = 810

Certified NOx Emissions (Tons) From 4/97 To 6/97



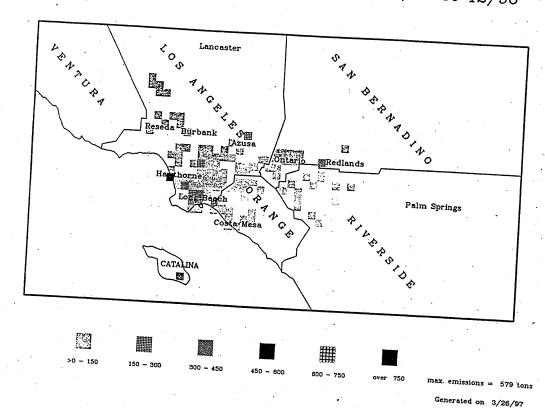
RECLAIM Facilities

Certified NOx Emissions (Tons) From 1/97 To 3/97

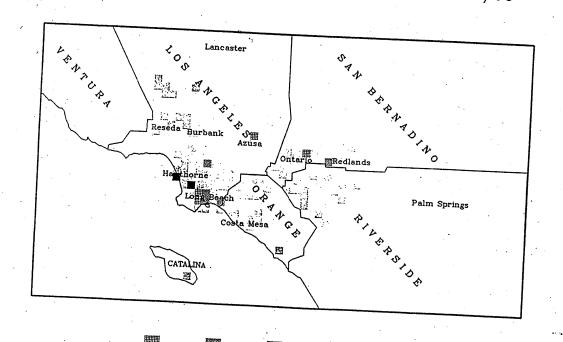


150 - 300

Certified NOx Emissions (Tons) From 10/96 To 12/96



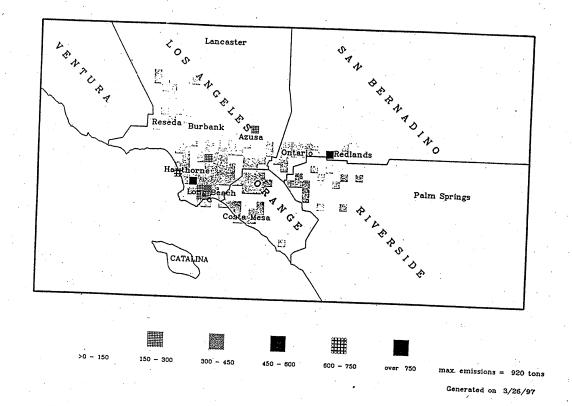
RECLAIM Facilities Certified NOx Emissions (Tons) From 7/96 To 9/96



000070

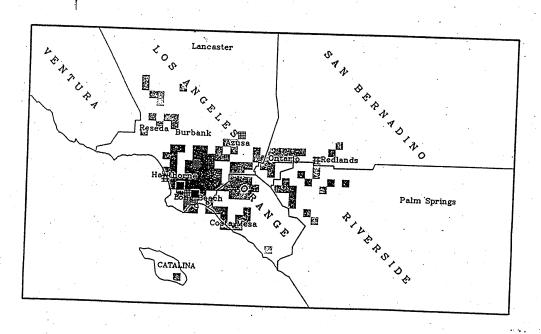
- 150 | 150 - 300 | 300 - 450 | 450 - 800 | 800 - 750 | over 750 | max. emiss

Certified NOx Emissions (Tons) From 4/96 To 6/96



RECLAIM Facilities

Certified NOx Emissions (Tons) From 1/96 To 3/96

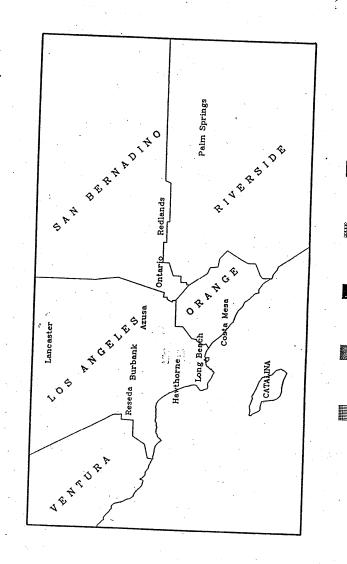


000072

>0 - 150 150 - 300 300 - 450 450 - 600 600 - 750 over 750 max emissions = 1597 tons

Generated on 3/26/97

Certified S0x Emissions (Tons) From 10/97 To 12/97

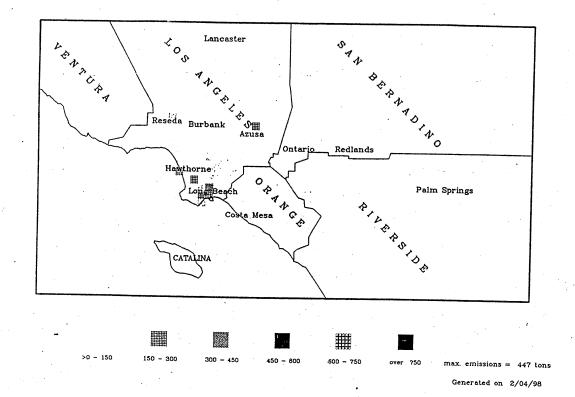


PAGE G - 1

MARCH 1998

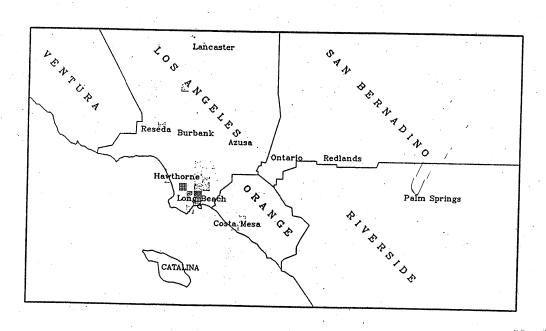
000073

Certified SOx Emissions (Tons) From 7/97 To 9/97



RECLAIM Facilities

Certified S0x Emissions (Tons) From 4/97 To 6/97

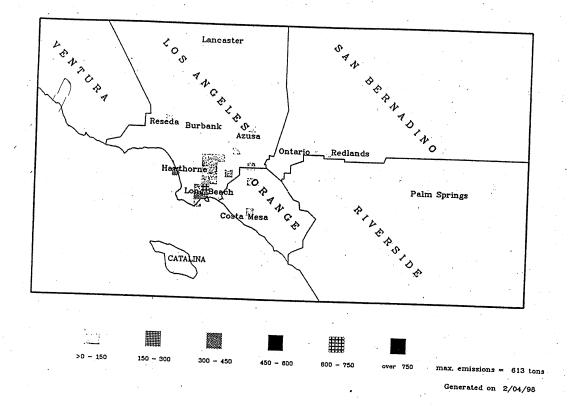


000076

000075

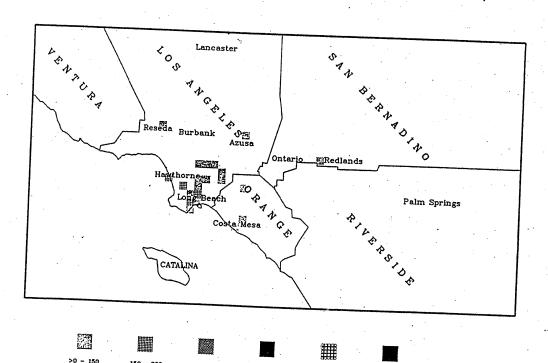
>0 - 150 150 - 300 300 - 450 450 - 800 800 - 750 over 750 max. emissions = 353

Certified SOx Emissions (Tons) From 1/97 To 3/97

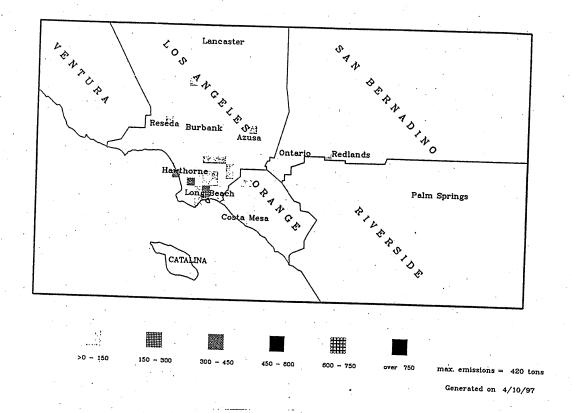


RECLAIM Facilities

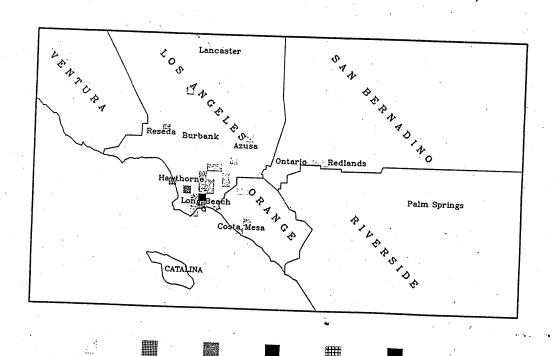
Certified SOx Emissions (Tons) From 10/96 To 12/96



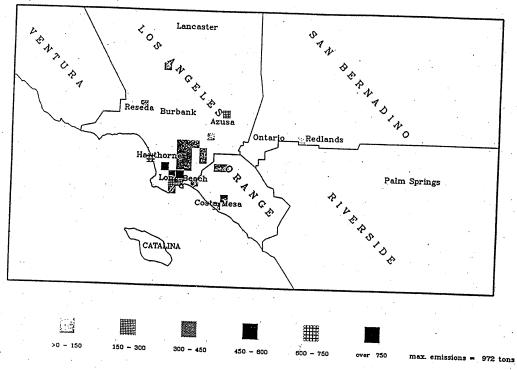
Certified SOx Emissions (Tons) From 7/96 To 9/96



RECLAIM Facilities Certified SOx Emissions (Tons) From 4/96 To 6/96



Certified SOx Emissions (Tons) From 1/96 To 3/96



Generated on 3/28/97