BOARD MEETING DATE: December 4, 2020

AGENDA NO. 30

- PROPOSAL: Determine That Attainment Plan for 2006 24-hour PM2.5 Standard for the South Coast Air Basin Is Exempt from CEQA and Approve Attainment Plan for 2006 24-hour PM2.5 Standard for the South Coast Air Basin
- SYNOPSIS: The South Coast Air Basin (Basin) is a Serious nonattainment area for the 2006 24-hour PM2.5 National Ambient Air Quality Standard (standard) with an attainment deadline of December 31, 2019. Despite significant improvement in PM2.5 levels, the Basin failed to attain this standard by the required date based on 2017-2019 monitoring data. On September 16, 2020, U.S. EPA finalized its determination of the Basin's failure to attain the 2006 24-hour PM2.5 standard by the attainment date. Accordingly, a revision to the SIP is required to be submitted to U.S. EPA by December 31, 2020. The Basin is expected to attain the 2006 PM2.5 standard in 2023 based on the continued implementation of existing regulations and programs.

COMMITTEE: Mobile Source, August 21, 2020, Reviewed

RECOMMENDED ACTIONS:

Adopt the attached Resolution:

- 1. Determining that the Attainment Plan for 2006 24-hour PM2.5 Standard for the South Coast Air Basin is exempt from the requirements of the California Environmental Quality Act; and
- 2. Approving the Attainment Plan for 2006 24-hour PM2.5 Standard for the South Coast Air Basin and directing staff to forward the Attainment Plan to CARB for approval and submission to U.S. EPA for inclusion in the SIP.

Wayne Nastri Executive Officer

PF:SR:ZP:KC:KJ

Background

In 2006, the U.S. EPA strengthened the 24-hour National Ambient Air Quality Standard (standard) for particulate matter less than 2.5 microns (PM2.5) to 35 micrograms per cubic meter (μ g/m3). The South Coast Air Basin (Basin) is classified as a Serious nonattainment area for the 2006 24-hour PM2.5 standard with an attainment deadline of December 31, 2019. Since 2001, PM2.5 concentrations in the Basin have significantly decreased due to the implementation of regulations and programs by South Coast t AQMD and CARB. Despite this progress, based on the 2017-2019 monitoring data, the Basin failed to attain the 2006 PM2.5 standard by the required date. The Basin's failure to attain the standard is due to exceedances at two monitoring stations: Mira Loma and Compton. PM2.5 levels in Mira Loma have decreased steadily over the years and are now very close to the standard. For Compton, a few days of unusually high PM2.5 levels observed in 2017 resulted in exceedance of the standard over the 2017-2019 three-year averaging period. The 2017 high PM episodes at Compton did not occur before 2017 or reoccurred since then and were likely driven by anomalous local human activities.

On September 16, 2020, the U.S. EPA finalized its determination that the South Coast Air Basin failed to attain the 2006 24-hour PM2.5 standard of 35 μ g/m3 by the attainment date. For a Serious PM nonattainment area that fails to attain the standard, the Clean Air Act (CAA) requires that a revision to the State Implementation Plan (SIP) be submitted to the U.S. EPA within 12 months after the applicable attainment date (i.e., December 31, 2020). The revised SIP must demonstrate attainment of the standard as expeditiously as possible but no later than five years from the date of the U.S. EPA's final determination of failure to attain the standard.

Proposal

The Attainment Plan for 2006 24-hour PM2.5 Standard for the South Coast Air Basin (Attainment Plan or Plan) has been developed to demonstrate how the Basin will attain the standard and also to address other federal CAA requirements. The Plan addresses directly-emitted PM2.5 as well as PM2.5 that is formed in the atmosphere from the four PM2.5 precursors, namely nitrogen oxides (NOx), sulfur oxides (SOx), volatile organic compounds (VOC), and ammonia emissions. The following key elements are included in the Plan:

- Updated 2018 base year and 2023 future year emissions inventories based on best available data;
- Demonstrating a five percent annual reduction of NOx emissions based on continued implementation of existing regulations;
- Updated air quality modeling analysis and supplemental weight of evidence analysis for attainment demonstration;
- Evaluation of control strategies and emission reductions needed for attainment including an evaluation of potential feasible measures and the impact of existing and recently adopted rules and regulations by South Coast AQMD and CARB;

- Contingency measures; and
- Other CAA requirements such as a Reasonable Further Progress (RFP) demonstration.

The attainment demonstration in this Plan uses two different approaches to address the exceedances observed in Mira Loma and Compton. For Mira Loma (and other stations excluding Compton), a traditional approach using chemical transport modeling is used based on updated emissions inventory, which shows that the standard will be attained in 2023. Recent monitoring data suggests that Mira Loma may attain the standard by the end of 2020, before the U.S. EPA considers this plan. For Compton, the traditional modeling approach is not appropriate because the emissions inventory used in modeling does not reflect the anomalous localized sources causing the high PM2.5 levels observed in 2017. As a result, applying the traditional approach to Compton would require unrealistic levels of emission reductions on a regional scale, which may not be effective in reducing PM2.5 levels in Compton. Therefore, a supplemental weight of evidence analysis is provided for Compton in the Plan based on ambient air quality trends for PM2.5 and PM2.5 precursors, emissions trends and other statistical analyses to demonstrate attainment of the PM2.5 standard by 2023. Based on recent monitoring data from 2018 to 2020 over a three-year averaging period, Compton is anticipated to attain the standard by the end of 2020.

Based on the analysis provided in this Plan, the Basin is expected to attain the 2006 24-hour PM2.5 standard in 2023 by continued implementation of existing regulations and programs by South Coast AQMD and CARB. This is two years in advance of the 2025 attainment deadline. Over the next few years, these regulations and programs are expected to provide significant reductions in NOx emissions, which is the pollutant largely contributing to PM2.5 levels. Furthermore, recently adopted rules and regulations not reflected in the future baseline emissions (i.e., rules and regulations adopted since 2016 AQMP adoption) will also provide further reductions to ensure that Basin will attain the standard in or before 2023. With the Basin so close to achieving attainment, the emission reductions associated with these measures are expected to provide the needed reductions in advance of the 2025 statutory attainment date.

Public Process

The draft Attainment Plan was discussed at the South Coast AQMD Mobile Source Committee on August 21, 2020 and the AQMP Advisory Group on September 3, 2020. The updated emissions inventory and modeling was also discussed at the Scientific, Technical, and Modeling Peer Review Group on August 20, 2020. The draft Attainment Plan was released on September 18, 2020 and a regional public hearing (covering the four counties in the Basin) was conducted on October 7, 2020 via video conference and by telephone to solicit information, comments, and suggestions from the public, affected businesses and stakeholders. The transcript of the regional public hearing is attached. One comment letter was received as of October 19, 2020. Key comments included clarifications on emissions inventory, air quality data analysis, and attainment demonstration; the SIP approval status of regulations and programs relied on for attainment and RFP demonstration; and the analysis of potential measures in the control strategy. Response to these comments are included in the draft final Attainment Plan, which was released on November 3, 2020. A 30-day public hearing notice was published for the South Coast Air Basin Attainment Plan for 2006 24-hour PM2.5 Standard.

Resource Impacts

The Attainment Plan will have nominal additional impact on South Coast AQMD resources.

California Environmental Quality Act

Pursuant to the California Environmental Quality Act (CEQA) Guidelines Sections 15002(k) and 15061, the proposed project is exempt from CEQA pursuant to CEQA Guidelines Sections 15061(b)(3) and 15308. Further, there is no substantial evidence indicating that any of the exceptions in CEQA Guidelines Section 15300.2 to the categorical exemption apply to the proposed project. A Notice of Exemption has been prepared pursuant to CEQA Guidelines Section 15062 and is included as Attachment D to this Board letter. If the proposed project is approved, the Notice of Exemption will be electronically filed with the State Clearinghouse of the Governor's Office of Planning and Research to be posted on their CEQAnet Web Portal, which may be accessed via the following weblink: https://ceqanet.opr.ca.gov/search/recent. In addition, the Notice of Exemption will be electronically posted on the South Coast AQMD's webpage which can be accessed via the following weblink: http://www.aqmd.gov/nav/about/publicnotices/ceqa-notices/notices-of-exemption/noe---year-2020. The electronic filing and posting of the Notice of Exemption is being implemented in accordance with Governor Newsom's Executive Orders N-54-20 and N-80-20 issued on April 22, 2020 and September 23, 2020, respectively, for the State of Emergency in California as a result of the threat of COVID-19.

AQMP and Legal Mandates

The Attainment Plan for 2006 24-Hour PM2.5 Standard for the South Coast Air Basin is required as part of the SIP revision to address the federal Clean Air Act requirements for a Serious PM nonattainment that fails to attain by the attainment deadline.

Attachments

- A. Resolution
- B. Draft Final Attainment Plan for 2006 24-Hour PM2.5 Standard for the South Coast Air Basin
- C. Transcript for Regional Public Hearing
- D. Notice of Exemption from CEQA
- E. Board Meeting Presentation

ATTACHMENT A

RESOLUTION NO. 20-____

A Resolution of the Governing Board of the South Coast Air Quality Management District (South Coast AQMD) determining that the Attainment Plan for 2006 24-hour PM2.5 Standard for the South Coast Air Basin is exempt from the requirements of the California Environmental Quality Act (CEQA).

A Resolution of the South Coast AQMD Governing Board approving the Attainment Plan for 2006 24-hour PM2.5 Standard for the South Coast Air Basin and directing staff to forward the Attainment Plan to California Air Resources Board (CARB) for approval and submission to United States Environmental Protection Agency (U.S. EPA) for inclusion in the State Implementation Plan (SIP).

WHEREAS, the South Coast AQMD Governing Board finds and determines that the Attainment Plan for 2006 24-hour PM2.5 Standard for the South Coast Air Basin is considered a "project" as defined by CEQA; and

WHEREAS, the South Coast AQMD Governing Board finds and determines after conducting a review of the proposed project in accordance with CEQA Guidelines Section 15002(k) – General Concepts, the three-step process for deciding which document to prepare for a project subject to CEQA, and CEQA Guidelines Section 15061 – Review for Exemption, procedures for determining if a project is exempt from CEQA, that the Attainment Plan for 2006 24-hour PM2.5 Standard for the South Coast Air Basin is exempt from CEQA; and

WHEREAS, the South Coast AQMD Governing Board finds and determines that, because the proposed project relies on the continued implementation of existing regulations and programs by the South Coast AQMD and CARB to reduce emissions without proposing new requirements that would involve physical changes, it can be seen with certainty that there is no possibility that that the Attainment Plan for 2006 24-hour PM2.5 Standard for the South Coast Air Basin may have any significant adverse effects on the environment, and is therefore exempt from CEQA pursuant to CEQA Guidelines Section 15061(b)(3) – Common Sense Exemption; and

WHEREAS, the South Coast AQMD Governing Board finds and determines that the proposed project is also categorically exempt from CEQA pursuant to CEQA Guidelines Section 15308 – Actions by Regulatory Agencies for the Protection of the Environment, because the proposed project is designed to further protect or enhance the environment; and

WHEREAS, the South Coast AQMD Governing Board has determined that there is no substantial evidence indicating that any of the exceptions to the categorical exemption apply to the proposed project pursuant to CEQA Guidelines Section 15300.2 – Exceptions; and

WHEREAS, South Coast AQMD staff has prepared a Notice of Exemption for the Attainment Plan for 2006 24-hour PM2.5 Standard for the South Coast Air Basin that is completed in compliance with CEQA Guidelines Section 15062 – Notice of Exemption; and

WHEREAS, the Attainment Plan for 2006 24-hour PM2.5 Standard for the South Coast Air Basin and other supporting documentation, including but not limited to the Notice of Exemption, were presented to the South Coast AQMD Governing Board and the South Coast AQMD Governing Board has reviewed and considered this information, and has taken and considered staff testimony and public comment prior to approving the project; and

WHEREAS, on October 17, 2006, the U.S. EPA lowered the 24-hour PM2.5 National Ambient Air Quality Standard (NAAQS or Standard) to a level of 35 micrograms per cubic meter (μ g/m³) from the previous 1997 24-hour PM2.5 NAAQS of 65 μ g/m³; and

WHEREAS, effective February 12, 2016, South Coast Air Basin is classified as a Serious nonattainment area with respect to the 2006 24-hour PM2.5 NAAQS with an attainment date of December 31, 2019; and

WHEREAS, based on 2017-2019 monitoring data, two sites within the South Coast Air Basin in Mira Loma and Compton exceeded the 24-hour PM2.5 standard. As a result, the South Coast Air Basin failed to meet the standard by the 2019 attainment deadline; and

WHEREAS, on September 16, 2020, the U.S. EPA finalized the determination that the South Coast Air Basin failed to attain the 2006 24-hour PM2.5 NAAQS ($35 \mu g/m3$) by the December 31, 2019 attainment date; and

WHEREAS, the South Coast AQMD is required to submit a revision of the SIP to the U.S. EPA through CARB within one year of the attainment date to address the federal Clean Air Act requirements for a Serious nonattainment that fails to attain by the attainment deadline; and

WHEREAS, the Attainment Plan for 2006 24-hour PM2.5 Standard for the South Coast Air Basin has been developed to address the new planning requirements of the SIP revision. Key elements include emissions inventory, attainment demonstration, five percent annual reductions of PM2.5 or PM2.5 precursors, additional feasible measures analysis, reasonable further progress (RFP), and contingency measures; and

WHEREAS, the Attainment Plan for 2006 24-hour PM2.5 Standard for the South Coast Air Basin demonstrates a two-fold approach. For Mira Loma and other monitoring stations with the exception of Compton, attainment is demonstrated based on the traditional approach using updated emissions inventory and regional air quality modeling. Attainment in Compton is demonstrated through supplemental weight of evidence and air quality trend analysis based on monitoring data; and

WHEREAS, a draft Attainment Plan for 2006 24-hour PM2.5 Standard for the South Coast Air Basin was released on September 18, 2020 with a comment period from September 18, 2020 to October 19, 2020; and

WHEREAS, a Regional Public Hearing was held on October 7, 2020 to solicit information, comments, and suggestions from the public, affected businesses and stakeholders; and

WHEREAS, the draft final Attainment Plan for 2006 24-hour PM2.5 Standard for the South Coast Air Basin was released on November 3, 2020; and

WHEREAS, the South Coast Air Basin is expected to attain the 2006 24hour PM2.5 Standard in 2023 based on the continued implementation of existing regulations and programs by the South Coast AQMD and CARB; and

WHEREAS, the South Coast AQMD Governing Board has determined that a Socioeconomic Impact Assessment is not required, pursuant to Health and Safety Code Section 40440.8 or 40728.5, because these sections apply only to rules; and

WHEREAS, the public hearing has been properly noticed in accordance with all provisions regarding notice of revisions to the SIP in Code of Federal Regulations (CFR) Title 40, Section 51.102; and

WHEREAS, the South Coast AQMD Governing Board has held a public hearing in accordance with all provisions of law; and

WHEREAS, the South Coast AQMD specifies that the Planning and Rules Manager of the Attainment Plan for 2006 24-hour PM2.5 Standard for the South Coast Air Basin as the custodian of the documents or other materials which constitute the record of proceedings upon which the adoption of the Attainment Plan for 2006 24-hour PM2.5 Standard for the South Coast Air Basin is based, which are located at the South Coast AQMD, 21865 Copley Drive, Diamond Bar, California; and

NOW, THEREFORE BE IT RESOLVED, that the South Coast AQMD Governing Board does hereby determine, pursuant to the authority granted by law, that the Attainment Plan for 2006 24-hour PM2.5 Standard for the South Coast Air Basin is exempt from CEQA pursuant to CEQA Guidelines Section 15061(b)(3) – Common Sense Exemption and CEQA Guidelines Section 15308 – Actions by Regulatory Agencies for the Protection of the Environment. No exceptions to the application of the categorical exemption set forth in CEQA Guidelines Section 15300.2 – Exceptions, including the "unusual circumstances" exception, apply to the proposed project. This information was presented to the South Coast AQMD Governing Board, whose members exercised their independent judgment and reviewed, considered and approved the information therein prior to acting on the Attainment Plan for 2006 24-hour PM2.5 Standard for the South Coast Air Basin; and

BE IT FURTHER RESOLVED, that the South Coast AQMD Governing Board does hereby approve, pursuant to the authority granted by law, the Attainment Plan for 2006 24-hour PM2.5 Standard for the South Coast Air Basin as set forth in the attached, and incorporated herein by this reference; and

BE IT FURTHER RESOLVED, that the Executive Officer is hereby directed to forward a copy of this Resolution and the Attainment Plan for 2006 24-hour PM2.5 Standard for the South Coast Air Basin to CARB for approval and subsequent submittal to the U.S. EPA for inclusion into the SIP.

DATE: _____

CLERK OF THE BOARDS

ATTACHMENT B

SOUTH COAST AIR QUALITY MANAGEMENT DISTRICT

Draft <u>Final</u> South Coast Air Basin Attainment Plan for 2006 24-Hour PM2.5 Standard

SEPTEMBER NOVEMBER 2020

Deputy Executive Officer

Planning, Rule Development, and Area Sources Philip M. Fine, Ph.D.

Assistant Deputy Executive Officer

Planning, Rule Development, and Area Sources Sarah L. Rees, Ph.D.

Planning and Rules Manager

Planning, Rule Development, and Area Sources Zorik Pirveysian

Authors:	Kalam Cheung, Ph.D., Program Supervisor, South Coast AQMD
	Sang-Mi Lee, Ph.D., Progream Program Supervisor, South Coast AQMD
	Scott Epstein, Ph.D., Program Supervisor, South Coast AQMD
	Marc Carreras Sospedra, Ph.D., Air Quality Specialist, South Coast AQMD
	Eric Praske, Ph.D., Air Quality Specialist, South Coast AQMD
	Xiang Li, Ph.D., Air Quality Specialist, South Coast AQMD
	Melissa Maestas, Ph.D., Air Quality Specialist, South Coast AQMD
	Kayla Jordan, Assistant Air Quality Specialist, South Coast AQMD
	Scott King, Ph.D., Air Quality-Pollution Specialist, CARB
Contributors:	Xinqiu Zhang, Ph.D., Senior Staff Specialist, South Coast AQMD
	Rui Zhang, Ph.D., Air Quality Specialist, South Coast AQMD
	Cui Ge, Ph.D., Air Quality Specialist, South Coast AQMD
	Barbara Radlein, Program Supervisor, South Coast AQMD
	Nesamani Kalandiyur, Air Quality Planning Manager, CARB
Reviewed by:	Barbara Baird, Chief Deputy Counsel, South Coast AQMD
-	Sylvia Vanderspek, Air Quality Planning Branch Chief, CARB

SOUTH COAST AIR QUALITY MANAGEMENT DISTRICT GOVERNING BOARD

Chairman:

DR. WILLIAM A. BURKE Speaker of the Assembly Appointee

Vice Chairman:

BEN BENOIT Council Member, Wildomar Cities of Riverside County

MEMBERS:

KATHRYN BARGER Supervisor, Fifth District County of Los Angeles

LISA BARTLETT Supervisor, Fifth District County of Orange

JOE BUSCAINO Council Member, 15th District City of Los Angeles Representative

MICHAEL A. CACCIOTTI Council Member, South Pasadena Cities of Los Angeles County/Eastern Region

VANESSA DELGADO Senate Rules Committee Appointee

GIDEON KRACOV Governor's Appointee

LARRY MCCALLON Mayor, Highland Cities of San Bernardino County

JUDITH MITCHELL Council Member, Rolling Hills Estates Cities of Los Angeles County/Western Region

V. MANUEL PEREZ Supervisor, Fourth District County of Riverside

CARLOS RODRIGUEZ Council Member, Yorba Linda Cities of Orange County

JANICE RUTHERFORD Supervisor, Second District County of San Bernardino

EXECUTIVE OFFICER: WAYNE NASTRI

Table of Contents

EXECUTIVE SUMMARY	ES-1
1. INTRODUCTION	
Background	
History of Air Quality Planning for the 2006 PM2.5 Standard	
PM2.5 Precursors	
Purpose of This Plan	
2. AIR QUALITY TRENDS	
Introduction	
Factors that Influence PM2.5 Concentrations	
Ambient Air Quality Standards	
PM2.5 Air Quality Trends	
Attainment Status (24-hour Standard)	
Attainment Status (Annual Standard)	
Summary	
3. BASE-YEAR AND FUTURE EMISSIONS	
Introduction	
Emission Inventory Methodology	
Base Year (2018) Emission Inventory	
Future Emissions	
Top Ten Source Categories (2018 and 2023)	
Condensable and Filterable Portions of PM2.5 Emissions	
Uncertainties in the Emissions Inventory	
4. CONTROL STRATEGY	
South Coast AQMD Existing Regulations and Programs Providing	ng Emission
Reductions in Future Baseline Emissions	
South Coast AQMD Adopted Rules and Programs Since 2016 AQ	•
Reflected in the Inventory	
CARB Key Mobile Source Regulations and Programs Providing	Emission
Reductions in Future Baseline Emissions	
CARB Recent Regulations Adopted But Not Yet Reflected in the	•
5. FUTURE AIR QUALITY	
Introduction	
PM2.5 Modeling Approach	
PM2.5 Modeling	
PM2.5 Attainment Demonstration (for all sites except Compton).	
Supplemental Analysis for Attainment Demonstration in Compto	
Additional Analysis	
Conclusion	

6. OTHER FEDERAL CLEAN AIR ACT REQUIREMENTS	6-1
Five Percent Annual Reduction	6-1
Control Strategy Analysis	
Reasonable Further Progress	6-16
Quantitative Milestones	6-21
Transportation Conformity	
Fulfillment of New Source Review Requirements	
Contingency Measures	
7. CALIFORNIA ENVIRONMENTAL QUALITY ACT	7-1
8. PUBLIC PROCESS	
9. PUBLIC COMMENTS AND REPONSES TO COMMENTS	

Appendix I– Emissions InventoryAppendix II– South Coast AQMD Existing Rules and RegulationsAppendix III– CARB Existing RegulationsAppendix IV– Future Air Quality: PM2.5 Composition and Unmonitored AreaAnalysis

Appendix V – Compton PM2.5 Attainment Demonstration

EXECUTIVE SUMMARY

The South Coast Air Basin (Basin) is classified as a Serious nonattainment area for the 2006 24hour PM2.5 national ambient air quality standard (standard) with an attainment deadline of December 31, 2019. Since 2001, PM2.5 concentrations in the Basin have significantly decreased due to the implementation of regulations and programs by South Coast Air Quality Management District (South Coast AQMD) and California Air Resources Board (CARB). Despite this progress, based on the 2017-2019 monitoring data, the Basin failed to attain the 2006 standard by the required date. Extreme drought conditions in the 2013-2016 timeframe hampered the efforts for the Basin to meet this standard earlier. Figure ES-1 illustrates the Basin's progress in attaining the 24-hour standard.

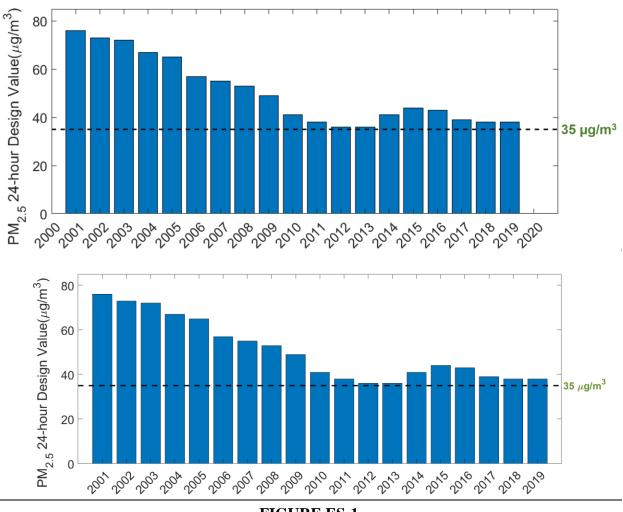


FIGURE ES-1

Progress towards attaining the federal 24-hour PM2.5 standard in South Coast Air Basin

The Basin's recent failure to attain the standard is due to exceedances of the standard at two monitoring stations: Compton and Mira Loma. PM2.5 levels in Mira Loma have decreased steadily over the years and are now very close to the standard. A few days of unusually high PM2.5 levels were observed in Compton in 2017, resulting in that site exceeding the standard over the 2017-2019 three-year averaging period. The high PM episodes at Compton in 2017 have not reoccurred since.₅ <u>These episodes and</u> were likely driven by unknown local human activities which would not have been reflected in the emissions inventory.

On July 10, 2020, the U.S. Environmental Protection Agency (U.S. EPA) issued a proposed rule determining that the Basin has failed to attain the standard by the attainment date. For a Serious PM nonattainment area that fails to attain, the Clean Air Act (CAA) requires that a revision to the State Implementation Plan (SIP) be submitted to U.S. EPA within 12 months after the applicable attainment date. The revised SIP must demonstrate attainment of the standard as expeditiously as possible but no later than 5 years from the date of the U.S. EPA's final determination of failure to attain the standard. In addition to the attainment demonstration, the updated SIP must also address several other federal CAA requirements.

This draft Plan is developed to demonstrate attainment of the 2006 24-hour PM2.5 standard and to address the other federal CAA requirements. The attainment demonstration in this Plan is based on a two-fold hybrid approach which addresses the exceedances observed in Mira Loma and Compton. For Mira Loma (and other stations excluding Compton), a traditional approach using chemical transport modeling is used, which shows that the standard will be attained in 2023, if not earlier. Indeed, recent data suggests that Mira Loma may even attain the standard by the end of 2020, before the U.S. EPA considers this plan. For Compton, the traditional modeling approach is not appropriate because the emissions inventory used in modeling does not reflect the anomalous localized sources causing the high PM2.5 levels observed in 2017. As a result, applying the traditional approach to Compton would require unrealistic levels of emissions reductions in a regional scale, which may not be effective in reducing levels in Compton. Therefore, a supplemental weight of evidence analysis is provided for Compton in the Plan based on ambient air quality trends for PM2.5 and PM2.5 precursors, emissions trends, and other statistical analyses to demonstrate attainment of the PM2.5 standard as early as the end of 2020by 2023. However, based on recent monitoring data (2018-2020 3-year averaging period), Monitoring data since 2018 further indicates that Compton will very likely attain the standard over the 2018-2020 time period by the end of 2020, which would also be before U.S. EPA considers this Plan.

Based on the analysis provided in this Plan, given that Compton will likely attain by the end of the year and that Mira Loma is on the edge of attainment, the Basin is expected to attain the 2006 24-hour PM2.5 standard in 2023 based on the continued implementation of existing and recently adopted regulations and programs by South Coast AQMD and CARB. These existing regulations

provide significant amount of reductions in nitrogen oxides (NOx) emissions, which is the pollutant largely contributing to PM2.5 levels. With the Basin so close to attainment, the emissions reductions associated with these measures are expected to provide the needed reductions well in advance of the 2025 statutory attainment date.

1. **INTRODUCTION**

Background

The Federal Clean Air Act (CAA) requires the U.S. EPA to develop and enforce standards to protect the public from airborne contaminants known to be hazardous to human health. Accordingly, the U.S. EPA sets National Ambient Air Quality Standards (NAAQS or federal standards) for criteria pollutants such as particulate matter less than 2.5 microns (PM2.5) and designates areas as being in attainment or in nonattainment of the NAAOS. The U.S. EPA first promulgated the NAAQS for PM2.5 in July 1997. The 24-hour PM2.5 standard was set at a level of 65 micrograms per cubic meter ($\mu g/m3$) based on the three-year average of the 98th percentile of 24-hour concentrations. The annual PM2.5 standard was set at a level of 15 µg/m3, based on the three-year average of annual mean PM2.5 concentrations. In 2006, the U.S. EPA strengthened the 24-hour standard to 35 µg/m3. The annual standard stayed at 15 µg/m3 until December 14, 2012, when it was reduced to 12 µg/m3. Table 1-1 summarizes the attainment status of South Coast Air Basin (Basin) for all federal PM2.5 standards.

Standard Level Attainment **South Coast** Deadline **Attainment Status** Attained in 2013 1997 Annual PM2.5 $15 \,\mu g/m^3$ 2015 $65 \,\mu g/m^3$ 1997 24-hour PM2.5 Attained in 2013 2015 $35 \,\mu g/m^3$ 2006 24-hour PM2.5 2019 Serious Nonattainment $12 \,\mu g/m^3$ 2012 Annual PM2.5 2025 Serious Nonattainment

TABLE 1-1 South Coast Air Basin Attainment Status for PM2.5 National Ambient Air Quality Standards

Following the U.S. EPA's adoption of the PM2.5 standards in 1997, South Coast Air Quality Management District (South Coast AQMD) began routine monitoring of PM2.5 concentrations within the Basin. In 2005, a maximum 24-hour average concentration of 132.7 µg/m3 (recorded in East San Gabriel Valley area) and a maximum annual average PM2.5 concentration of 21.0 µg/m3 (recorded in Metropolitan Riverside County area) were 203 and 139 percent of the 1997 24-hour and annual average standards, respectively.¹ However, PM2.5 concentrations in the Basin have experienced a steady and significant decline over the last two decades, where levels have decreased by 51% since 2001 (see Chapter 2- Air Quality Trends for details). South Coast AQMD and CARB's aggressive regulatory programs resulted in attainment of the original 1997 PM2.5 standards in 2013, two years ahead of the attainment deadline. The remarkable historical

¹ 2007 AQMP (Page 2-5). <u>http://www.aqmd.gov/docs/default-source/clean-air-plans/air-quality-management-plans/2007-air-</u> quality-management-plan/2007-aqmp-final-document.pdf?sfvrsn=2.

improvement in PM2.5 air quality is the direct result of Southern California's comprehensive, multiyear strategy of reducing air pollution from various sources.

For the 2006 24-hour PM2.5 standard, the Basin was initially classified as a Moderate nonattainment area with an attainment date of December 31, 2014, and later extended to 2015, pursuant to CAA Subpart 4. The Basin failed to aAttainment of the 2006 24 hour PM2.5 NAAQS (35 μ g/m3) was not achieved by the end of 2015standard by this deadline. The region was reclassified as a Serious nonattainment area, giving the Basin until 2019 to attain the 2006 24-hour PM2.5 NAAQS.

History of Air Quality Planning for the 2006 PM2.5 Standard

The CAA requires nonattainment areas to develop and implement an emission reduction strategy that will bring the area into attainment of NAAQS in a timely manner. The state is required to submit a State Implementation Plan (SIP) to demonstrate how and when the NAAQS will be achieved and maintained. The federal SIP requirements for the Basin nonattainment area are addressed through the Air Quality Management Plans (AQMP), which are regional blueprints for achieving air quality standards, developed to meet both federal and state CAA planning requirements. Each AQMP is prepared by the South Coast AQMD in collaboration with the California Air Resources Board (CARB) and the South California Association of Governments (SCAG) through an extensive public process.

2012 AQMP and the 2012 State SIP Strategy: Moderate Area Plan

The purpose of the 2012 AQMP was to set forth a comprehensive program that would lead the Basin into compliance with the 2006 24-hour PM2.5 air quality standard by 2014, and to satisfy the planning requirements of the CAA for a Moderate nonattainment area. The Basin-wide 24-hour PM2.5 attainment strategy was primarily focused on directly emitted PM2.5 and NOx reductions which could be feasibly achieved by the attainment date of 2014. The 2012 AQMP² included a number of stationary source control measures covering coatings and solvents, combustion sources, petroleum operations, fugitive VOC sources, multiple component sources, incentive programs, and educational programs as well as on-road mobile source control measures focusing on light-, medium-, and heavy-duty vehicles, and off-road vehicles and equipment. Directly emitted PM2.5 emissions were targeted to be substantially reduced by several control measures including episodic curtailment of residential wood burning and open burning and emission reductions from under-fired charbroilers, as well as secondary PM2.5 reductions through ammonia emission reductions from livestock waste. The 2012 PM2.5 Plan was fully approved by the U.S. EPA in 2018.³

² 2012 AQMP. <u>https://www.aqmd.gov/docs/default-source/clean-air-plans/air-quality-management-plans/2012-air-quality-management-plan/final-carb-epa-sip-dec2012/2012-aqmp-carb-epa-sip-submittal-main-document.pdf.</u>

³ 81 FR 22025 (May 16, 2016) and 83 FR 5923 (March 14, 2018).

2015 Supplement: Subpart 4 Requirements

In January 2013, the U.S. Court of Appeals, D.C. Circuit ruled that the U.S. EPA erred in implementing the 1997 PM2.5 NAAQS pursuant solely to the general implementation provisions of Subpart 1 of the CAA, without considering the particulate matter specific provisions of Subpart 4. Although Subpart 4 relates to PM10, the Court reasoned that the plain meaning of the CAA requires implementation of the 1997 PM2.5 standards under Subpart 4 because PM2.5 falls within the statutory definition of PM10 and are thus subject to the same statutory requirements as PM10. Subpart 4 is more specific about what states must do to bring areas into attainment through the establishment of a two-tier classification system for nonattainment areas (Moderate or Serious). Subpart 4 also has specific provisions regarding regulation of precursors of PM emissions that are not present in Subpart 1. On June 2, 2014, the U.S. EPA classified the Basin as Moderate nonattainment under Subpart 4. Subpart 4 provides for an attainment year of 2015 for Moderate areas, one year later than the attainment year in the 2012 AQMP. Thus, the Basin was provided the new attainment date of December 31, 2015 to meet the 2006 PM2.5 standard for Moderate nonattainment areas.

Based on the ambient monitoring data from 2012-2014, attainment of the 2006 24-hour PM2.5 NAAQS ($35 \mu g/m3$) was not achieved by the end of 2014 as anticipated in the 2012 AQMP. The higher PM2.5 levels observed in 2013 and 2014 affected by extreme drought conditions in Southern California had reversed the long-term trend of improving PM2.5 concentrations resulting in nonattainment. To address the Subpart 4 requirements, the 2015 Supplement included a demonstration of attainment of the 24-hour PM2.5 NAAQS by 2015; a discussion of the effects of the drought on the 2014 attainment date; provided new transportation conformity budgets for 2015; updated RACM/RACT analysis; updated list of control strategy commitments; and a demonstration of compliance that applies to major stationary source PM2.5 precursors.⁴ The 2015 Supplement was submitted to the U.S. EPA on March 4, 2015 and was fully approved by the U.S. EPA in 2018.⁵

2016 AQMP and 2016 State SIP Strategy: Serious Area Plan

In July 2015, South Coast AQMD submitted a formal request to the U.S. EPA to reclassify the Basin as a Serious nonattainment area for the 24-hour PM2.5 NAAQS based on the monitoring data, which indicated that attainment was not practicable by December 31, 2015. In January 2016, the U.S. EPA approved the Basin's re-designation as Serious nonattainment and the commitment to plan for attainment of the 24-hour PM2.5 NAAQS as expeditiously as practicable, but no later than December 31, 2019. Portions of the 2016 AQMP were developed to satisfy the SIP submittal

⁴ 2015 Supplement <u>https://www.aqmd.gov/docs/default-source/clean-air-plans/air-quality-management-plans/2012-air-quality-</u> management-plan/2015-supplement-pmsip.pdf?sfvrsn=2. ⁵ 81 FR 22025 (May 16, 2016) and 83 FR 5923 (March 14, 2018).

requirements of the federal CAA as a Serious nonattainment area of the 2006 24-hour standard.⁶ The 2016 AQMP included new and innovative ways to accomplish these goals through incentive programs, efficiency improvements, recognizing co-benefits from other programs, as well as traditional regulatory measures. It described how reductions in NOx, SOx, VOC, and ammonia emissions will contribute to attaining the PM2.5 standard in the South Coast area and contained the evaluation of available control measures for all four of these PM2.5 precursor pollutants as well as direct PM2.5, consistent with the regulatory presumptions under Subpart 4. Based on the 2016 AQMP's updated emission inventory and modeling, attainment of the 2006 standard was expected to be achieved by 2019 using baseline emissions, which incorporated the control impacts of already adopted rules and regulations. The Serious Area Plan, as included in the 2016 AQMP and 2016 California SIP, was approved by the U.S. EPA in 2019.⁷

Monitoring data from 2017 to 2019 indicated that the Basin did not attain the 2006 24-hour PM2.5 standard by December 31, 2019. Two air monitoring stations, Mira Loma and Compton, exceeded the PM2.5 NAAQS. While Mira Loma has been the <u>highest design value</u> site since 2008, Compton became the highest site in 2017 due to three anomalous high readings recorded in January and December 2017. On July 10, 2020, the U. S. EPA issued a proposed rule determining that the Basin has failed to attain the standard by the attainment deadline.⁷ For a Serious PM nonattainment area that fails to attain, Section 189(d) of the CAA requires that within 12 months after the applicable attainment date, a revision to the California SIP must be submitted, that, among other elements, provides for expeditious attainment within the time limits prescribed by regulation and provides for a five percent annual reduction in the emissions of direct PM2.5 or a PM2.5 precursor pollutants.

PM2.5 Precursors

PM2.5 is either directly emitted into the atmosphere (primary particles) or formed through atmospheric chemical reactions from precursor gases (secondary particles). Primary PM2.5 includes road dust, diesel soot, combustion products, and other sources of fine particles. Secondary PM2.5 products, such as sulfates, nitrates, and complex organic carbon compounds, are formed from reactions with oxides of sulfur, oxides of nitrogen, VOCs, and ammonia. The majority of PM2.5 in the South Coast Air Basin is secondary in nature.

Subpart 4 of the CAA specifies that the attainment plan requirements apply to emissions of all four precursor pollutants and direct PM2.5 from all types of stationary, area, and mobile sources, except as otherwise provided in the Act (*e.g.*, in CAA Section 189(e)). Under CAA Section 189(e), control requirements that apply to PM2.5 are also applicable to the precursors of PM, namely NOx, SOx, VOC and ammonia. In August 2016, U.S. EPA issued the Final Rule of "*Fine Particle Matter*

⁶ 2016 AQMP. <u>http://www.aqmd.gov/docs/default-source/clean-air-plans/air-quality-management-plans/2016-air-quality-management-plan/final-2016-aqmp/final2016aqmp.pdf?sfvrsn=15.</u>

⁷ 84 FR 3305 (March 14, 2019).

National Ambient Air Quality Standards: State Implementation Plan Requirements" (81 FR 58010) that provides a planning requirement framework for the 2012 and future PM2.5 NAAQS pursuant to Subpart 4. States must evaluate and adopt control measures for direct PM2.5 and all four PM2.5 precursors from stationary, mobile and area sources, unless states can demonstrate that the contribution of a precursor is insignificant.

Purpose of This Plan

This plan (Plan or Section 189(d) Plan) is developed to address the attainment planning requirements for the Basin due to its failure to attain the 2006 PM2.5 standard by the attainment deadline. The attainment plan addresses directly-emitted PM2.5 as well as the four PM2.5 precursors, namely NOx, SOx, VOC, and ammonia emissions. Chapter 2 of this document presents the PM2.5 air quality trends. Chapter 3 describes the base-year emissions inventory and future projections of emissions. Chapter 4 describes the overall control strategy based on the continued implementation of regional and statewide control measures for attaining the 2006 24-hour PM2.5 standard in the Basin. Chapter 5 presents the attainment demonstration and future air quality projections. Other federal CAA requirements are discussed in Chapter 6.

2. AIR QUALITY TRENDS

Introduction

<u>TIn this chapter summarizes</u>, ambient fine particulate matter (PM2.5) in the South Coast Air Basin (Basin) as monitored by South Coast AQMD is summarized for the year 2019, along with prior year trends, in the South Coast Air Basin (Basin). The factors influencing PM2.5 concentrations are also discussed. The Basin's recent air quality is compared to the NAAQS and to the California Ambient Air Quality Standards (CAAQS or State standards). Data presented indicate the current attainment or nonattainment status for the various NAAQS and CAAQS PM2.5 standards, showing the progress made to date and assisting the South Coast AQMD in planning for future attainment.

The South Coast AQMD began regular monitoring of PM2.5 in 1999 following the U.S. EPA's adoption of the national PM2.5 standards in 1997. In 2019, ambient PM2.5 concentrations were monitored at 24 locations throughout the South Coast Air Basin, including two near-road sites. Filter-based Federal Reference Method (FRM) PM2.5 sampling was employed at 17 of these stations.- Eightand 8 of the FRM measurement stations sampled on a daily basis, daily-beyond the federally required 1-in-3-day sampling schedule, including the two near-road sites. Fifteen stations, including one near-road site, employed continuous PM2.5 monitors and 8 of these were collocated with FRM measurements. Except for the continuous federal equivalent method (FEM) PM2.5 monitors in Anaheim, Rubidoux, Long Beach (South) and Ontario Route 60, only FRM filter-based monitors meet the U.S. EPA criteria to be used for NAAQS comparison.⁸. These four monitors recently passed a comparability assessment and therefore, daily averages can be used to supplement FRM measurements on days with missing data. South Coast AQMD has been granted annual waivers by U.S. EPA precluding the use of all other FEM monitors for NAAQS attainment consideration since they do not meet comparability criteria. The continuous data is used for forecasting, real-time air quality alerts, and for evaluating hour-by-hour variations. Figure 2-1 provides the location of all regulatory PM2.5 monitors within the Basin.

⁸ The continuous PM2.5 monitors deployed by South Coast AQMD are FEM-designated Beta Attenuation Monitor (BAM) instruments. The U.S. EPA waiver from NAAQS compliance for the continuous samplers is re-evaluated annually as part of the South Coast AQMD Annual Air Quality Monitoring Network Plan [http://www.aqmd.gov/home/library/clean-air-plans/monitoring-network-plan].

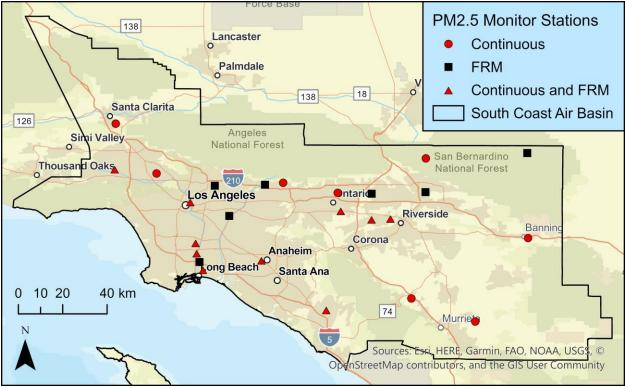


FIGURE 2-1

Location of All Regulatory Monitors in the South Coast Air Basin. All FRM monitors and the continuous monitors in Anaheim, Rubidoux, Long Beach (South) and Ontario Route 60 meet the U.S. EPA criteria to be used for NAAQS comparison.

Inhalation of fine particulate matter has been associated with a wide variety of health effects such as exacerbation of symptoms in patients with respiratory or cardiovascular disease, decline in pulmonary function in children, increased risk of premature death, increased risk of lung cancer, and potentially may be linked to adverse reproductive and cognitive effects. The impacts of these health effects may be seen in increased asthma-related hospital admissions, increased school absences and lost work days. Elevated PM2.5 concentrations also impair visibility. This list of health and welfare effects is not comprehensive; detailed health effects information can be found in Appendix I: Health Effects in the 2016 AQMP or in the U.S. EPA NAAQS documentation at https://www.epa.gov/naaqs.

Factors that Influence PM2.5 Concentrations

The South Coast Air Basin's air pollution problems are a consequence of the combination of direct emissions from the nation's second largest urban area, atmospheric chemical reactions from those precursor pollutants, meteorological conditions adverse to the dispersion of those emissions, and mountainous terrain surrounding the Basin that traps pollutants as they are pushed inland with the sea breeze. PM2.5 is a suspension of solid or liquid particles that are less than 2.5 micron in diameter. These particles can be directly emitted by combustion sources or can be formed in the

atmosphere. (Figure 2-2). Gas-phase volatile organic compound (VOCs), oxides of nitrogen (NOx), oxides of sulfur (SOx) and ammonia (NH₃) react with each other and other atmospheric oxidants to form species with lower volatility that condense into the particle-phase. The precursors are from mobile, point and area sources, with the largest portion resulting from fuel combustion. Both directly emitted PM2.5 and PM2.5 that is formed in the atmosphere contribute to measured PM2.5 concentrations, but in the South Coast Air Basin, secondary PM2.5 formation is responsible for roughly two thirds of the total PM2.5 mass (Figure 2-3).⁹

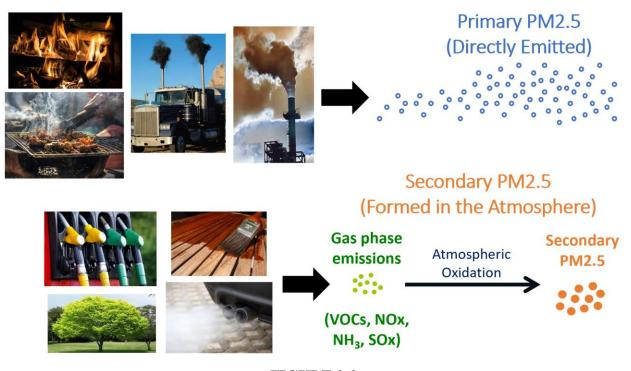


FIGURE 2-2 PM2.5 Formation Mechanisms

⁹ Fractions of primary and secondary PM were estimated using the PM2.5 speciation data measured at the Los Angeles-North Main street from June 2012 to July 2018. The total mass of the elemental carbon and metals was assigned as primary PM2.5. The total mass of inorganic ions was assigned as secondary PM2.5. For organic aerosols, we referred to Figure V-6-20 in the Appendix V of the South Coast AQMD's 2016 Air Quality Management Plan (AQMP) and assigned 30% of the organic aerosol as primary PM2.5 and 70% to the secondary PM2.5 fraction. Appendix V of the South Coast AQMD's 2016 Air Quality Management Plan (AQMP) is available at <a href="https://www.aqmd.gov/docs/default-source/clean-air-plans/air-quality-management-plans/2016-air-quality-plans/2016-air-quality-plans/2016-air-quality-plans/2016-air-quality-plans/2016-air-quality-plans/2016-air-

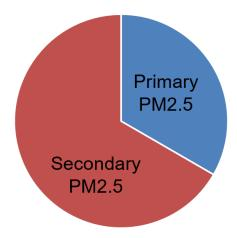


FIGURE 2-3

Approximate Contribution of Primary and Secondary PM2.5. Formation Processes in the South Coast Air Basin. The contribution was calculated based on annual averaged PM2.5 speciation measurements conducted at the Los Angeles-North Main street station from June 2012 to July 2018.⁹

Most sources of PM2.5 and PM2.5 precursors have regular patterns of emissions that may vary by day of the week or possibly by season. However, episodes of elevated PM2.5 can be caused by adverse meteorological conditions and emission sources that occur infrequently such as wildfires, fireworks, or residential wood combustion. Wildfires are an important source of PM2.5 and PM2.5 precursors and can lead to significant PM2.5 episodes, especially during the summer and fall months when wildfire activity is more likely. Fireworks, either from commercial displays or personal use, are a significant source of PM2.5 on July 4th and 5th each year; concentrations recorded on these days are typically the highest measured in the entire year. To a lesser extent, fireworks also influence PM2.5 concentrations on January 1st in some areas of the South Coast Air Basin. Residential wood combustion is also an important source of PM2.5 and PM2.5 precursors, predominantly during the months of November through February. Residents are more likely to burn wood on cool nights, on the weekends, and during holiday periods. Wood burning patterns also vary throughout the Basin.

While long term trends in PM2.5 concentrations are largely driven by changes in emissions, the observed daily variations in pollutant concentrations are primarily the result of meteorological changes and to some extent, residential wood combustion, except on days with elevated atypical emissions such as fireworks and wildfires. Elevated PM2.5 concentrations can occur in the Basin throughout the year but occur most frequently in fall and winter. This is mainly due to the unfavorable meteorological conditions that are more common in those months. Figure 2-5 summarizes the meteorological factors that influence PM2.5 concentrations.



FIGURE 2-5 Important Factors That Influence PM2.5 Concentrations

The average wind speed for Los Angeles is the lowest of the nation's 10 largest urban areas. In addition, the summertime daily maximum mixing heights¹⁰ in Southern California are the lowest, on average, due to strong temperature inversions in the lower atmosphere that effectively trap pollutants near the surface. Southern California also has abundant sunshine, which drives the photochemical reactions that form a significant portion of fine particulate mass (PM2.5). Periods of fog or high humidity can also lead to elevated PM2.5 concentrations as chemistry in fog droplets can increase fine particle mass.

Storms, which predominantly occur during the winter months, are effective in reducing ambient PM2.5 concentrations. Enhanced ventilation and destruction of temperature inversions facilitate atmospheric mixing. Rainfall is extremely effective form of deposition, which can significantly reduce PM2.5 concentrations in the atmosphere. The frequency of these storms during the winter months can strongly influence the 98th percentile daily average concentration, which is a key parameter to determine attainment of the 24-hour PM2.5 standard.

¹⁰ The maximum mixing height is an index of how well pollutants can be dispersed vertically in the atmosphere.

Ambient Air Quality Standards

Federal and State Standards

Ambient air quality standards have been set by both the federal government and the State of California for fine particulate matter. In this chapter, statistics capturing the number of days exceeding federal standards are presented along with concentration trends and design values. Exceedance metrics are instructive regarding trends and control strategy effectiveness. However, it should be noted that an exceedance of the concentration level of a federal standard does not necessarily mean that the NAAQS was violated or that it would cause nonattainment. The form of the standard must also be considered. For example, for 24-hour PM2.5, the form of the standard is the annual 98th percentile measurement of all the 24-hour PM2.5 daily samples at each station.

For PM2.5 NAAQS attainment/nonattainment decisions, the most recent three years of data are considered along with the form of the standard, to calculate a *design value* for each station.¹¹ The overall design value for an air basin is the highest design value of all the stations in that basin. The California State air quality standards are values that are not to be exceeded, typically evaluated over a 3-year period, and the data is evaluated in terms of a *State designation value*, which allows for some statistical data outliers and exceptional events. Attainment deadlines for the State standards are 'as soon as practicable.'

TABLE 2-1

National Ambient Air Quality Standards (NAAQS) and Design Value Requirements for Fine

Averaging Time**	NAAQS Level	Design Value Form of NAAQS*
24-Hour (2006)	35 μg/m ³	3-year average of the annual 98 th percentile of daily 24-
24-Hour (1997) [revised 2006]***	$65 \mu g/m^3$	hour concentration
Annual (2012)	12.0 µg/m ³	Annual average concentration, averaged over 3 years
Annual (1997) [revised 2012]***	$15.0 \ \mu g/m^3$	(annual averages based on average of 4 quarters)

Particulate Matter

Bold text denotes the current and most stringent NAAQS

* The NAAQS is attained when the design value (form of concentration listed) is equal to or less than the level of the NAAQS

** Year of U.S. EPA NAAQS update review shown in parenthesis and revoked or revised status in brackets; for revoked or revised NAAQS, areas may have continuing obligations until that standard is attained.

***On July 25, 2016 U.S. EPA finalized a determination that the Basin attained the 1997 annual (15.0 μg/m³) and 24-hour PM2.5 (65 μg/m³) NAAQS, effective August 24, 2016.

¹¹ Note that for modeling attainment demonstrations, the U.S. EPA modeling guidance recommends a 5-year weighted average for the design value instead of a 3-year average.

TABLE 2-2

California Ambient Air Quality Standards (CAAQS) and Designation Value Requirements for Fine Particulate Matter

Averaging Time**	CAAQS Level	Designation Value Form of CAAQS*
Annual (2012)	12.0 μg/m ³	Annual average of the daily 24-hour concentrations. Maximum value in a three year period.

* The CAAQS is attained when the design value (form of concentration listed) is equal to or less than the level of the CAAQS

Under the Exceptional Events Rule,¹² U.S. EPA allows certain air quality data to not be considered for NAAQS attainment status when that data is influenced by exceptional events that meet strict evidential requirements, such as high winds, wildfires, volcanoes, or some cultural events (such as Independence Day or New Year's fireworks). An exceptional event meets the following criteria:

- The event affected air quality in such a way that there exists a clear causal relationship between the specific event and the monitored exceedance or violation
- The event was not reasonably controllable or preventable
- The event was caused by human activity that is unlikely to recur at a particular location or was a natural event

For a few PM measurements in the Basin between 2016 and 2019, the District applied the U.S. EPA Exceptional Events Rule to flag some PM2.5 data due to wildfires and fireworks on Independence Day. All of the exceptional event flags through 2019 have been submitted with the affected data to U.S. EPA's Air Quality System (AQS) database. The preparation of the District's documentation for those events that affect regulatory decisions is under way and U.S. EPA's concurrence will be requested if these events have regulatory significance. The process to achieve an attainment designation for PM2.5 in the South Coast Air Basin will likely depend upon U.S EPA's concurrence with the exceptional event flags and the appropriate demonstrations showing that exceedances were caused by wildfire smoke and/or Independence Day fireworks.

PM2.5 Air Quality Trends

24-hour Standard

Over the past two decades, the number of 24-hour PM2.5 exceedance days have continuously decreased. The number of days when the Basin-maximum 24-hour PM2.5 exceeded the 24-hour NAAQS in each month from 2000 to 2019 are shown in Figure 2-6. Compared with data collected in 2000, the number of days exceeding the standard in 2019 decreased by 89%, from 109 days to 12 days. In the 2000s, exceedance days were recorded in every month. However, in recent years,

¹² The Final 2016 U.S. EPA Exceptional Events Rule is available at <u>https://www.epa.gov/air-quality-analysis/final-2016-exceptional-events-rule-supporting-guidance-documents-updated-faqs.</u>

the 24-hour standard is typically only exceeded in the winter months, from November to February. Even in the winter months, there are considerably fewer number of exceedance days than in past decades.

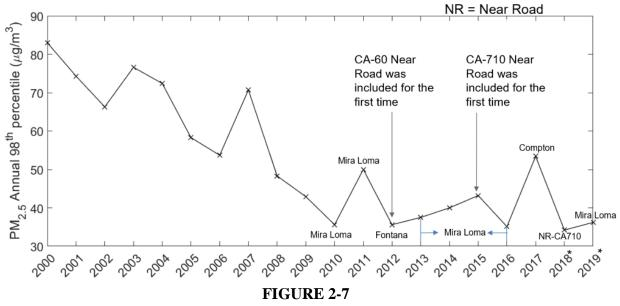
	Jan	Feb	Mar	Apr	May	Jun	Jul	Aug	Sep	Oct	Nov	Dec	Total
2000	16	5	8	10	13	4	6	2	9	12	9	15	109
2001	12	1	15	8	21	7	7	7	12	19	18	11	138
2002	12	9	2	8	6	6	7	10	7	22	11	13	113
2003	13	2	7	0	12	12	4	0	14	18	4	8	94
2004	14	3	14	4	0	11	2	1	4	10	6	4	73
2005	4	0	5	1	2	2	3	1	3	8	8	13	50
2006	4	9	0	2	11	2	2	0	0	5	8	3	46
2007	1	4	5	5	6	1	2	0	0	5	16	2	47
2008	4	1	2	0	1	0	2	0	2	2	8	4	26
2009	4	2	3	0	4	0	1	4	1	0	6	5	30
2010	1	4	0	1	0	0	1	0	0	2	1	2	12
2011	0	1	0	0	0	0	1	0	0	5	3	5	15
2012	2	0	0	0	0	0	1	0	0	1	7	6	17
2013	1	3	1	0	0	0	0	0	0	4	2	1	12
2014	8	0	0	0	1	0	0	0	0	0	0	2	11
2015	13	10	3	3	0	0	1	0	0	0	0	0	30
2016	3	1	1	0	0	0	1	0	0	1	0	3	10
2017	1	0	1	0	1	0	2	0	0	1	5	8	19
2018	6	0	0	0	0	0	2	0	0	2	5	4	19
2019	2	0	0	0	0	0	2	0	0	0	7	1	12
2020	4	1	0	0	0	0							

FIGURE 2-6

Number of Days When the Basin-Maximum 24-Hour PM2.5 Concentrations Exceeded the 24-Hour PM2.5 Standard (35.4 μ g/m³) in Each Month from January 2000 to June 2020 in the South Coast Air Basin.

The trend of the Basin-maximum 98th percentile 24-hour PM2.5 measured in the South Coast Air Basin is presented in Figure 2-7. This parameter is an important metric for tracking progress towards clean air goals as the three-year average of the 98th percentile concentration at each station represents the design value. As shown in the figure, the basin maximum 98th percentile 24-hour PM2.5 values have declined significantly over the past two decades. The value recorded in 2019 has decreased by 58% compared with the value recorded in 2000, from 85.6 μ g/m³ to 36.2 μ g/m³. With the exception of 2012, Mira Loma has had the highest 98th percentile value in all years before 2017. Compton had the highest 98th percentile value in 2017 due to three anomalous measurements

(See Chapter 5 and Appendix V). The highest 98th percentile in the Basin in 2018 and 2019 was recorded at the CA710 near road monitor and Mira Loma, respectively.

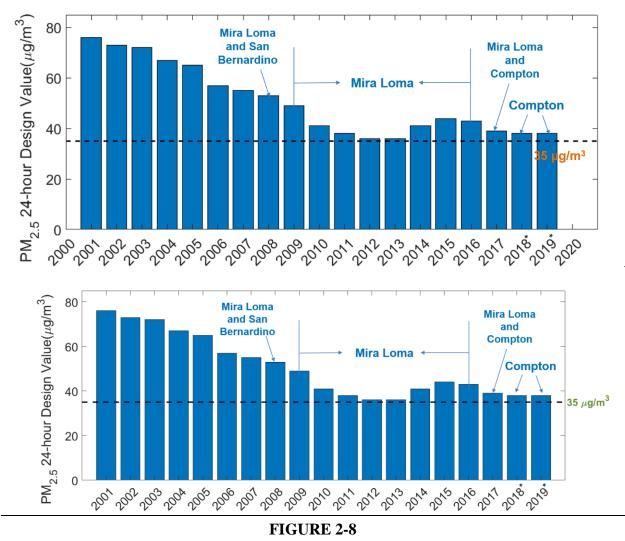


Basin-Maximum 98th Percentile 24-Hour PM2.5 Concentrations Measured in the South Coast Air Basin from 2000-2019

* Data likely to be approved as exceptional events by U.S. EPA removed from analysis.

The trend of the 24-hour basin-maximum PM2.5 design value measured in the South Coast Air Basin is shown in Figure 2-8. The 24-hour PM2.5 design value has continuously declined and is approaching the 24-hour PM2.5 federal standard ($35 \mu g/m^3$). Compared with the design value in 2001, the 24-hour PM2.5 design value has declined by 50%, from 76 $\mu g/m^3$ in 2001 to 38 $\mu g/m^3$ in 2019. From 2008 to 2016, the highest design value was recorded in Mira Loma. However, in the last two years, Compton has replaced Mira Loma as the station with highest 24-hour PM2.5 design value due to three anomalous values recorded in 2017 (See Chapter 5 and Appendix V). The slight increasing trend in the 2014 and 2015 3-year design values is due in large part to extreme drought conditions experienced in Southern California and the associated lack of periodic storm events in the winter months that facilitate dispersion and washout of pollutants.¹³

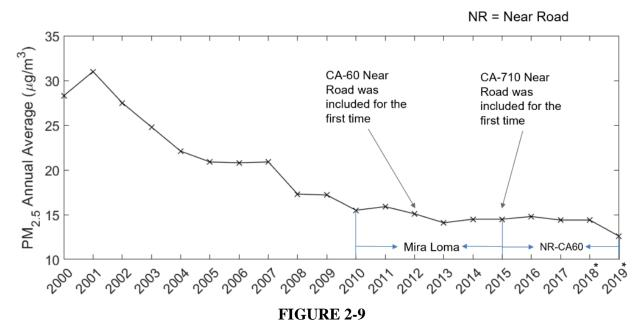
¹³ South Coast AQMD, Final Supplement to the 24-Hour PM2.5 State Implementation Plan for the South Coast Air Basin. Attachment B, Effects of the Drought. <u>http://www.aqmd.gov/docs/default-source/clean-air-plans/air-quality-management-plan/2015-supplement-pmsip.pdf?sfvrsn=2</u>. Last accessed Sept 9th, 2020.



24-Hour PM2.5 Design Value in the South Coast Air Basin from 2000-2019 * Data likely to be approved as exceptional events by U.S. EPA removed from analysis.

Annual Standard

<u>Figure 2-9 presents t</u>The trend of the annual average PM2.5 concentration measured in the South Coast Air Basin-is presented in Figure 2-9. As shown in the figure, the Basin-maximum annual average PM2.5 has decreased significantly over the past two decades. The annual average recorded in 2019 has decreased 58% compared with the value recorded in 2000, from $30.2 \,\mu g/m^3$ to 12.6 $\mu g/m^3$. Between 2010 and 2015, the highest annual average PM2.5 concentration was recorded in Mira Loma. However, annual averages recorded at the Ontario Route-60 near road station exceed averages in Mira Loma since 2015. The 2019 annual average is the lowest on record.



Basin-Maximum Annual Average PM2.5 Concentrations Measured in the South Coast Air Basin from 2000-2019

* Data likely to be approved as exceptional events by U.S. EPA removed from analysis.

Trends in the annual PM2.5 design values measured in the South Coast Air Basin are shown in Figure 2-10. The annual PM2.5 design value has decreased significantly over the past two decades. Compared with the design value in 2001, the annual PM2.5 design value in 2019 decreased by 54%, from 29.8 μ g/m³ to 13.8 μ g/m³. The Ontario Route-60 Near Road station currently has the highest annual design value. By the end of 2019, the annual PM2.5 design value in the South Coast Air Basin was only1.8 μ g/m³ higher than the 2012 annual PM2.5 federal standard. The 2019 design value is the lowest since measurements began.

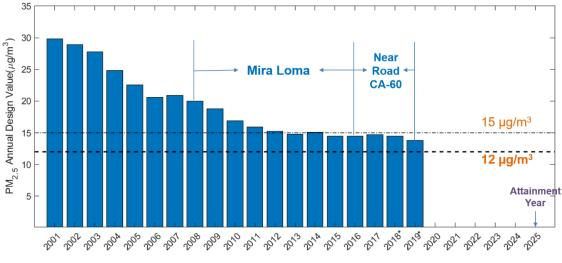


FIGURE 2-10

Annual average PM2.5 design value in the South Coast Air Basin from 2000-2019 * Data likely to be approved as exceptional events by U.S. EPA have been removed from analysis.

Attainment Status (24-hour Standard)

The 2019 PM2.5 24-hour design values are summarized in Table 2-3. <u>Numbers in the parentheses</u> are calculated after removing 24-hour PM2.5 data that are likely to be approved as exceptional events by the U.S. EPA are removed from this analysis. PM2.5 concentrations were highest in South Central LA County and the inland valley areas of metropolitan Riverside County. The highest 2019 PM2.5 24-hour design value of $38 \ \mu g/m^3$ was measured in the South Central LA County area at the Compton air monitoring station. The next highest 2019 PM2.5 24-hour design value was $37 \ \mu g/m^3$, measured in the Mira Loma air monitoring station. All other 2019 PM2.5 24-hour design values were below the 24-hour NAAQS ($35 \ \mu g/m^3$).

TABLE	E 2-3
-------	--------------

2017–2019 24-hour PM2.5 Design Values by County^{*}

County	2017–2019 PM2.5 24- Hour Design Value (µg/m³)	Percent of Current (2006) PM2.5 NAAQS (35 µg/m ³)	Area of Design Value Max
Los Angeles-	38 <u>(38)</u>	109 <u>(109)</u>	South Central LA County
Orange	<u>31 (29)</u> 17 **	<u>89 (83)</u> 49	Central Orange County Saddleback Valley
Riverside	37 <u>(37)</u>	106 <u>(106)</u>	Metropolitan Riverside County-3
San Bernardino	<u>34 (</u> 32 <u>)</u>	<u>97 (</u> 91 <u>)</u>	CA-60 Near Road

*<u>NumbersData in the parentheses are calculated after removing 24-hour PM2.5 data that are likely to be approved</u> as exceptional events by U.S. EPA-removed from analysis

**Anaheim in the Central Orange County area does not have a valid design value because measurements do not meet data completeness requirements

2019 PM2.5 24-hour design values measured at all station in the South Coast Air Basin are presented in Figure 2-11. There is no state 24-hour PM2.5 standard. Although the South Coast Air Basin did not attain the 24-hour NAAQS by the 2019 deadline, if the 98th percentile 24-hour PM2.5 of all stations in 2020 are below the 24-hour NAAQS, the South Coast Air Basin will attain the standard by 2020. The 2-year average (2018-2019) of the 98th percentile 24-hour PM2.5 measured at all stations in the South Coast Air Basin are shown in Figure 2-12. As shown in the figure, the 2-year average is below the 24-hour federal standard at all stations. At the two highest stations, Mira Loma and Ontario Route-60 Near Road, if the 2020 98th percentile 24-hour PM2.5 values are below 35.8 μ g/m³ and 44.0 μ g/m³, respectively, both stations will have a design value below the 24-hour federal standard in 2020.

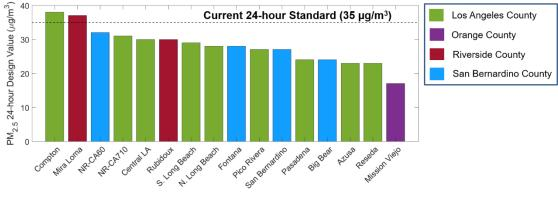
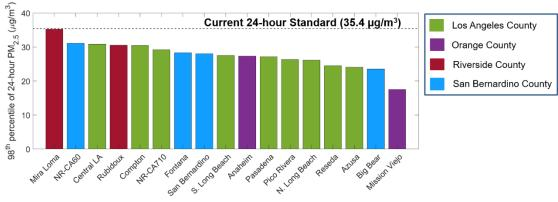


FIGURE 2-11

Three year (2017-2019) 24-Hour PM2.5 Design Values Measured at All Stations in the South Coast Air Basin. Anaheim does not have a valid design value because incomplete data in the 2017 4th quarter. Data likely to be approved as exceptional events by U.S. EPA has been removed from the analysis.





Two-year average (2018-2019) 98th percentile 24-Hour PM2.5 values at all Stations in the South Coast Air Basin. Data likely to be approved as exceptional events by U.S. EPA has been removed from the analysis.

Attainment Status (Annual Standard)

The 2019 PM2.5 annual federal design values are summarized in Table 2-4. Data likely to be approved as exceptional events by U.S. EPA are removed from this analysis. The highest 2019 PM2.5 federal annual design value of 13.8 μ g/m³ was measured in the Ontario Route-60 Near Road air monitoring station. The next highest 2019 PM2.5 federal annual design value was 13.4 μ g/m³, measured in the Metropolitan Riverside County area at the Mira Loma air monitoring station.

County	2017–2019 PM2.5 Annual Design Value (µg/m³)	Percent of Current (2012) PM2.5 NAAQS (12.0 μg/m ³)	Area of Design Value Max
Los Angeles	<u>12.5 (</u> 12.4 <u>)</u>	<u>104 (</u> 103 <u>)</u>	South Central LA County
Orange	<u>7.9 (</u> 7.9 <u>)</u> **	<u>66 (</u> 66 <u>)</u>	Saddleback Valley
Riverside	<u>13.5 (</u> 13.4 <u>)</u>	<u>113 (</u> 112 <u>)</u>	Metropolitan Riverside County
San Bernardino	<u>14.0 (</u> 13.8 <u>)</u>	<u>117 (</u> 115 <u>)</u>	CA-60 Near Road

TABLE 2-4
2017–2019 Annual Federal Design Values by County*

*<u>Numbers in the parentheses are calculated after removing 24-hour PM2.5 data that are likely to be approved as</u> exceptional events by U.S. EPA pata likely to be approved as exceptional events by U.S. EPA removed from analysis

**Anaheim in the Central Orange County area does not have a valid design value because measurements do not meet data completeness requirements

The 2019 PM2.5 annual state designation values are summarized in Table 2-5. The 2019 PM2.5 annual state designation values measured in Los Angeles, Riverside, and San Bernardino Counties exceed the state standard of $12 \,\mu g/m^3$. The highest 2019 PM2.5 state annual designation value of $17 \,\mu g/m^3$ was measured in the West San Fernando Valley area at the Reseda air monitoring station. State Designation Values are based on the maximum annual average recorded in a three-year period, and therefore, they are less responsive to year-to-year changes in concentrations. Exceptional events were not removed when calculating these state designation values, which explains why the highest annual average was recorded in the West San Fernando Valley—a location where wildfire smoke is common in the summer and fall.

County	2017–2019 PM2.5 Annual State Designation Value (µg/m ³)	Percent of Current PM2.5 CAAQS (12 µg/m ³)	Area of Design Value Max
Los Angeles	17	142	West San Fernando Valley
Orange	12	100	Central Orange County
Riverside	15	125	Metropolitan Riverside County
San Bernardino	16	133	CA-60 Near Road

TABLE 2-52017–2019 Annual State Designation Values by County

Figure 2-13 illustrates the spatial trend of the 2019 PM2.5 annual design values at all FRM PM2.5 stations in the South Coast Air Basin. The highest PM2.5 annual averages are in northwestern Riverside County (Mira Loma area), southwestern San Bernardino County (CA-60 Near Road), and the southern portion of Los Angeles County.

2019 PM2.5 annual design values measured at all stations in the South Coast Air Basin are presented in Figure 2-14. As shown in the figure, the 2019 PM2.5 annual design value exceeded the federal standard at four stations (Ontario Route-60 Near Road, Mira Loma, Compton, Long Beach Route-710 Near Road), with design values of $13.8 \,\mu\text{g/m}^3$, $13.4 \,\mu\text{g/m}^3$, $12.4 \,\mu\text{g/m}^3$, and $12.2 \,\mu\text{g/m}^3$, respectively (115, 112, 103, and 102 percent of the annual NAAQS).

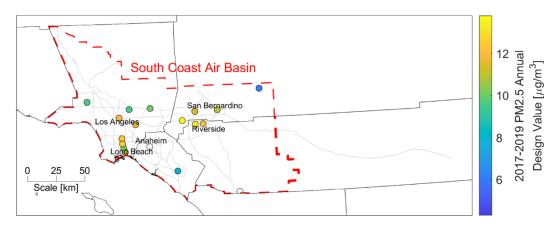


FIGURE 2-13

All FRM PM2.5 Stations in the South Coast Air Basin. The colors of circles represent the 2017-2019 annual PM2.5 design value measured at each station. Anaheim in the Central Orange County area does not have a valid design value because measurements do not meet data completeness requirements. Data likely to be approved as exceptional events by U.S. EPA has been removed from analysis.

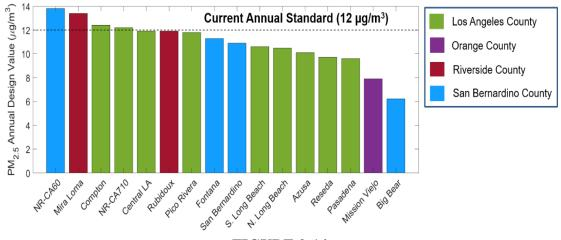


FIGURE 2-14

2017-2019 Annual PM2.5 Design Values Measured at All Stations in the South Coast Air Basin. Anaheim in the Central Orange County area does not have a valid design value because measurements do not meet data completeness requirements. Data likely to be approved as exceptional events by U.S. EPA has been removed from analysis.

<u>Figure 2-15 shows t</u>The number of days when the 24-hour PM2.5 exceed the 24-hour federal PM2.5 standard ($35.4 \mu g/m^3$) in each month of 2019 at each FRM PM2.5 station in the <u>South Coast</u> Air-Basin-are presented in Figure 2-15. With the exception of the fourth and fifth of July, which are influenced by Independence Day fireworks, all exceedances occur in the months of November through January. Exceedances in the winter months are predominantly caused by cold and humid weather conditions that favor the formation of secondary inorganic aerosols and residential wood smoke. Exceedances caused by Independence Day fireworks are considered to be exceptional events; these exceedances will not be considered when determining attainment status upon U.S. EPA approval of a successful exceptional event demonstration.

Wood burning and unfavorable meteorology					July 4 th and 5 th Fi <u>reworks</u>				Wood burning & unfavorable meteorology				
2019	Jan	Feb	Mar	Apr	May	Jun	Jul	Aug	Sept	Oct	Nov	Dec	1
Mira Loma (Van Buren)	2	0	0	0	0	0	1	0	0	0	6	1	i
Ontario-Route 60 Near Road	1	0	0	0	0	0	1	0	0	0	4	0	
Rubidoux	1	0	0	0	0	0	1	0	0	0	3	0	
Fontana	1	0	0	0	0	0	1	0	0	0	1	0	i
Anaheim	0	0	0	0	0	0	1	0	0	0	3	0	!
Azusa	0	0	0	0	0	0	1	0	0	0	0	0	
Pasadena	0	0	0	0	0	0	1	0	0	0	0	0	
Pico Rivera #2	0	0	0	0	0	0	1	0	0	0	0	0	i
San Bernardino	0	0	0	0	0	0	1	0	0	0	0	0	!
Compton	0	0	0	0	0	0	0	0	0	0	1	0	
Long Beach-Route 710 Near Road	0	0	0	0	0	0	0	0	0	0	1	0	i
Los Angeles-North Main Street	0	0	0	0	0	0	0	0	0	0	1	0	j
Big Bear	0	0	0	0	0	0	0	0	0	0	0	0	
Long Beach (North)	0	0	0	0	0	0	0	0	0	0	0	0	
Long Beach (South)	0	0	0	0	0	0	0	0	0	0	0	0	
Mission Viejo	0	0	0	0	0	0	0	0	0	0	0	0	
Reseda	0	0	0	0	0	0	0	0	0	0	0	0	

FIGURE 2-15

Number of Days the 24-Hour PM2.5 Exceeded the 24-Hour Federal PM2.5 Standard (35.4 μ g/m³) in Each Month at Each FRM PM2.5 Station in the South Coast Air Basin in 2019. The red boxes are exceptional events that are likely to be approved by U.S. EPA.

Summary

While the Basin has not yet attained the latest 24-hour and annual federal PM2.5 standards, PM2.5 concentrations have declined considerably since monitoring began in the early 2000s. PM2.5 concentrations in recent years have been approaching federal standards with the lowest annual average PM2.5 value recorded in 2019. In addition, the two-year average (2018-2019) of the 98th percentile daily value is below the standard at all stations in the Basin, making attainment of the 24-hour standard by the end of 2020 a distinct possibility. Attainment of 24-hour standard and the annual standard to a lesser extent, depends significantly on weather, especially humid and cold conditions that favor the formation of secondary PM2.5 and the frequency of storms during the winter months.

3. BASE-YEAR AND FUTURE EMISSIONS

Introduction

This chapter summarizes the PM2.5 and PM2.5 precursor emissions in the South Coast Air Basin for the 2018 baseline year as well as the projected emissions for the year 2023. The 2018 base year emissions inventory reflects actual point source emissions and estimated emissions for other categories subject to adopted regulations with current compliance dates as of 2018, whereas the 2023 future baseline emissions inventory is based on economic projections and adopted regulations for all categories with both current and future compliance dates. The current emissions inventory reflects regulations and programs adopted by South Coast AQMD as of December 2015 and by CARB as of November 2015. Regulations reflected in EMFAC2017 are included in the onroad mobile emissions. The annual average emissions inventory is used to perform PM2.5 modeling and to report emission reduction progress as required by the federal CAA.

Emission Inventory Methodology

Emissions in the inventory can be grouped into four categories: point, area, on-road mobile and off-road mobile sources. Emissions from each category are estimated using specific methodologies described briefly in the next sections. The methodologies used in this Plan are consistent with those used in the 2016 AQMP with updates where applicable. While more detailed information regarding the emissions inventory development for the base and future years is available in Chapter 3 and Appendix 3 of the 2016 AQMP₂.¹⁴, a brief description for the four groups of emissions is provided below. Three main changes to the emissions inventory introduced in this Plan compared to the 2016 AQMP are: 1) point source emissions for the baseline year of 2018 are based on the reported actual emissions obtained from South Coast AQMD's Annual Emissions Reporting (AER) program, 2) on-road vehicle emissions are estimated using the EMFAC2017 model, which is an upgrade of the EMFAC2014 model used in the 2016 AQMP, and 3) updates in ocean-going vessel (OGV) emissions that account for growth rates for containerships, the delayed introduction of Tier 3 engines in California waters and other activity data for the ports.

Point Sources

Point sources generally correspond to permitted facilities with one or more emission sources at an identified location (e.g., power plants, refineries). The larger point source facilities with annual emissions of 4 tons or more of either Volatile Organic Compounds (VOC), Nitrogen Oxide (NOx), Sulfur Oxide (SOx), or total Particulate Matter (PM), or annual emissions of over 100 tons of Carbon Monoxide (CO) are required to report their criteria pollutant emissions and selected air toxics pursuant to Rule 301 through the Annual Emission Reporting (AER) Program. These facilities need to report emissions on an annual basis and are subject to emission audits. This Plan

¹⁴ South Coast AQMD (2017), 2016 Air Quality Management Plan, Appendix III, Base and future year emission inventory. Available at:<u>http://www.aqmd.gov/docs/default-source/clean-air-plans/air-quality-management-plans/2016-air-quality-management-plans/2016-air-quality-management-plan/final-2016-aqmp/appendix-iii.pdf?sfvrsn=6.</u>

uses the 2018 annual reported emissions for the 2018 baseline, as opposed to the projected emissions from 2012 that were used in the 2016 AQMP.

Area Sources

Area sources consist of many small emission sources (e.g., residential water heaters, architectural coatings, consumer products and permitted sources that are smaller than the above thresholds) which are distributed across the region and are not required to individually report their annual emissions. There are about 400 area source categories for which emission estimates are jointly developed by CARB and the South Coast AQMD. The emissions from these sources are estimated using specific activity information and emission factors. Activity data are usually obtained from survey data or scientific reports (e.g., Energy Information Administration (EIA) reports for fuel consumption other than natural gas, Southern California Gas Company for natural gas consumption, paint suppliers under Rule 314 and South Coast AQMD databases). Emission factors are based on rule compliance factors, source tests, manufacturer's product or technical specification data, default factors (mostly from the U.S. EPA's AP-42 published emission factor compilations), or weighted emission factors derived from the point source facilities' annual emissions reports. The overall methodology for area sources is described in Appendix III of the 2016 AQMP. The area source emissions in this Plan are the same emissions projected in the 2016 AQMP for 2018 and 2023, using growth and control factors derived from regulatory and socioeconomic data.

On-Road Sources

On-road sources include motor vehicles such as passenger cars, buses and trucks that travel on roads, streets, and highways. Emissions from on-road sources are calculated using travel activity and vehicle-specific emission factors that depend on temperature and relative humidity. This Plan uses the same travel activity data from SCAG's 2016 RTP/SCS¹⁵ that was used in the 2016 AQMP, but on-road emission factors are updated based on CARB's EMFAC 2017 model, which is an update to the EMFAC 2014 model that was used in the 2016 AQMP. In addition, the Emission Spatial and Temporal Allocator (ESTA, <u>https://github.com/mmb-carb/ESTA</u>) tool developed by CARB is used to distribute the emissions spatially and temporally to generate inputs to the air quality model used in the attainment demonstration air quality simulations. CARB's EMFAC 2017 model has undergone revisions from the previous version (EMFAC 2014) which include changes in emission rates for light-, medium- and heavy-duty vehicles. More detailed information on the changes incorporated in EMFAC 2017 can be found at CARB's website.¹⁶

http://scagrtpscs.net/SiteAssets/ExecutiveSummary/index.html.

¹⁵ SCAG 2016, The 2016-2040 Regional Transportation Plan/sustainable Communities Strategy: A Plan for Mobility, Accessibility, Sustainability and a High Quality of Life. Available at http://coordinate.com/sustainability.accessibility.

¹⁶ <u>https://ww2.arb.ca.gov/our-work/programs/mobile-source-emissions-inventory/road-documentation/msei-modeling-tools-emfac.</u>

Figure 3-1 compares the on-road emissions estimated using EMFAC 2014 in the 2016 AQMP and EMFAC 2017 used in the in this Plan for milestone years 2018 and 2023. In general, EMFAC 2017 tends to estimate lower VOC emissions, compared to EMFAC 2014. NOx emissions in 2018 are comparable between the two EMFAC versions. However, future NOx emissions estimated with EMFAC2017 are higher than NOx emissions estimated with EMFAC2014. In addition, the differences in NOx estimates tend to increase in future years, compared to estimate by EMFAC 2017 is the higher in-use NOx emission rates from medium- and heavy-duty vehicle model years of 2010 and newer. Also, light-duty vehicles have lower running exhaust emissions, but have higher start emissions in the newer version of EMFAC.

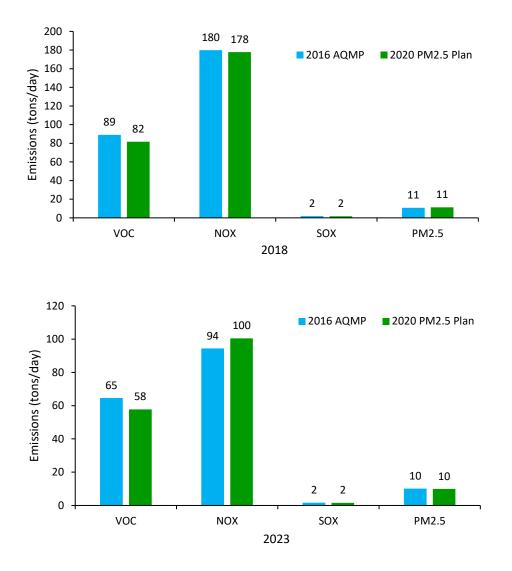


FIGURE 3-1

Comparison of On-Road Annual Average Emissions Estimated Using EMFAC 2014 in 2016 AQMP and EMFAC 2017 in Current Plan

Off-Road Sources

Mobile sources not included in the on-road mobile source emissions inventory are classified as off-road mobile sources. CARB uses several models to estimate emissions for more than 100 off-road equipment categories of different fuel types, engine sizes, and engine types. The models account for the effects of various adopted regulations, technology types, and seasonal effects on emissions. The models combine equipment population, equipment activity, horsepower, load factors, population growth, survival rates, and emission factors to yield the annual emissions by county, air basin, or statewide. Temporal usage profiles are used to develop seasonal emission estimates that are then spatially allocated to or within the county or air basin using surrogates such as population.¹⁷. The off-road inventory for this Plan was primarily based on the 2016 AQMP inventory, which used a suite of category-specific models, with the exception of OGVs.

The only adjustment in the off-road emissions inventory since the adoption of the 2016 AQMP is for the OGV category to account for growth rates for containerships, the delayed introduction of Tier 3 engines in California waters and other activity data in ports. The OGV emissions in the 2016 AQMP had anticipated a faster turnover to cleaner vessels (i.e., vessels meeting International Maritime Organizations' Tier 3 engine standards). However, the updated OGV inventory shows NOx emissions increasing with time reflecting delayed turnover to cleaner vessels in the near future, while PM2.5 emissions decrease due to the impact of existing regulations. See CARB 2018 Updates to the California State Implementation Plan¹⁸ for further details.

Base Year (2018) Emission Inventory

Table 3-1 shows the 2018 annual average emissions inventory for the South Coast Air Basin by major source category. Figure 3-2 characterizes relative contributions by stationary and mobile source categories. On- and off-road sources continue to be major contributors for each of the five pollutants. Overall, total mobile source emissions account for 44 percent of the VOC and 84 percent of the NOx emissions. The on-road mobile category alone contributes 22 percent of the VOC and 48 percent of the NOx emissions. For primary PM2.5, mobile sources represent 28 percent of the emissions with another 14 percent due to vehicle-related entrained road dust. Stationary sources account for 72% of the total directly emitted PM2.5. Paved and unpaved road dust account for 18 percent of PM2.5 emissions in the stationary source category. Under the stationary source categories contributing 50 percent and 8 percent of the SOx emissions in the Basin, respectively. Area sources play a major role in VOC emissions, emitting 50 percent of total emissions, with consumer products being the single largest VOC emitting source category.

 ¹⁷ More information about off-road models can be found at <u>http://www.arb.ca.gov/msei/categories.htm#offroad motor vehicles</u>
 ¹⁸ CARB 2018 Updates to the California State Implementation Plan, Available at https://ww3.arb.ca.gov/msei/categories.htm#offroad motor vehicles
 ¹⁸ CARB 2018 Updates to the California State Implementation Plan, Available at https://ww3.arb.ca.gov/planning/sip/2018sipupdate/2018update.pdf

Figure 3-3 shows the fraction of the 2018 inventory by responsible agency for VOC, NOx, SOx, directly emitted PM2.5 and NH3. The U.S. EPA and CARB have primary authority to regulate emissions from mobile sources. The U.S. EPA's authority primarily applies to aircraft, locomotives, ocean going vessels (OGVs), and some categories of on- and off-road mobile equipment. CARB also has authority over on-road categories and some off-road mobile and area source categories including OGV and consumer products, while the South Coast AQMD has direct authority over all point sources and most area sources, with limited authority over mobile sources. As shown in Figure 3-3, most of the NOx and VOC emissions in the Basin are from sources that fall under the primary jurisdiction of the U.S. EPA and CARB. For example, the U.S. EPA and CARB have direct control over 85 percent and over 70 percent of the Basin's total NOx and VOC emissions, respectively. Conversely, 58 percent of the SOx emissions, 72 percent of the directly emitted PM2.5 emissions and 79 percent of the ammonia emissions are from sources under South Coast AQMD's authority. NOx and VOC are important precursors to form ozone and PM2.5, and SOx and NH3 along with directly emitted PM2.5, contribute to the region's PM2.5 air quality. This illustrates that actions at the federal, state, and local levels are all needed to ensure the region attains the federal ambient air quality standards.

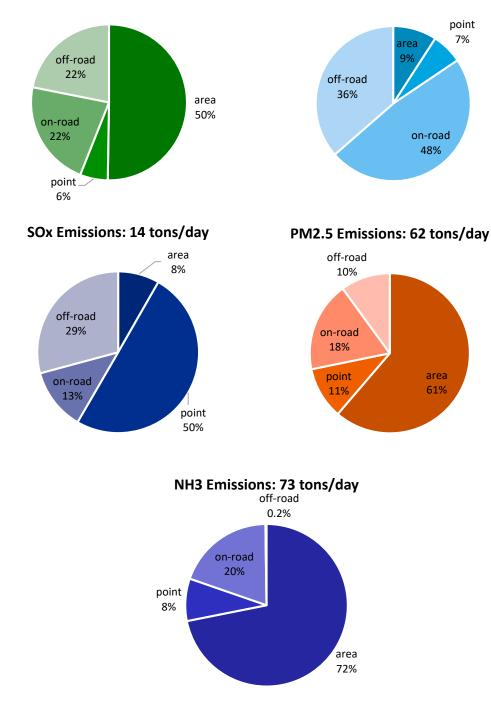
TABLE 3-1	
------------------	--

Summary of Emissions by Major Source Category in the South Coast Air Basin: 2018 Base Year
Average Annual Day (tpd ¹)

SOURCE CATEGORY	Annual Average							
	VOC	NOx	СО	SOx	PM2.5	NH3		
STATIONARY SOURCES								
Fuel Combustion	10.4	23.2	40.4	1.3	4.8	7.6		
Waste Disposal	13.9	1.4	0.7	0.4	0.3	5.5		
Cleaning and Surface Coatings	37.3	0.0	0.1	0.0	1.6	0.2		
Petroleum Production and Marketing	21.0	0.3	2.7	0.3	0.9	0.1		
Industrial Processes	10.3	0.1	0.8	0.1	6.7	9.4		
Solvent Evaporation:								
Consumer Products	87.6	0.0	0.0	0.0	0.0	0.0		
Architectural Coatings	11.5	0.0	0.0	0.0	0.0	0.0		
Others	2.3	0.0	0.0	0.0	0.0	1.2		
Misc. Processes	12.5	14.8	56.1	0.5	30.5	34.6		
Residential Fuel Combustion	8.4	14.6	46.8	0.5	6.6	0.1		
Paved Road Dusts	0.0	0.0	0.0	0.0	8.1	0.0		
Cooking	1.9	0.0	0.0	0.0	11.5	0.0		
Others	2.1	0.3	9.3	0.0	4.3	34.5		
RECLAIM SOURCES	0.0	17.8	0.0	5.5	0.0	0.0		
Total Stationary Sources	206.8	57.7	100.7	8.2	44.8	58.6		
MOBILE SOURCES								
On-Road Vehicles	81.6	177.9	760.3	1.7	11.4	14.2		
Off-Road Vehicles	80.8	134.9	691.3	4.1	6.3	0.2		
Total Mobile Sources	162.4	312.8	1,451.6	5.8	17.6	14.4		
TOTAL	369.2	370.5	1,552.3	14.0	62.4	72.9		

¹Values may not sum due to rounding errors

NOx Emissions: 370 tons/day



VOC Emissions: 369 tons/day

FIGURE 3-2

Relative Contribution by Source Category to 2018 Emission Inventory. *Values are rounded to nearest integer and may not sum due to rounding.

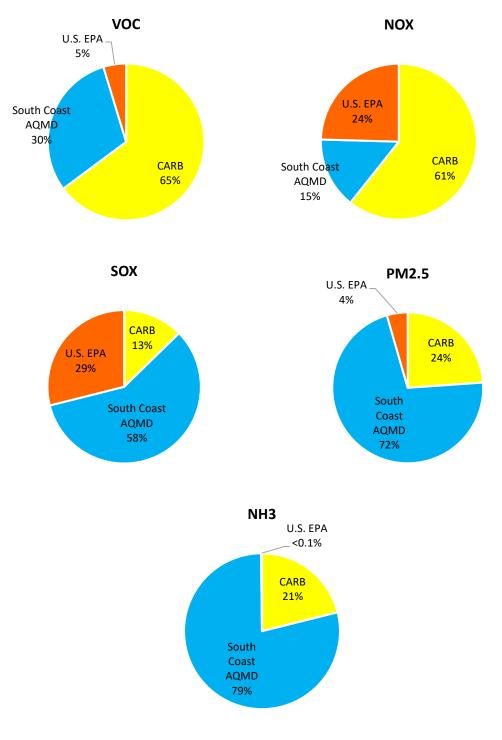


FIGURE 3-3

2018 Annual Emission Inventory Agency Primary Responsibility *Values are rounded to nearest integer and may not sum due to rounding.

Future Emissions

Stationary and off-road mobile sources, except for OGV, in the 2023 future emissions inventory in this Plan were projected using growth and control factors developed for the 2016 AQMP, while OGV emissions were projected using later estimates from the 2018 updates to the California SIP Plan¹⁹ to reflect a slower turnover to cleaner vessels. On-road mobile source emissions were projected using EMFAC 2017 emission factors applied to the 2023 vehicle activity projected in SCAG's 2016 RTP.

Future-year stationary source emissions are divided into RECLAIM and non-RECLAIM point source emissions and area sources. RECLAIM stands for REgional CLean Air Incentives Market is the world's first comprehensive market program to reduce NOx and SOx emissions using a capand-trade approach. Future NOx and SOx emissions from RECLAIM point sources are estimated based on their allocations as specified by South Coast AQMD Rule 2002 –Allocations for NOx and SOx. The forecasts for area source emissions were derived for the 2016 AQMP using: (1) emissions from the 2012 base year, (2) expected controls based on implementation of South Coast AQMD's rules as reflected in the 2016 AQMP, and (3) activity growth in various source categories between the base and future years. Chapter 3 and Appendix III of the 2016 AQMP provide more information on how the emissions were projected. Non-RECLAIM point sources were derived similarly to area sources, but projections were based on reported 2018 emissions.

The 2023 projected emissions reflect already adopted rules and regulations implemented up to and including 2023. Tables 3-2 presents the annual average emissions for 2023. Emissions inventories for the attainment year and the Reasonable Further Progress (RFP) milestone years (2020 and 2026) as well as the base year can be found in Appendix I.

For mobile sources, NOx emissions are expected to decrease due to existing regulations such as engine standards for new and existing on-road and off-road mobile sources and in-use fleet requirements. Emissions from on-road mobile sources are projected to decline for all pollutants from 2018 to 2023. Off-road emissions are also expected to decline, except for CO and SOx. Emissions from stationary sources, except for NOx and NH3, are expected to increase due to an increase in population and economic activity. Figure 3-4 illustrates the relative contribution to the 2023 inventory by source category. A comparison of Figures 3-2 and 3-4 indicates that the mobile category continues to be the largest contributor to NOx emissions. Figure 3-5 compares the annual average emissions of VOC and NOx between 2018 and 2023 for the four major categories. PM2.5 emissions are dominated by area sources with cooking, demolition, and road dust categories as main contributors. Because of the growth in population, economic activity and vehicle miles travelled (VMT), and existing regulations, the area source contribution to PM2.5 is projected to increase from 61 percent in 2018 to 64 percent in 2023.

¹⁹ CARB 2018 Updates to the California State Implementation Plan, Available at <u>https://ww3.arb.ca.gov/planning/sip/2018sipupdate/2018update.pdf.</u>

proportional to VMT and they are categorized as area sources, and not as an on-road mobile source. Point sources are the major contributor to SOx; 50 percent in 2018 and 51 percent in 2023 followed by aircraft and ocean-going vessels which are the second and third largest SOx emitters. Finally, emissions of NH3 are expected to decline slightly, due to decreases in on-road mobile and area sources.

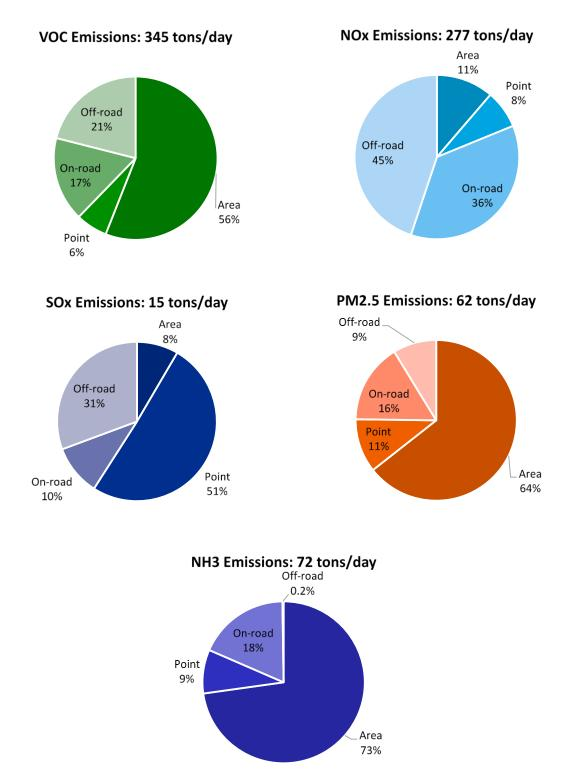


FIGURE 3-4

Relative Contribution by Source Category to 2023 Annual Emission Inventory *Values are rounded to nearest integer and may not sum due to rounding.

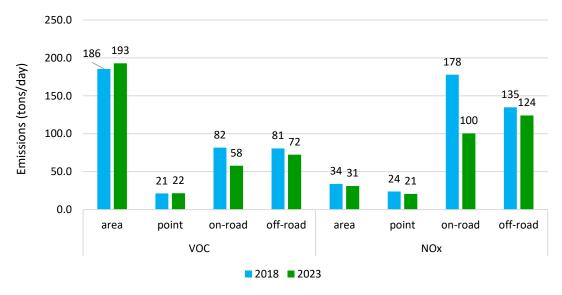


FIGURE 3-5

Comparison of NOx and VOC Annual Average Emission Inventory in Year 2018 and 2023 By Major Source Category

SOURCE CATEGORY	Annual Average							
SOURCE CATEGORY	VOC	NOx	СО	SOx	PM2.5	NH3		
STATIONARY SOURCES								
Fuel Combustion	10.3	22.4	40.6	1.5	4.9	7.5		
Waste Disposal	15.1	1.5	0.7	0.5	0.3	5.8		
Cleaning and Surface Coatings	41.4	0.0	0.1	0.0	1.7	0.2		
Petroleum Production and Marketing	19.8	0.3	2.7	0.3	0.9	0.1		
Industrial Processes	10.9	0.1	0.8	0.1	7.1	9.4		
Solvent Evaporation:								
Consumer Products	90.1	0.0	0.0	0.0	0.0	0.0		
Architectural Coatings	12.0	0.0	0.0	0.0	0.0	0.0		
Others	2.5	0.0	0.0	0.0	0.0	1.1		
Misc. Processes	12.4	13.2	55.7	0.5	31.7	34.3		
Residential Fuel Combustion	8.4	12.9	46.4	0.5	6.5	0.1		
Paved Road Dust	0.0	0.0	0.0	0.0	8.5	0.0		
Cooking	2.0	0.0	0.0	0.0	12.1	0.0		
Others	2.0	0.3	9.3	0.1	4.5	34.2		
RECLAIM SOURCES ²	0.0	14.5	0.0	6.1	0.0	0.0		
Total Stationary Sources	214.5	52.0	100.6	9.0	46.5	58.4		
MOBILE SOURCES								
On-Road Vehicles	57.8	100.4	535.6	1.6	9.9	13.1		
Off-Road Vehicles	72.5	124.2	720.0	4.7	5.4	0.2		
Total Mobile Sources	130.3	224.6	1,255.5	6.2	15.3	13.2		
TOTAL	344.8	276.6	1,356.2	15.2	61.8	71.6		

TABLE 3-2

Summary of Emissions By Major Source Category: 2023 Baseline Average Annual Day (tpd¹)

¹ Values are rounded to nearest integer and may not sum due to rounding

² Includes 2015 RECLAIM NOx shaves

Top Ten Source Categories (2018 and 2023)

The top ten sources of criteria pollutants in the annual inventories for 2018 and 2023 are briefly discussed in this section. Figures 3-6 and 3-7 provide the top ten categories for VOCs for the years 2018 and 2023, respectively. Consumer products are the largest contributors to VOC emissions, and are expected to continue to grow through 2023 due to the projected growth in population. Other VOC sources from industrial activities, such as coating and degreasing processes, are also expected to increase due to the increased industrial activity. In contrast, on-road emissions from light and medium duty vehicles decline from 2018 to 2023 as a result of existing regulations. Offroad equipment which include commercial/industrial, lawn and garden, construction/mining and various other mobile equipment rank the 2nd highest source of VOCs in 2023. The top 10 categories account for 72 percent of the total VOC inventory in 2018 and 71 percent in 2023.

Figures 3-8 and 3-9 show the top ten categories for NOx emissions for 2018 and 2023, respectively. Mobile source categories remain the predominant contributor to NOx emissions. Heavy-duty diesel trucks, off-road equipment, and ocean-going vessels are the top three emitters on the list for both years. NOx emissions from all top emitters are projected to decline from 2018 to 2023, except for ocean-going vessels and aircraft. The top ten categories account for 76 percent of the total NOx inventory in 2018, and 77 percent in 2023.

Figures 3-10 to 3-11 show the top ten source categories for SOx emissions in the years 2018 and 2023. The main contributors to SOx emissions represent a wide variety of sectors that include RECLAIM facilities, fuel combustion for industrial applications, and on-road and off-road sources. SOx emissions from the off-road mobile category are expected to increase reflecting increased activities at the ports and airports. The top 10 categories represent 90 percent of the SOx emissions in 2018 and 91 percent in 2023.

Figures 3-12 and 3-13 show the top ten source categories for primary PM2.5 in 2018 and 2023, respectively. Commercial and industrial cooking and paved road dust are the largest contributors to PM2.5 emissions and are expected to increase slightly between 2018 and 2023, due to increased population and traffic activity. The top ten categories represent 72 percent of the total primary PM2.5 inventory in 2018 and 74 percent in 2023.

Figures 3-14 and 3-15 show the top ten source categories for ammonia (NH3) in 2018 and 2023, respectively. Miscellaneous processes, which include human perspiration and respiration, human and pet waste, household ammonia use, cigarette smoke and domestic fertilizer use, are the largest contributor to total ammonia emissions. Other industrial and farming activities, and on-road sources also contribute to total NH3 emissions. The top ten categories represent 92 percent of the total ammonia inventory in 2018 and 91 percent in 2023.

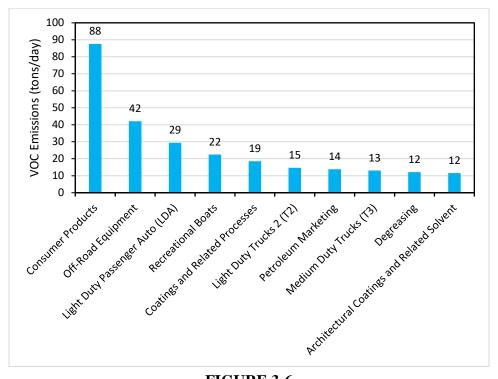


FIGURE 3-6 Top Ten Emitter Categories for VOC in 2018 (Annual Average)

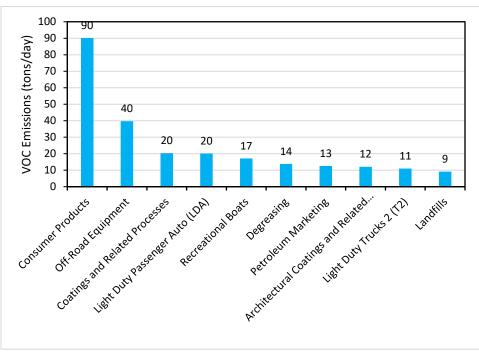


FIGURE 3-7 Top Ten Emitter Categories for VOC in 2023 (Annual Average)

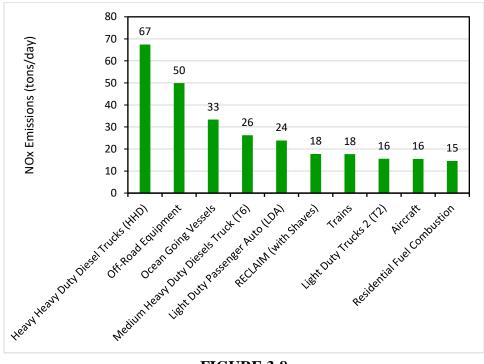


FIGURE 3-8 Top Ten Emitter Categories for NOx in 2018 (Annual Average)

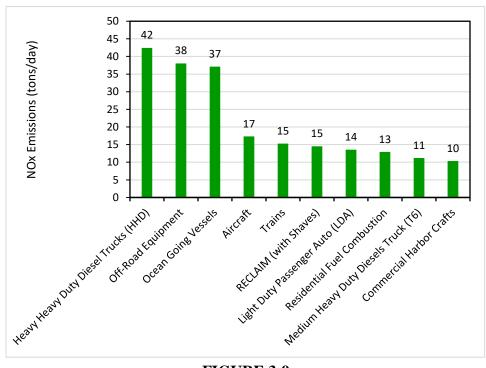


FIGURE 3-9 Top Ten Emitter Categories for NOx in 2023 (Annual Average)

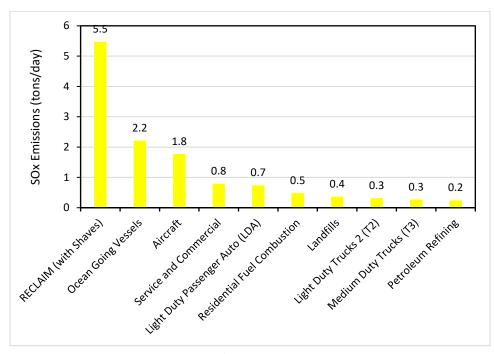


FIGURE 3-10 Top Emitter Categories for SOx in 2018 (Annual Average)

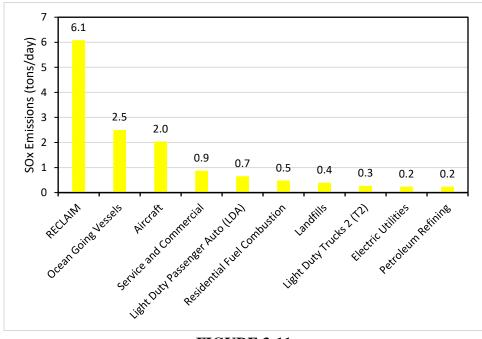


FIGURE 3-11 Top Emitter Categories for SOx in 2023 (Annual Average)

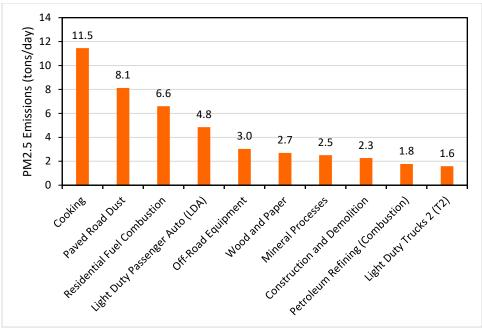


FIGURE 3-12

Top Ten Emitter Categories for Directly Emitted PM2.5 in 2018 (Annual Average)

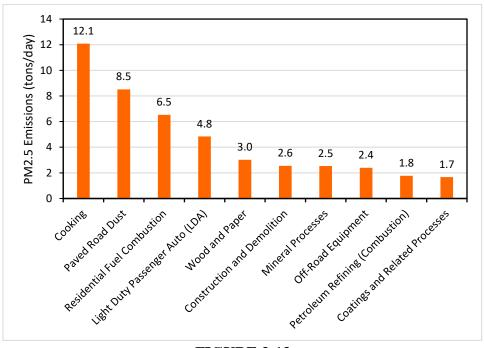


FIGURE 3-13 Top Ten Emitter Categories for Directly Emitted PM2.5 in 2023 (Annual Average)

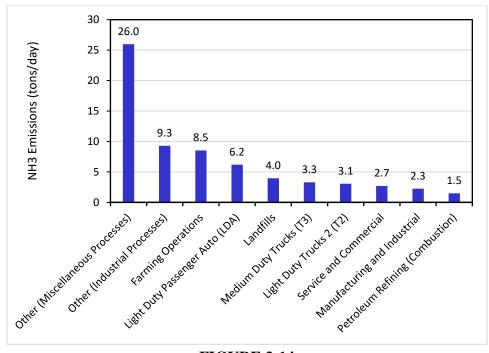


FIGURE 3-14 Top Ten Emitter Categories for Directly Emitted NH3 in 2018 (Annual Average)

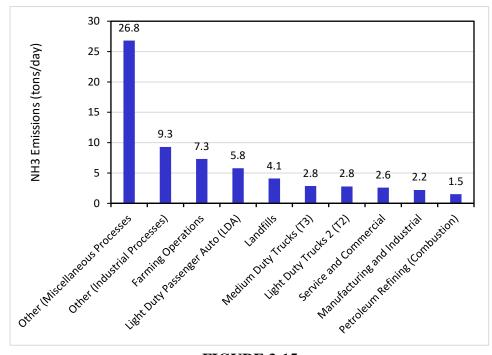


FIGURE 3-15 Top Ten Emitter Categories for Directly Emitted NH3 in 2023 (Annual Average)

Condensable and Filterable Portions of PM2.5 Emissions

Per PM2.5 NAAQS final implementation rule,²⁰, the SIP emissions inventory is required to identify the condensable and filterable portions of PM2.5 separately, in addition to primary PM2.5 emissions. Primary PM emissions consist of condensable and filterable portions. Condensable PM is the material that is in vapor phase in stack conditions. The U.S. EPA's Air Emissions Reporting Requirements (AERR) requires states to report annual emissions of filterable and condensable components of PM2.5 and PM10, "as applicable," for large sources for every inventory year and for all sources every third inventory year, beginning with 2011.²¹ Subsequent emissions inventory guidance²² from the U.S. EPA clarifies the meaning of the phrase "as applicable" by providing a list of source types "for which condensable PM is expected by the AERR." Filterable PM comprises "particles that are directly emitted by a source as a solid or liquid [aerosol] at stack or release conditions." Primary PM2.5 is the sum of condensable and filterable PM2.5 emissions.

Category specific conversion factors developed by CARB and used in the Imperial County 2018 SIP²³ were applied in the current analysis to estimate condensable PM and then filterable PM was calculated by subtracting the condensable from the total PM2.5 primary emissions. The baseline 2018, future attainment year 2023, and the RFP milestone years 2020 and 2026 are included in the analysis. Details on the condensable and filterable PM2.5 emissions are provided in Appendix I of this Plan.

Uncertainties in the Emissions Inventory

An effective AQMP/State Implementation Plan requires a complete and accurate emissions inventory. Over the years, significant improvements have been made to quantify emission sources for which control measures are developed. Increased use of continuous monitoring and source testing has contributed to the improvements in point source inventories. Technical assistance provided to facilities and auditing of reported emissions by the South Coast AQMD have also improved the accuracy of the point source emissions inventory. Area source inventories that rely on average emission factors and regional activity data have inherent uncertainties. Industry-specific surveys and source-specific studies during rule development have also provided certain degree of refinements to these emissions estimates. Mobile source inventories are also continuously updated and improved. As described earlier, many improvements are included in the on-road mobile source model EMFAC 2017, which estimates emissions from trucks, passenger cars, and buses. Improvements and updates are also included in the off-road models. Overall, the emissions inventory in this Plan is based on the most current data and methodologies, resulting in the most accurate inventory available.

²⁰ 40 CFR 51.1008(a)(1)(iv).

²¹ 40 CFR §51.15(a)(1) and §51.30(b)(1).

²² USEPA. 2017. Emissions Inventory Guidance for Implementation of Ozone and Particulate Matter National Ambient Air Quality Standards (NAAQS) and Regional Haze Regulations. Available at: <u>https://www.epa.gov/sites/production/files/2017-7/documents/ei_guidance_may_2017_final_rev.pdf.</u>

²³ Imperial County 2018 Annual Particulate Matter less than 2.5 microns in Diameter State Implementation Plan, April 2018. Available at <u>https://ww3.arb.ca.gov/planning/sip/planarea/imperial/final_2018_ic_pm25_sip.pdf.</u>

Relative to future emissions, there are many challenges inherent in making accurate growth projections, such as where vehicle trips will occur, distribution between various modes of transportation (such as trucks and trains), as well as estimates for population growth and the number and type of jobs. Forecasts are made with the best information available; nevertheless, there is uncertainty in emissions projections. AQMP updates are generally developed every three to four years, thereby allowing for frequent updates and improvements to the inventories. Interim SIP revisions between AQMPs also provide an opportunity to revisit assumptions and data used in the emissions development and to update the inventory based on best available data. In sum, the emission projected for future years in this Plan represent a reasonable forecast with the best available information and latest updates to all sectors.

4. **CONTROL STRATEGY**

The overall control strategy for meeting the 2006 PM2.5 standard in the Basin is based on the continued implementation of existing South Coast AQMD and CARB regulations and programs over the next few years. With the Basin being close to attainment, the emissions reductions associated with these measures are expected to provide the needed reductions. Also, recently adopted regulations, discussed in this section, will provide additional emission reductions which will further ensure attainment of the standard before the attainment date. Chapter 5 presents future air quality and provides details on the air quality modeling analysis and attainment demonstration.

The 2016 PM2.5 Plan discussed the five primary pollutants that contribute to the mass of the ambient aerosol (*i.e.*, directly emitted PM2.5, NOx, SOx, VOC, and ammonia). Various combinations of reductions in these pollutants could be effective in improving PM2.5 air quality. Given the Basin's challenge to attain the federal ozone standards, in which the NOx control path is the most effective and efficient strategy in meeting the 8-hour ozone standards, a comprehensive and integrated plan focusing on NOx reduction was determined to be the most effective path to attain both PM2.5 and ozone standards for the Basin. The updated modeling analysis described in Chapter 5 further confirms this conclusion.

Since the PM2.5 standard was first promulgated in 1997, CARB and South Coast AQMD have made great progress in reducing PM2.5 levels over the last several decades. Emissions of NOx, the most dominant PM precursor on elevated 24-hour PM2.5 days, have been reduced by 76% through implementation of existing regulations and programs, contributing to reductions in PM2.5 concentrations. Significant NOx controls have been implemented in stationary sources, including engine standards, retrofitting existing sources with add-on controls (e.g., selective catalytic reduction), equipment modification (e.g., low-NOx burners), and replacement of old high-emitting equipment with new and cleaner units. Aggressive NOx controls have also been implemented for mobile sources including emission standards, fleet requirements, alternative fuels, repowering with cleaner engines, and incentive programs. VOC reductions have been achieved through reformulations in consumer products, solvents, adhesives, and coatings. SOx emissions have reduced substantially through implementation of Ocean Going Vessel Fuel Regulation by CARB as well as mandatory SOx RECLAIM reductions. In addition to the above-mentioned regulations and programs, reductions of directly emitted PM2.5 have also been achieved through stationary source regulations on significant PM sources such as residential wood burning and under-fired charbroilers and mobile source regulations for heavy-duty trucks, off-road equipment and OGVs.

This chapter describes existing regulations and programs providing emission reductions for the attainment of the 2006 PM2.5 standard by 2023. In addition, this chapter describes the recently adopted regulations and programs since the adoption of the 2016 AQMP. These newly adopted measures will provide additional reductions beyond the existing regulations and give further assurance for meeting the 2006 24-hour PM2.5 standard by the 2023 attainment date.

South Coast AQMD Existing Regulations and Programs Providing Emission Reductions in Future Baseline Emissions

South Coast AQMD has implemented aggressive PM2.5 and PM2.5 precursor emission reduction strategies in the past several decades to attain the federal PM2.5 standards in the Basin. The emissions benefits of these regulations and programs are reflected in the future baseline emissions inventory which is used for air quality modeling and attainment demonstration purposes. These emissions reflect the specific control requirements in existing rules and regulations as well as the natural turnover of engines, equipment, and appliances. Appendix II provides a complete list of the South Coast AQMD's existing PM2.5, NOx, VOC, NH3 and SOx rules and regulations.

The following is a brief description of the South Coast AQMD's adopted rules for stationary sources that are not yet fully implemented and will provide further emission reductions in the next few years.

• RECLAIM Program (Regulation XX)

The NOx RECLAIM regulation, a cap-and-trade program first adopted in 1993, has been revised several times to reduce NOx emissions from the largest NOx emitting stationary sources within the South Coast AQMD's jurisdictional boundary. It has promoted additional NOx reductions by allocating and re-assessing RECLAIM Trading Credits (RTC) which periodically decline based on assessments of Best Available Retrofit Control Technology (BARCT) for a wide range of NOx-emitting equipment, such as boilers, heaters, furnaces, ovens, kilns, coke calciner, fluid catalytic cracking units, internal combustion engines, and turbines. In 1994, the initial RECLAIM RTC allocation was 110 tons per day (tpd) of NOx, which will be reduced to 14.5 tpd in 2022. NOx RECLAIM is currently transitioning to a command-and-control regulatory structure to achieve source-specific and/or industry-specific BARCT level of NOx controls, which will provide further emission reductions (more details are provided in the next section under South Coast AQMD's Adopted Rules and Programs Since 2016 AQMP).

On November 5, 2010, the Governing Board of the South Coast AQMD adopted amendments to its Regional Clean Air Incentives Market (RECLAIM) program that result in cumulative reductions of 5.7 tons per daytpd, or more than 51 percent reduction, of SOx from all RECLAIM facilities by 2019.

• Rule 1111 (Reduction of NOx Emissions from Natural-Gas-Fired, Fan-Type Central Furnaces) and CLEANair Furnace Rebate Program Rule 1111 was originally adopted in 1978 to reduce NOx emissions from natural-gas-fired, fan-type central furnaces used for residential and commercial space heating. Rule 1111 was amended in 2009 to lower the NOx emission limit from 40 to 14 ng/Joule (ng/J), and was again amended in 2014 to include a mitigation fee option where manufacturers can pay a

per-unit fee in lieu of meeting the Ultra Low-NOx emission limit of 14 ng/J. In addition, through the CLEANair Furnace Rebate Program, South Coast AQMD provides an incentive to residents who purchase and install a compliant furnace that meets the Rule 1111 NOx emission limit. Emission reduction benefits from implementation of Rule 1111 will continue beyond 2026.

- Rule 1146.2 (Large Water Heater, Small Boilers and Process Heaters)
 - The 1998 adoption of Rule 1146.2 established NOx emission limits for large water heaters and small boilers ranging from 75,000 Btu/hr up to and including 2 million Btu/hr (MMBtu/hr). New water heaters or boilers greater than 0.4 MMBtu/hr and less than or equal to 2 MMBtu/hr were required to meet an emission limit of 30 ppm of NOx. New units from 75,000 Btu/hr to 0.4 MMBtu/hr were required to meet a NOx emission limit of 55. Rule 1146.2 was amended in May 2006 to address NOx emission limits for new equipment. With the exception for small pool heaters rated less than or equal to 400,000 Btu/hr, new manufactured units greater than 400,000 Btu/hr must meet a NOx emission limit of 20 ppm starting January 1, 2010. Most new manufactured units less than or equal to 400,000 Btu/hr must meet a 20 ppm NOx limit by January 1, 2012. Pool heaters rated less than or equal to 400,000 Btu/hr, will continue to meet the existing limit of 55 ppm. Emission reduction benefits from implementation of Rule 1146.2 will continue until 2020.
- Rule 1147 (NOx Reductions from Miscellaneous Sources)

Under Rule 1147, equipment requiring South Coast AQMD permits that are not regulated by other NOx rules must meet an emission limit of 30 or 60 parts per million (ppm) of NOx depending upon equipment type and process temperature. Compliance dates for emission limits are based on the date of equipment manufacture and emission limits are applicable to older equipment first. Owners of existing equipment are provided at least 15 years of use before they must meet rule emission limits. Specific categories of newer units have later compliance dates. Smaller and low emission units get more time to comply with emission limits than larger units. These small sources are not subject to rule emission limits until they are at least 20 years old. These units are required to demonstrate compliance with rule emission limits starting July 1, 2017. Rule 1147 was amended in September 2011 to delay implementation dates up to two years, remove a requirement for fuel or time meters and provide compliance flexibility for small and large sources. Emission reduction benefits from implementation of Rule 1147 will continue until 2023.

In addition to the regulatory approach, South Coast AQMD has also implemented incentive funding programs to encourage the immediate use of commercially available, low, near-zero and zero emissions mobile and stationary technologies. These incentive programs provide ongoing emission reductions from a variety of source categories. Examples of those incentive programs include:

- Carl Moyer Memorial Air Quality Standards Attainment Program for heavy-duty diesel engines retrofit and replacement with cleaner technologies;
- Clean School Buses Incentives for public school districts to purchase new alternative fuel school buses in order to retire their older polluting diesel buses and to replace expired alternative fuel bus tanks;
- Electric Lawn and Garden Equipment Program cleans the air through the replacement of gasoline-powered residential lawn mowers and commercial lawn and garden equipment with lower emission models at substantial discounts;
- Surplus Off-Road Opt-In for NOx (SOON) Program for the purchase of low-emission heavy-duty engines for off-road diesel fleet vehicles;
- Proposition 1B Goods Movement Emissions Reduction Program to reduce diesel air pollution from goods movement operations;
- Enhanced Fleet Modernization Program (EFMP) for retirement of older higher polluting vehicles;
- Volkswagen Environmental Mitigation Trust that provides funding to mitigate excess emissions from the heavy-duty sector through the replacement or repower of older, heavy-duty vehicles, engines and equipment with zero emission and other clean technologies; and
- Mobile Source Air Pollution Review Committee (MSRC) Clean Transportation Initiative that the MSRC is partnering with South Coast AQMD to enhance the initiatives available under the On-Road Heavy-Duty Voucher Incentive Program (VIP). The VIP provides funding to owners/operators with fleets of 10 or fewer vehicles to replace older vehicles with engine models that are 2013 emissions-compliant or newer to help clean up emissions from older, more polluting vehicles.

These incentive programs have resulted in early emission reductions of PM2.5 and PM2.5 precursors from on-road and off-road mobile sources beyond existing regulations.

South Coast AQMD Adopted Rules and Programs Since 2016 AQMP But Not Yet Reflected in the Inventory

Since the adoption of the 2016 AQMP, South Coast AQMD has adopted several rules and programs to further reduce NOx and VOC emissions. While emissions reductions from existing regulations and programs are expected to provide the needed reductions for attaining the 2006 PM2.5 standard, the recently adopted rules and regulations would provide additional emission reductions benefits and assurances towards attainment.

Table 4-1 summarizes NOx and VOC rules that have been adopted or amended by the South Coast AQMD since the 2016 AQMP. Pursuant to directives listed in control measure CMB-05 of the 2016 AQMP and in recently adopted state statute (AB 617), RECLAIM facilities are subject to an expedited schedule to implement additional BARCT no later than December 31, 2023. As a result, Rules 1110.2, 1117, 1134, 1135, and 1146 series have been adopted and/or amended in the 2018-2020 timeframe to implement CMB-05 and AB 617. Rule 1110.2 (Emissions from Gaseous- and Liquid-Fueled Engines) reduces emissions of NOx, VOC, and CO from all stationary and portable engines rated over 50 rated brake horsepower (bhp). Rule 1117 (Emissions of Oxides of Nitrogen from Glass Melting Furnaces) establishes NOx and SOx emission standards for container glass melting and sodium silicate furnaces, including NOx emission limits for auxiliary combustion equipment associated with container glass melting operations. Rules 1134 (Emissions of Oxides of Nitrogen from Stationary Gas Turbines) and 1135 (Emissions of Oxides of Nitrogen from Electricity Generating Facilities) apply to RECLAIM and non-RECLAIM facilities. Both rules include more stringent NOx emission limits to reflect current BARCT and provide implementation timeframes to facilitate the transition of the NOx RECLAIM program to a command-and-control regulatory structure. Amendments of Rule 1146 series (1146, 1146.1, and 1146.2) update the NOx emission limits for boilers, heaters, and steam generators covered under these rules. The revised NOx emission limits represent BARCT and apply to RECLAIM and non-RECLAIM facilities. The implementation of all these rule amendments (Rules 1110.2, 1117, 1134, 1135, and 1146 series) will result in approximately 5.7 tpd of NOx reductions over the implementation schedule specified in these rules.

The 2016 AQMP also includes Facility-Based Mobile Source Measures covering marine ports (MOB-01), railyards (MOB-02), warehouse/distribution centers (MOB-03), commercial airports (MOB-04), and new development and redevelopment projects (EGM-01). These measures are intended to help achieve the emission reductions attributed to CARB's Further Deployment of Cleaner Technology measures by reducing emissions from these facilities through South Coast AQMD actions. In May 2018, the South Coast AQMD Governing Board directed staff to pursue various approaches for reducing emissions from these large indirect sources: a voluntary Memorandum of Understanding (MOU) approach with marine ports and commercial airports, and regulatory approaches for warehouses/distribution centers, railyards and new developments and re-development projects. In December 2019, the Facility-Based Mobile Source Control Measure for Commercial Airports (in the form of MOUs with the five commercial airports) was adopted with an expected reduction of 0.52 tpd of NOx emissions in 2023. This measure implements the 2016 AQMP Control Measure MOB-04, Emission Reductions at Commercial Airports and applies to Los Angeles International Airport, John Wayne Airport, Hollywood Burbank Airport, Ontario International Airport, and Long Beach Airport.

Additional NOx emission reductions are anticipated from continued implementation of existing incentive programs with future funding. Finally, additional reductions are anticipated from deployment of Metrolink's Tier 4 locomotives, which were not included in the 2016 AQMP emissions inventory. South Coast AQMD Rule 445 Wood-Burning Devices was amended in June 2020 to implement the backstop Contingency Control Measure BCM-09 in the 2016 AQMP and to address the CAA contingency measure requirements for the PM2.5 standards. The 2020 amendments extended the No-Burn day requirement Basin-wide when the daily PM2.5 air quality is forecast to exceed 30 μ g/m³ in any source receptor area, providing additional emission reduction benefits beyond those incorporated in the baseline reductions from this source category. In addition, the No-Burn day thresholds will automatically be lowered upon the EPA's finding of failure to fulfill specific requirements as set forth in 40 CFR § 51.1014(a). The 2020 amendments of Rule 445 provide additional emission reductions in PM2.5 in 2020 and beyond.

Source	ules and Programs Adopted or Amended by Rule No – Rule Title	Adoption	Implementation	VOC	NOx	PM	2016 AQMP
		Date	End Date	Reductions	Reductions	Reductions	Control
				(tons per day)	(tons per day)	(tons per day)	Measure
Stationary	Rule 1113 – Architectural Coatings	2/5/2016	2019	0.88			CTS-01*
		(Amended)					
Stationary	Rule 1168 – Adhesive and Sealant Applications	10/6/2017	2023	1.38			CTS-01
		(Amended)					
Stationary	Rule 1135 – Emissions of Oxides of Nitrogen from	11/2/2018	2024		1.7		CMB-01;
	Electricity Generating Facilities	(Amended)					CMB-05
Stationary	Rule 1146 – Emissions of Oxides of Nitrogen from	12/7/2018	2023		0.27		CMB-01;
	Industrial, Institutional, and Commercial Boilers,	(Amended)	(RECLAIM) /		(RECLAIM) /		CMB-05
	Steam Generators, and Process Heaters		2033 (Non-		0.04 (Non-		
Stationary	Rule 1146.1 – Emissions of Oxides of Nitrogen		RECLAIM)		RECLAIM)		
	from Small Industrial, Institutional, and						
	Commercial Boilers, Steam Generators, and						
	Process Heaters						
Stationary	Rule 1146.2 – Emissions of Oxides of Nitrogen						
	from Large Water Heaters and Small Boilers and						
	Process Heaters						
Stationary	Rule 1118.1 – Control of Emissions from Non-	1/4/2019	2025	0.014	0.18		CMB-03
	Refinery Flares	(Adopted)					
Stationary	Rule 1134 – Emissions of Oxides of Nitrogen from	4/5/2019	2026		2.8		CMB-01;
	Stationary Gas Turbines	(Amended)					CMB-05
Stationary	Rule 1110.2 – Emissions from Gaseous- and	11/1/2019	2023		0.29		CMB-05;
	Liquid-Fueled Engines	(Amended)					CMB-01
Stationary	Rule 1117 – Emissions from Container Glass	6/5/2020	2023		0.57		CMB-05
	Melting and Sodium Silicate Furnaces	(Amended)					
Stationary	Rule 445 – Wood-Burning Devices	6/5/2020				0.070**	BCM-09
		(Amended)					
Mobile	Facility-Based Mobile Source Measure for	12/6/2019	2023		0.52		MOB-04
	Commercial Airports						

TABLE 4-1

Rules and Programs Adopted or Amended by South Coast AQMD since 2016 AQMP (January 2016 to August 2020)

* 2012 AQMP Control Measure

** Up to 0.27 tons per daytpd when all contingency measures are triggered

CARB Key Mobile Source Regulations and Programs Providing Emission Reductions in Future Baseline Emissions

Given the severity of California's air quality challenges and the need for ongoing emission reductions, CARB has implemented the most comprehensive mobile source emissions control program in the nation. CARB's comprehensive program relies on four fundamental approaches:

- Stringent emissions standards that minimize emissions from new vehicles and equipment;
- In-use programs that target the existing fleet and require the use of the cleanest vehicles and emissions control technologies;
- Cleaner fuels that minimize emissions during combustion; and
- Incentive programs that remove older, dirtier vehicles and equipment and replace those vehicles with the cleanest technologies.

This multi-faceted approach has spurred the development of increasingly cleaner technologies and fuels and achieved significant emission reductions across all mobile source sectors that go far beyond national programs or programs in other states. These efforts extend back to the first mobile source regulations adopted in the 1960s, and pre-date the federal CAA of 1970, which established the basic national framework for controlling air pollution. In recognition of the pioneering nature of CARB's efforts, the CAA provides California unique authority to regulate mobile sources more stringently than the federal government by providing a waiver of preemption for its new vehicle emission standards under Section 209(b). This waiver provision preserves a pivotal role for California in the control of emissions from new motor vehicles, recognizing that California serves as a laboratory for setting motor vehicle emission standards. Since then, CARB has consistently sought and obtained waivers and authorizations for its new motor vehicle and off-road regulations. CARB's history of progressively strengthening standards as technology advances, coupled with the waiver process requirements, ensures that California's regulations remain the most stringent in the nation. A list of regulatory actions CARB has taken since 1985 is provided at the end of this analysis to highlight the scope of CARB's actions to reduce mobile source emissions.

Since 2000, CARB adopted numerous regulations aimed at reducing exposure to diesel PM and NOx. These regulations are aimed at freight transport sources such as heavy-duty diesel trucks, transportation sources such as passenger cars and buses, and off-road sources such as large construction equipment. Phased implementation of these regulations will produce increasing emission reduction benefits through 2023 and beyond, as the regulated fleets are retrofitted, and as older and dirtier portions of the fleets are replaced with newer and cleaner models at an accelerated pace.

Further, CARB and South Coast AQMD staff work closely on identifying and distributing incentive funds to accelerate cleanup of engines. Key incentive programs include: Low Carbon Transportation, Air Quality Improvement Program, Volkswagen Mitigation Trust, Community Air Protection, Carl Moyer Program, Goods Movement Program, and Funding Agricultural Replacement Measures for Emission Reductions (FARMER). These incentive-based programs work in tandem with regulations to accelerate deployment of cleaner technology.

I) Light-Duty Vehicles

NOx emissions from light-duty vehicles and key programs contributing to those reductions in the Basin have been reduced significantly since 1990 and will continue to go down through 2023 due to the benefits of CARB's longstanding light-duty mobile source program. Key light-duty programs include the Advanced Clean Cars program (ACC), On-Board Diagnostics (OBD), Reformulated Gasoline (RFG), Incentive Programs, and the Enhanced Smog Check Program.

Since setting the nation's first motor vehicle exhaust emission standards in 1966 that led to the first pollution controls, California has dramatically tightened emission standards for light-duty vehicles. California is unique in that it is the only state authorized under the Clean Air Act to set more stringent mobile source standards than the federal standards. Through CARB regulations, today's new cars pollute 99 percent less than their predecessors did thirty years ago. In 1970, CARB required auto manufacturers to meet the first standards to control NOx emissions along with hydrocarbon emissions. The simultaneous control of emissions from motor vehicles and fuels led to the use of cleaner-burning RFG that has removed the emissions equivalent of 3.5 million vehicles from California's roads. Since CARB first adopted it in 1990, the Low-Emission Vehicle Programs (LEV and LEV II) and Zero-Emission Vehicle (ZEV) Program have resulted in the production and sales of hundreds of thousands of ZEVs in California.

i. Advanced Clean Cars

CARB's groundbreaking ACC program is now providing the next generation of emission reductions in California and ushering in a new zero emission passenger transportation system. The success of these programs is evident: California is the world's largest market for ZEVs, with over 21 models available today, and a wide variety are now available at lower price points, attracting new consumers. As of October 2019, Californians drive nearly 50 percent of all ZEVs on the road in the United States, while the U.S. makes up about half of the world market. This movement towards commercialization of advanced clean cars has occurred due to CARB's ZEV regulation, part of ACC, which affects passenger cars and light-duty trucks.

CARB's ACC Program, approved in January 2012, is a pioneering approach of a 'package' of regulations that - although separate in construction - are related in terms of the synergy developed to address both ambient air quality needs and climate change. The ACC program combines the control of smog, soot causing pollutants and greenhouse gas emissions into a single coordinated

package of requirements for model years 2015 through 2025. The program assures the development of environmentally superior cars that will continue to deliver the performance, utility, and safety vehicle owners have come to expect.

The ACC program approved by CARB in January 2012 also included amendments affecting the current ZEV regulation through the 2017 model year in order to enable manufacturers to successfully meet 2018 and subsequent model year requirements. These ZEV amendments are intended to achieve commercialization through simplifying the regulation and pushing technology to higher volume production in order to achieve cost reductions. The ACC Program benefits will increase over time as new cleaner cars enter the fleet displacing older and dirtier vehicles. However, in 2019, the federal government finalized Part 1 of the Safer Affordable Fuel-Efficient (SAFE) Vehicles Rule, which revoked California's authority to set more stringent greenhouse gas (GHG) and zero emission vehicle (ZEV) requirements for light duty vehicles. In 2020, Part 2 of that rule was finalized, rolling back previously adopted vehicle standards. These rules threaten the ACC Program and clean air quality progress made in California.

ii. On Board Diagnostics

California's first OBD regulation required manufacturers to monitor some of the emission control components on vehicles starting with the 1988 model year. In 1989, CARB adopted OBD II, which required 1996 and subsequent model year passenger cars, light-duty trucks, and medium-duty vehicles and engines to be equipped with second generation OBD systems. OBD systems are designed to identify when a vehicle's emission control systems or other emission-related computer-controlled components are malfunctioning, causing emissions to be elevated above the vehicle manufacturer's specifications. CARB subsequently strengthened OBD II requirements and added OBD II specific enforcement requirements for 2004 and subsequent model year passenger cars, light-duty trucks, and medium-duty vehicles and engines.

iii. <u>Reformulated Gasoline</u>

Since 1996, CARB has been regulating the formulation of gasoline resulting in California gasoline being the cleanest in the world. California's cleaner-burning gasoline regulation is one of the cornerstones of the State's efforts to reduce air pollution and cancer risk. RFG is fuel that meets specifications and requirements established by CARB. The specifications reduced motor vehicle toxics by about 40 percent and reactive organic gases by about 15 percent. The results from cleaning up fuel can have an immediate impact as soon as it is sold in the State. Vehicle manufacturers design low-emission emission vehicles to take full advantage of cleaner-burning gasoline properties.

iv. Incentive Programs

There are a number of different incentive programs focusing on light-duty vehicles that produce extra emission reductions beyond traditional regulations. The incentive programs work in two ways, encouraging the retirement of dirty older cars and encouraging the purchase of a cleaner vehicle.

Voluntary accelerated vehicle retirement or "car scrap" programs provide monetary incentives to vehicle owners to retire older, more polluting vehicles. The purpose of these programs is to reduce fleet emissions by accelerating the turnover of the existing fleet and subsequent replacement with newer, cleaner vehicles. Both State and local vehicle retirement programs are available.

California's voluntary vehicle retirement program is administered by the Bureau of Automotive Repair (BAR) and provides \$1,000 per vehicle and \$1,500 for low-income consumers for unwanted vehicles that have either failed or passed their last Smog Check Test and that meet certain eligibility guidelines. This program is referred to as the Consumer Assistance Program.

In recent years, the California Legislature has allocated significant funding increases towards incentive-based programs. In fiscal year 2019-20, the Clean Vehicle Rebate Project (CVRP) was allocated \$238 million. CVRP is designed to offer vehicle rebates on a first-come, first-serve basis for light-duty ZEVs, plug-in hybrid electric vehicles, and zero-emission motorcycles. Through March 2019, CVRP has provided rebates for nearly 320,000 vehicles at a total of just over \$720 million since the project's launch in 2010.

Clean Cars 4 All (formerly known as the Enhanced Fleet Modernization Program Plus-Up Pilot Project) provides incentives for lower-income consumers living in and near disadvantaged communities who scrap their old vehicles and purchase new or used hybrid, plug-in hybrid, or zero-emission vehicle replacement vehicles. Since fiscal year 2014–2015, CARB has allocated \$112 million for Clean Cars 4 All.

v. <u>California Enhanced Smog Check Program</u>

BAR is the State agency charged with administration and implementation of the Smog Check Program. The Smog Check Program is designed to reduce air pollution from California registered vehicles by requiring periodic inspections for emission-control system problems, and by requiring repairs for any problems found. In 1998, the Enhanced Smog Check program began in which Smog Check stations relied on the BAR-97 Emissions Inspection System (EIS) to test tailpipe emissions with either a Two-Speed Idle (TSI) or Acceleration Simulation Mode (ASM) test depending on where the vehicle was registered. For instance, vehicles registered in urbanized areas received an ASM test, while vehicles in rural areas or received a TSI test.

In 2009, the following requirements were added in to improve and enhance the Smog Check Program, making it more inclusive of motor vehicles and effective on smog reductions:

- Low pressure evaporative test;
- More stringent pass/fail cutpoints;
- Visible smoke test; and
- Inspection of light- and medium-duty diesel vehicles.

The next major change <u>to the program</u> was due to AB 2289, adopted in October 2010, a <u>2010</u> new law restructuring California's Smog Check Program, streamlining and strengthening inspections, increasing penalties for misconduct, and reducing costs to motorists. This new law sponsored by CARB and BAR, promised faster and less expensive Smog Check inspections by talking advantage of OBD software installed on all vehicles since 2000. Thise new law also directs vehicles without this equipment to high-performing stations, helping to ensure that these cars comply with current emission standards. This program will reduce consumer costs by having stations take advantage of diagnostic software that monitors pollution-reduction components and tailpipe emissions. Beginning mid-2013, testing of passenger vehicles using OBD testing was required on all passenger vehicles model years 2000 or newer.

II) Heavy-Duty Trucks

NOx emissions from heavy-duty vehicles and key programs contributing to those reductions in the Basin have decreased significantly since 1990 and will continue to decrease through 2023 due to the benefits of CARB's long-standing heavy-duty mobile source program. Key programs include Heavy-Duty Engine Standards, Clean Diesel Fuel, the Truck and Bus Regulation and Incentive Programs.

i. <u>Heavy-Duty Engine Standards</u>

Since 1990, heavy-duty engine NOx emission standards have become dramatically more stringent, dropping from 6 grams per brake horsepower-hour (g/bhp-hr) in 1990 down to the current 0.2 g/bhp-hr standard, which took effect in 2010. In addition to mandatory NOx standards, there have been several generations of optional lower NOx standards put in place over the past 15 years. Most recently in 2015, engine manufacturers can certify in California to three optional NOx emission standards of 0.1 g/bhp-hr, 0.05 g/bhp-hr, and 0.02 g/bhp-hr (i.e., 50 percent, 75 percent, and 90 percent lower than the current mandatory standard of 0.2 g/bhp-hr). The optional standards allow local air districts and CARB to preferentially provide incentive funding to buyers of cleaner trucks, to encourage the development of cleaner engines.

ii. <u>Clean Diesel Fuel</u>

Since 1993, CARB has required that diesel fuel have a limit on the aromatic hydrocarbon content and sulfur content of the fuel. Diesel powered vehicles account for a disproportionate amount of

the diesel PM, which is considered a toxic air contaminant. In 2006, CARB required a low-sulfur diesel fuel to be used not only by on-road diesel vehicles but also for off-road engines. The diesel fuel regulation allows alternative diesel formulations as long as emission reductions are equivalent to the CARB formulation.

iii. <u>Cleaner In-Use Heavy-Duty Trucks (Truck and Bus Regulation)</u>

The Truck and Bus Regulation was first adopted in December 2008. This rule represents a multiyear effort to turn over the legacy fleet of engines and replace them with the cleanest technology available. In December 2010, CARB revised specific provisions of the in-use heavy-duty truck rule, in recognition of the deep economic effects of the recession on businesses and the corresponding decline in emissions.

Starting in 2012, the Truck and Bus Regulation phases in requirements applicable to an increasingly larger percentage of the truck and bus fleet over time, so that by 2023 nearly all older vehicles will be upgraded to have exhaust emissions meeting 2010 model year engine emissions levels while continuing to lower NOx levels through 2023. The regulation applies to nearly all diesel-fueled trucks and buses with a GVWR greater than 14,000 pounds that are privately or federally owned, including on-road and off-road agricultural yard goats, and privately and publicly owned school buses. Moreover, the regulation applies to any person, business, school district, or federal government agency that owns, operates, leases or rents affected vehicles. The regulation also establishes requirements for any in-state or out-of-state motor carrier, California-based broker, or any California resident who directs or dispatches vehicles subject to the regulation. Finally, California sellers of a vehicle subject to the regulation would have to disclose the regulation's potential applicability to buyers of the vehicles. Approximately 170,000 businesses in nearly all industry sectors in California, and almost a million vehicles that operate on California roads each year are affected. Some common industry sectors that operate vehicles subject to the regulation include: for-hire transportation, construction, manufacturing, retail and wholesale trade, vehicle leasing and rental, bus lines, and agriculture.

In 2017, California passed legislation ensuring compliance with the Truck and Bus Regulation through the California Department of Motor Vehicles (DMV) vehicle registration program. Starting January 1, 2020, DMV will verify compliance to ensure that vehicles subject to the Truck and Bus Regulation meet the requirements prior to obtaining DMV vehicle registration. The law requires the DMV to deny registration for any vehicle that is non-compliant or has not reported to CARB as compliant or exempt from the Truck and Bus Regulation.

CARB compliance assistance and outreach activities that are key in support of the Truck and Bus Regulation include:

• The Truck Regulations Upload and Compliance Reporting System, an online reporting tool developed and maintained by CARB staff;

- The Truck and Bus regulation's fleet calculator, a tool designed to assist fleet owners in evaluating various compliance strategies;
- Targeted training sessions all over the State; and
- Out-of-state training sessions conducted by a contractor.

CARB staff also develops regulatory assistance tools, conducts and coordinates compliance assistance and outreach activities, administers incentive programs, and actively enforces the entire suite of regulations. Accordingly, CARB's approach to ensuring compliance is based on a comprehensive outreach and education effort.

iv. Incentive Programs

There are a number of different incentive programs focusing on heavy-duty vehicles that produce extra emission reductions beyond traditional regulations. The incentive programs encourage the purchase of cleaner trucks.

Several State and local incentive funding pools have been used historically, and remain available, to fund the accelerated turnover of on-road heavy-duty vehicles. Since the Carl Moyer Memorial Air Quality Standards Attainment Program (Moyer Program) began in 1998 nearly \$1 billion in Moyer Program incentive grants have been used to clean up over 60,000 older engines in California. This has reduced NOx and ROG emissions by more than 183,000 tons, and particulate matter by more than 6,700 tons statewide.

Beginning in 2008, the Goods Movement Emission Reduction Program funded by Proposition 1B has funded cleaner trucks for the region's transportation corridors; the final increment of funds will implement projects through 2020.

The California Legislature has recently allocated significant funding increases towards heavy-duty vehicle incentive-based programs. The Hybrid and Zero-Emission Truck and Bus Voucher Incentive Project (HVIP) is the cornerstone of advanced technology heavy-duty incentives, providing funding since 2010 to support the long-term transition to zero-emission vehicles in the heavy-duty market. Since its inception in 2009, HVIP has been allocated over \$447 million. HVIP has supported the purchase of 2,559 zero-emission trucks and buses, 2,631 hybrid trucks, 2,068 low NOx engines, and 195 trucks with electric power take off systems by California fleets through June 30, 2019.

CARB has also administered a Truck Loan Assistance Program since 2009. As of June 30, 2019, about \$113.2 million in Truck Loan Assistance Program funding has been expended to provide about \$1.5 billion in financing to small-business truckers for the purchase of approximately 26,000 cleaner trucks, exhaust retrofits, and trailers throughout California.

III) Off-Road Sources

Off-road sources encompass equipment powered by an engine that does not operate on the road. Sources vary from ships to lawn and garden equipment and for example, include sources like locomotives, aircraft, tractors, harbor craft, off-road recreational vehicles, construction equipment, forklifts, and cargo handling equipment.

NOx emissions from off-road equipment and key programs contributing to those reductions have decreased significantly in the Basin since 1990 and will continue to decrease through 2023 due to the benefits of CARB's and U.S. EPA long-standing programs. Key programs include Off-Road Engine Standards, Locomotive Engine Standards, Clean Diesel Fuel, Cleaner In-Use Off-Road Regulation and In-Use Large Spark Ignition (LSI) Fleet Regulation.

i. <u>Off-Road Engine Standards</u>

The Clean Air Act preempts states, including California, from adopting requirements for new off-road engines less than 175 HP used in farm or construction equipment. California may adopt emission standards for in-use off-road engines pursuant to Section 209(e)(2), but must receive authorization from U.S. EPA before it may enforce the adopted standards.

CARB first approved regulations to control exhaust emissions from small off-road engines (SORE) such as lawn and garden equipment in December 1990 with amendments in 1998, 2003, 2010, 2011, and 2016. These regulations were implemented through three tiers of progressively more stringent exhaust emission standards that were phased in between 1995 and 2008.

Manufacturers of forklift engines are subject to new engine standards for both diesel and large spark ignition (LSI) engines. Off-road diesel engines were first subject to engine standards and durability requirements in 1996 while the most recent Tier 4 Final emission standards were phased in starting in 2013. Tier 4 emission standards are based on the use of advanced after-treatment technologies such as diesel particulate filters and selective catalytic reduction. LSI engines have been subject to new engine standards that include both criteria pollutant and durability requirements since 2001 with the cleanest requirements phased-in starting in 2010.

ii. Locomotive Engine Standards

The CAA and the U.S. EPA national locomotive regulations expressly preempt states and local governments from adopting or enforcing "any standard or other requirement relating to the control of emissions from new locomotives and new engines used in locomotives" (U.S. EPA interpreted new engines in locomotives to mean remanufactured engines, as well). U.S. EPA has approved two sets of national locomotive emission regulations (1998 and 2008). In 1998, U.S. EPA approved the initial set of national locomotive emission regulations. These regulations primarily emphasized NOx reductions through Tier 0, 1, and 2 emission standards. Tier 2 NOx emission

standards reduced older uncontrolled locomotive NOx emissions by up to 60 percent, from 13.2 to 5.5 g/bhp-hr.

In 2008, U.S. EPA approved a second set of national locomotive regulations. Older locomotives <u>are required to meet more stringent particulate matter (PM) emission standards</u> upon remanufacture, <u>are required to meet more stringent particulate matter (PM) emission standards</u> which are about 50 percent cleaner than Tier 0–2 PM emission standards. U.S. EPA refers to the PM locomotive remanufacture emission standards as Tier 0+, Tier 1+, and Tier 2+. The new Tier 3 PM emission standard (0.1 g/bhp-hr), for model years 2012-2014, is the same as the Tier 2+ remanufacture PM emission standard. The 2008 regulations also included new Tier 4 (2015 and later model years) locomotive NOx and PM emission standards. The U.S. EPA Tier 4 NOx and PM emission standards further reduced emissions by approximately 95 percent from uncontrolled levels.

In April 2017, CARB petitioned U.S. EPA for rulemaking, seeking the amendment of emission standards for newly built locomotives and locomotive engines and lower emission standards for remanufactured locomotives and locomotive engines. The petition asks U.S. EPA to update its standards to take effect for remanufactured locomotives in 2023 and for newly built locomotives in 2025. The new emission standards would provide critical criteria pollutant reductions, particularly in the disadvantaged communities that surround railyards.

iii. <u>Clean Diesel Fuel</u>

Since 1993, CARB has required that diesel fuel have a limit on the aromatic hydrocarbon content and sulfur content of the fuel. Diesel powered vehicles account for a disproportionate amount of the diesel particulate matter which is considered a toxic air contaminant. In 2006, CARB required a low-sulfur diesel fuel to be used not only by on-road diesel vehicles but also for off-road engines. The diesel fuel regulation allows alternative diesel formulations as long as emission reductions are equivalent to the CARB formulation.

iv. <u>*Cleaner In-Use Off-Road Equipment (Off-Road Regulation)*</u>

The Off-Road Regulation which was first approved in 2007 and subsequently amended in 2010 in light of the impacts of the economic recession. These off-road vehicles are used in construction, manufacturing, the rental industry, road maintenance, airport ground support and landscaping. In December 2011, the Off-Road Regulation was modified to include on-road trucks with two diesel engines.

The Off-Road Regulation will significantly reduce emissions of diesel PM and NOx through 2023 from the over 150,000 in-use off-road diesel vehicles that operate in California. The regulation affects dozens of vehicle types used in thousands of fleets by requiring owners to modernize their

fleets by replacing older engines or vehicles with newer, cleaner models, retiring older vehicles or using them less often, or by applying retrofit exhaust controls.

The Off-Road Regulation imposes idling limits on off-road diesel vehicles, requires a written idling policy, and requires a disclosure when selling vehicles. The regulation also requires that all vehicles be reported to CARB and labeled, restricts the addition of older vehicles into fleets, and requires fleets to reduce their emissions by retiring, replacing, or repowering older engines, or installing verified exhaust retrofits. The requirements and compliance dates of the Off-Road Regulation vary by fleet size.

Fleets are subject to increasingly stringent restrictions on adding older vehicles. The regulation also sets performance requirements. While the regulation has many specific provisions, in general by each compliance deadline, a fleet must demonstrate that it has either met the fleet average target for that year, or has completed the Best Available Control Technology requirements. The performance requirements of the Off-Road Regulation were phased in from January 1, 2014 through January 1, 2019.

Compliance assistance and outreach activities in support of the Off-Road Regulation include the following activities.

The Diesel Off-road On-line Reporting System, an online reporting tool developed and maintained by CARB staff.

The Diesel Hotline (866-6DIESEL), which provides the regulated public with questions about the regulations and access to CARB staff. Staff is able to respond to questions in English, Spanish and Punjabi.

The Off-road Listserv, providing equipment owners and dealerships with timely announcement of regulatory changes, regulatory assistance documents, and reminders for deadlines.

v. <u>LSI In-Use Fleet Regulation</u>

Forklift fleets can be subject to either the LSI fleet regulation, if fueled by gasoline or propane, or the off-road diesel fleet regulation. Both regulations require fleets to retire, repower, or replace higher-emitting equipment in order to maintain fleet average standards. The LSI fleet regulation was originally adopted in 2007 with requirements beginning in 2009. While the LSI fleet regulation applies to forklifts, tow tractors, sweeper/scrubbers, and airport ground support equipment, it maintains a separate fleet average requirement specifically for forklifts. The LSI fleet regulation requires fleets with four or more LSI forklifts to meet fleet average emission standards.

vi. Incentive Programs

There are a number of different incentive programs focusing on off-road mobile sources that increase the penetration of cleaner technologies into the market. The incentive programs encourage the purchase of cleaner diesel engines.

The Clean Off-Road Equipment Voucher Incentive Project (CORE) is a voucher project similar to HVIP, but for advanced technology off-road equipment. The fiscal year 2017–2018 Funding Plan allocated \$40 million to support zero-emission freight equipment through CORE. CARB launched CORE at the end of 2019.

California's agricultural industry consists of approximately 77,500 farms and ranches, providing over 400 different commodities, making agriculture one of the State's most diverse industries. In recognition of the strong need and this industry's dedication to reducing their emissions, the State Legislature has allocated over \$330 million towards the FARMER Program since 2017. CARB staff developed the FARMER Program to meet the State Legislature's objectives and help meet the State's criteria, toxic, and greenhouse gas emission reduction goals. As of September 30, 2019, the FARMER Program has spent \$97 million on over 2,500 pieces of agricultural equipment and will reduce 250 tons of PM2.5 and 4,200 tons of NOx over the lifetime of the projects.

A complete listing of CARB's existing regulations and the adoption dates are provided in Appendix III.

CARB Recent Regulations Adopted But Not Yet Reflected in the Inventory

Recent regulations have been adopted for on-road and off-road mobile sources since the release of the 2016 AQMP. The emissions inventory and attainment demonstration included in this Plan reflect all on-road regulations incorporated in EMFAC 2017 and off-road regulations included in the 2016 AQMP. While the emissions benefits from these newly adopted programs are not yet reflected in the base or future inventories, the emissions reductions will support monitored attainment of the 24-hour PM2.5 standard in the Basin. These programs are listed below.

- Amendments to California's Heavy-Duty Vehicle Inspection Program (HDVIP) and Periodic Smoke Inspection Program (PSIP) The HDVIP and PSIP amendments lower opacity limits for on-road heavy-duty vehicles. The amendments provide PM emissions benefits starting in 2019 as vehicles operating with damaged emissions control components and emitting above the proposed opacity limits are repaired or replaced.
- Innovative Clean Transit The Innovative Clean Transit (ICT) Regulation seeks to transition buses in California to zero-emission by 2040. The ICT regulation requires California transit agencies to gradually transition their buses to zero-emission technologies beginning with a requirement that only zero emission buses can be purchased starting in 2029. The ICT regulation is structured to allow transit agencies to take advantage of

incentive programs by acting early and, also implementing plans that are best suited to their unique situation.

- Zero-Emission Airport Shuttle Bus The Zero-Emission Airport Shuttle Regulation (Shuttle Regulation) will transition combustion-powered vehicles that serve California's commercial airports to zero-emission vehicles (ZEVs). Specifically, the Shuttle Regulation requires fixed route airport shuttles serving California's 13 largest airports to transition to 100 percent ZEVs by 2035. The Shuttle Regulation applies to public and private fleets, including operators of parking facilities, rental car agencies, and hotels.
- The Advanced Clean Truck (ACT) regulation adopted by the Board on June 25, 2020 will accelerate the widespread adoption of zero-emission vehicles (ZEVs) in the medium-and heavy-duty truck sector and reduce the amount of harmful emissions generated from on-road mobile sources. The ACT regulation requires truck manufacturers to sell increasing numbers of zero-emission trucks (ZEVs) in California annually. Medium- and heavy-duty vehicle manufacturers must produce and sell ZEVs beginning with the 2024 model year with increasing sales annually through the 2035 model year when 55 percent of annual Class 2b-3 vehicle sales, including pickup trucks, must be ZEVs, 75 percent of annual Class 4-8 vehicle sales must be ZEVs, and 40 percent of Class 7-8 Tractor sales must be ZEVs.
- Ocean Going Vessels-At Berth The Control Measure for Ocean-Going Vessels at Berth (At Berth Regulation) is designed to achieve added public health and air quality benefits by requiring emission controls at additional ports and terminals, including marine terminals that operate independently from a port or port authority, and vessels not covered by the previous ocean-going vessel regulation.
- Omnibus Low-NOx Regulation The Heavy-Duty Engine and Vehicle Omnibus Regulation (Omnibus Regulation) establishes new exhaust emission standards, test procedures, and other emission-related requirements for 2024 and subsequent model year California-certified on-road heavy-duty engines. The Omnibus Regulation implements two measures included within CARB's 2016 State Strategy for the State Implementation Plan: a "Low-NOx Engine Standard" which will significantly reduce NOx emissions from new engines during certification; and a "Lower In Use Emission Performance Level," which will ensure in-use heavy-duty vehicles continue to control emissions throughout their useful lives.

As described above, there are several on-going and new programs that will provide significant reductions of NOx and PM2.5 between now and 2023 and beyond 2023. Most notably, of the already approved regulations, are the Truck and Bus regulation and the Off-Road regulation. In addition to these approved regulations, the Board is considering measures that will provide further reductions in 2023.

5. FUTURE AIR QUALITY

Introduction

This chapter presents projected future PM2.5 air quality and demonstrates attainment of the 2006 24-hour PM2.5 standard for the South Coast Air Basin (Basin) in 2023, one year earlier than the statutory attainment year. Future attainment status is generally assessed through the modeled attainment test; however, Compton cannot demonstrate attainment through the traditional modeling approach due to an anomalous baseline design value (see Chapter 2). Therefore, a hybrid approach, combining chemical transport modeling and a suite of supplemental analyses, is used in the current attainment demonstration. This chapter describes the Relative Response Factor (RRF) approach to predict future air quality, the 5-year weighted PM2.5 design values used in the attainment demonstration, the PM2.5 chemical species fractions included in the RRF approach, future PM2.5 concentrations in the Basin, the supplemental weight of evidence approach to demonstrate attainment in Compton, and the unmonitored area analysis.

PM2.5 Modeling Approach

In this attainment demonstration, 2018 is used as the base year from which future design values are projected. 2023 is projected to be the new attainment year of the 2006 24-hour PM2.5 standard for the Basin. The PM2.5 modeling employs the same approach as described in the 2016 AQMP attainment demonstrations except for updates in the modeling platform, input databases, and emissions inventory. Future year design values are determined using site-specific quarterly-averaged RRFs, which are calculated for the following PM2.5 components: ammonium, nitrate, sulfate, organic carbon, elemental carbon, crustal, salt, and particle-bound water. The RRFs are then applied to the baseline 5-year weighted PM2.5 design values per the U.S. EPA guidance (U.S. EPA, 2018).²⁴ A future design value less than or equal to $35.49 \,\mu$ g/m³ attains the NAAQS.

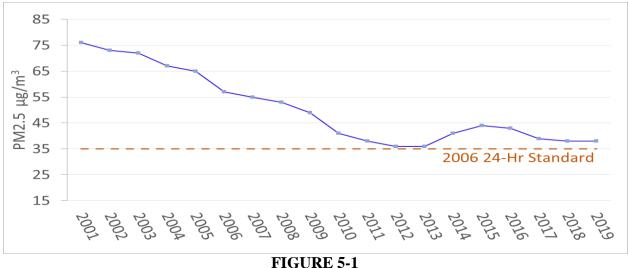
Design Values

The 24-hour PM2.5 design value is defined as the three-year average of the 98th percentile of all 24-hour concentrations sampled by Federal Reference Method (FRM) at a monitoring site. Sites with everyday sampling frequency use the 8th highest value, sites with every 3rd day sampling frequency use the 3rd highest value, and sites with every 6th day sampling frequency use the 2nd highest value as the 98th percentile.

As shown in Figure 5-1, the Basin's 24-hour PM2.5 design values have decreased significantly over the last 20 years due to the implementation of regulations by South Coast AQMD and CARB. However, the rate of decrease in the 24-hour design value has slowed or reversed in recent years despite continuing reductions of PM2.5 and its precursor emissions. This was largely due to

²⁴ U.S. EPA, (2018). Modeling Guidance for Demonstrating Air Quality Goals for Ozone, PM2.5, and Regional Haze. <u>https://www3.epa.gov/ttn/scram/guidance/guide/O3-PM-RH-Modeling_Guidance-2018.pdf.</u>

adverse meteorology such as persistent drought, which lasted for several years. The design value for 2001 was 76 μ g/m³ while the 2019 design value (based on 2017-2019 data) was 38 μ g/m³. In 2019, the Basin maximum 98th percentile was 36.2 μ g/m³ at Mira Loma.



South Coast Air Basin 24-Hour Design Values

The U.S. EPA guidance (U.S. EPA, 2018)²⁵ recommends the use of multiple year averages of design values to dampen the effects of single year anomalies due to factors such meteorological variability or radical changes in the local emissions profile. Consistent with this guidance, the attainment demonstration in this Plan relies on the 2015-2019 five-year weighted design value, which includes 2018, the base year selected for the emissions inventory, meteorology and chemical transport modeling. Table 5-1 provides the five-year weighted 24-hour average PM2.5 design values for all the sites that have valid design values during the 5-year period. The design values in Table 5-1 would not include the PM2.5 data if they were flagged by South Coast AQMD as an exceptional event and approved by the U.S. EPA. However, since there was no PM2.5 data during the five-year period which was flagged as an exceptional event, the design values in Table 5-1 include all valid measurement data collected in the Basin.

Compton and Mira Loma currently exhibit the highest 24-hour PM2.5 design values in the Basin. Historically, Mira Loma was the design site between 2008 and 2017. In 2017, Compton's DV was as high as Mira Loma and Compton continued to have the highest DVs in 2018 and 2019. This was due to the atypically high 98th percentile recorded in Compton in 2017, as indicated in Chapter 2.

²⁵ U.S. EPA, (2018). Modeling Guidance for Demonstrating Air Quality Goals for Ozone, PM2.5, and Regional Haze. <u>https://www3.epa.gov/ttn/scram/guidance/guide/O3-PM-RH-Modeling_Guidance-2018.pdf.</u>

Five-year Weighted 24-hour PM2.5 Design Values (DV) (µg/m ³)					
	2016 AQMP DV Current DV				
Monitoring Site	(weighted average for 2010-2014)	(weighted average for 2015-2019)			
Anaheim	26.0	N/A*			
Azusa	-	26.0			
Big Bear	-	20.3			
Compton	-	38.3			
Fontana	32.7	29.3			
Long Beach – Hudson	-	28.5			
Long Beach – South	-	28.6			
Long Beach – Near Road	-	32.3			
Los Angeles	31.0	30.6			
Mira Loma	36.7	37.3			
Mission Viejo	-	15.8			
Ontario – Near Road	-	34.3			
Pasadena	-	25.1			
Pico Rivera	-	30.9			
Reseda	-	23.7			
Riverside Rubidoux	33.0	31.4			
San Bernardino	-	28.2			

 TABLE 5-1

 ve-year Weighted 24-hour PM2.5 Design Values (DV) (µg/m³)

* Does not meet EPA's data completeness requirement and thus no valid design value exists

PM2.5 Composition

PM2.5 is either directly emitted into the atmosphere (primary particles) or formed through atmospheric chemical reactions from precursor gases (secondary particles). Primary PM2.5 includes road dust, diesel soot, combustion products, and other sources of fine particles. Secondary products, such as sulfates, nitrates, and complex organic carbon compounds, are formed from reactions with oxides of sulfur, oxides of nitrogen, VOCs, and ammonia.

PM2.5 speciation data measured at four Chemical Speciation Network (CSN) sites provide the chemical characterization for evaluation and validation of the CMAQ model predictions. With one site in each county, the four CSN sites are strategically located to represent aerosol characteristics in the four counties in the Basin. Riverside-Rubidoux was traditionally the Basin maximum

location. Fontana and Anaheim experience high concentrations within their respective counties, and the Los Angeles site was intended to capture the characteristics of an emission source area.

For the 24-hour attainment demonstration, the U.S. EPA's guidance (U.S. EPA, 2018) recommends that the determination of species fractions be based on the top 10% of days in each quarter. This results in two days per quarter for the 1-in-6 day CSN data. Figures 5-2 through 5-5 depict the measured PM2.5 chemical composition from the top two PM2.5 concentration days for each quarter for the four CSN sites in the Basin. In general, concentrations in the first or fourth quarter are higher than those in the other quarters and secondary ammonium, nitrate and sulfate often comprise close to half of the total PM2.5 concentrations. Organic carbon (OC), some of which is also secondary in nature, is another significant component. Due to uncertainties in the measurement of OC, the U.S. EPA recommends using the Sulfate, Adjusted Nitrate, Derived Water, Inferred Carbon Hybrid (SANDWICH) method. Figure 5-2 shows the measured PM2.5 composition at Rubidoux and Figure 5-3 presents the composition after application of the SANDWICH method. Details regarding the SANDWICH method, as well as figures for other CSN sites, can be found in Appendix IV.

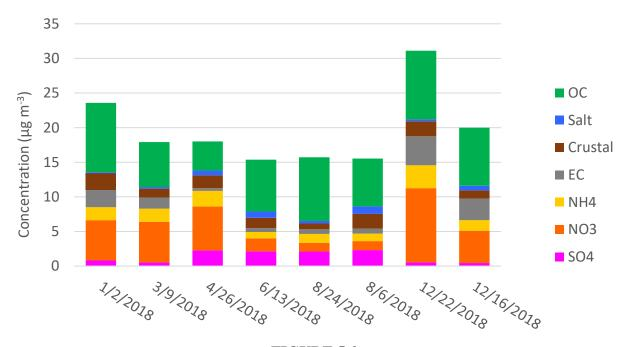


FIGURE 5-2 Rubidoux Quarterly Top Two-Day 24-Hour PM2.5 Mass and Chemical Components Concentrations in 2018

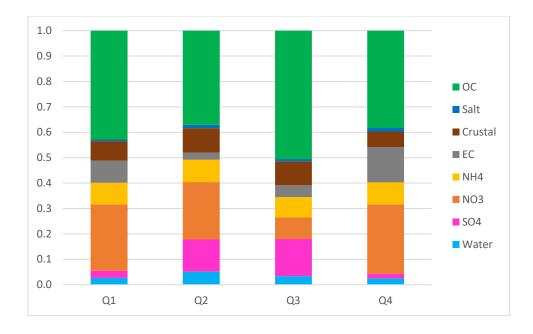


FIGURE 5-3 2018 Rubidoux Top Two-Day Averaged PM2.5 Fraction After SANDWICH

PM2.5 Modeling

The analysis uses 2018 as the baseline year to develop the meteorology and emissions inventory that are used to project future emissions and design values. While the U.S. EPA's guidance recommends to use the center year of the five-year weighted design value as the base year for the modeling and emissions inventory, the guidance states that any one of the five years can be used as the base year. 2018 was chosen to avoid meteorological abnormalities such as severe drought from 2013-2015 and stagnant conditions conducive to poor air quality from 2016-2017. Additionally, 2018 has rich measurement datasets collected during the Multiple Air Toxics Exposure Study V (MATES V), which was conducted during the period of May 2018 to April 2019.

CMAQ 5.0.2 simulations were conducted for 365 days from January 1 to December 31, 2018. The latest available CMAQ model, version 5.3.1 was used as weight of evidence and discussed in Weight of Evidence section of this Chapter. Meteorological inputs were generated using WRF 4.0.3 and biogenic VOC emissions were estimated using MEGANv3. The simulations included 8,760 consecutive hours from which daily 24-hour average PM2.5 concentrations were calculated. The modeling system was applied to 2023 to predict future design values.

A set of RRFs were generated for each future year simulation for the top 10 percent of modeled PM2.5 days based on modeled 24-hour average PM2.5. RRFs were generated for seven species: ammonium (NH4), nitrate (NO3), sulfate (SO4), organic carbon (OC), elemental carbon (EC), sea salts (Salt) and a combined grouping of crustal compounds and metals (Others). Future year

concentrations of the seven species were calculated by applying the model generated quarterly RRFs to the speciated 24-hour PM2.5 measured data based on the eight highest PM2.5 concentrations in each quarter of the five year base period. The speciation fractions used to generate 24-hour speciated PM2.5 values were determined from the "high" days included in Figures 5-2 to 5-5. Particle bound water was determined using a regression model based on simulated concentrations of the ammonium, nitrate and sulfate ions (Frank, 2006). A blank mass of 0.2 μ g/m³ was added to each base and future year simulation. The 32 days in each year (top 8 high PM days per quarter) were then re-ranked based on the sum of all predicted PM species to establish a new 98th percentile concentration each year. A weighted average of the resulting future year 98th percentile concentrations. The 98th percentile value was determined based on the FRM sampling frequency. For example, every day sampling makes the 8th highest day the 98th percentile and every 6th day sampling makes the 2nd highest day the 98th percentile.

Model Performance Evaluation

Model performance was evaluated against corresponding measured PM2.5 mass. Figure 5-10 depicts this comparison for Los Angeles. In general, the model performance is reasonably good, with a tendency to underestimate during summer and overestimate during winter. Statistics for all sites are presented in Table 5-2. Because the U.S. EPA guidance (U.S. EPA, 2018) requires that the model predictions be applied in a relative rather than absolute sense, potential biases present in the model prediction are less likely transferred to future design values.

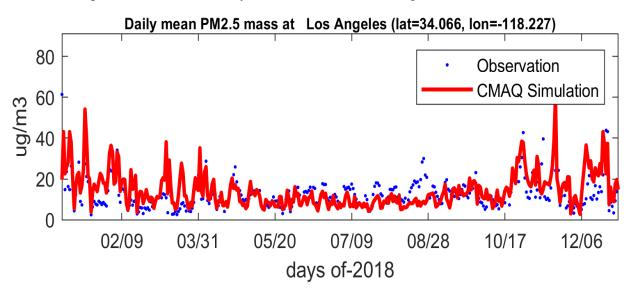


FIGURE 5-10 Time Series Comparison of PM2.5 Observations and Simulated Mass Concentrations at the Los Angeles Monitoring Site

Station	$OBS_AVE^1 (\mu g/m^3)$	$\frac{\text{SIM}_\text{AVE}^2}{(\mu g/m^3)}$	R ³	RMSE ⁴ (µg/m ³)	$\frac{MB^5}{(\mu g/m^3)}$	MAGE ⁶ (µg/m ³)	NMB ⁷ (%)	NME ⁸ (%)
Anaheim	11.437	8.52	0.64	6.698	-2.855	4.553	-25	39.8
Azusa	10.851	9.334	0.42	6.964	-1.656	5.394	-15.3	49.7
Los Angeles	12.918	14.372	0.56	7.9	1.579	5.609	12.2	43.4
Compton	13.299	10.706	0.68	6.867	-2.849	4.989	-21.4	37.5
Fontana	11.125	7.349	0.31	7.452	-4.16	5.57	-37.4	50.1
Long Beach - Hudson	11.486	9.579	0.6	6.784	-2.039	4.65	-17.8	40.5
Long Beach - South	11.572	10.647	0.61	6.653	-0.945	4.604	-8.2	39.8
Mira Loma	14.231	6.8	0.58	10.339	-7.414	7.762	-52.1	54.5
Mission Viejo	8.462	5.46	0.56	5.307	-2.875	4.062	-34	48
Ontario	14.493	9.449	0.58	7.843	-5.012	5.794	-34.6	40
Pasadena	10.278	10.724	0.44	6.326	0.266	4.595	2.6	44.7
Pico Rivera	13.043	9.754	0.6	7.336	-3.288	5.156	-25.2	39.5
Reseda	10.518	6.941	0.4	6.598	-3.597	4.537	-34.2	43.1
Rubidoux	12.539	6.607	0.54	8.392	-5.927	6.41	-47.3	51.1
San Bernardino	11.186	6.868	0.45	6.715	-4.476	5.343	-40	47.8
AVERAGE	11.28	8.26	0.50	6.99	-3.08	5.12	-28.02	45.91

TABLE 5-2 Statistical Comparison of Simulation Results with Observations

¹ Observation average ² Simulation average ³ Coefficient of correlation ⁴ Root Mean Squared Error ⁵ Mean Bias

⁶ Mean Adjusted Gross Error
 ⁷ Normalized Mean Bias

⁸ Normalized Mean Error

PM2.5 Attainment Demonstration (for all sites except Compton)

A CMAQ simulation was conducted for the 2023 baseline emissions scenario to assess the 24-hour PM2.5 future air quality and attainment status in the Basin. Table 5-3 and Figure 5-11 present the PM2.5 design concentrations in 2018 and 2023 based on the modeling analysis. As indicated earlier, attainment in Compton is addressed separately through the supplemental analysis section presented later in this chapter. As indicated in Table 5-3 and Figure 5-11, except for Compton, the highest PM2.5 design concentration is projected to be 34.9 μ g/m³ at Mira Loma. The 2nd and 3rd highest concentrations are projected at the two near-roadway locations – Long Beach Near-Road and Ontario Near-Road, indicating elevated PM2.5 levels along goods movement corridors. The rest of the stations are forecasted to be below 30 μ g/m³, well below the standard. The Basin is anticipated to attain the federal 24-hour PM2.5 standard in 2023 with the baseline emissions scenario indicating that emission reductions from adopted regulations are sufficient to attain the 2006 24-hour PM2.5 standard by 2023.

TABLE 5-3

Station	2018 Base Year	2023 Baseline	
Azusa	26.0	24.6	
Big Bear	20.3	18.2	
Compton	38.3	38.2	
Fontana	29.3	27.9	
Long Beach – Hudson	28.5	28.6	
Long Beach – South	28.6	28.9	
Long Beach – Near Road	32.3	32.5	
Los Angeles	30.6	29.3	
Mira Loma	37.3	34.9	
Mission Viejo	15.8	15.5	
Ontario – Near Road	34.3	31.8	
Pasadena	25.1	23.5	
Pico Rivera	30.9	29.5	
Reseda	23.7	22.3	
Riverside Rubidoux	31.4	29.1	
San Bernardino	28.2	26.4	

24-Hour Average 5-Year Weighted PM2.5 Concentrations ($\mu g/m^3$)

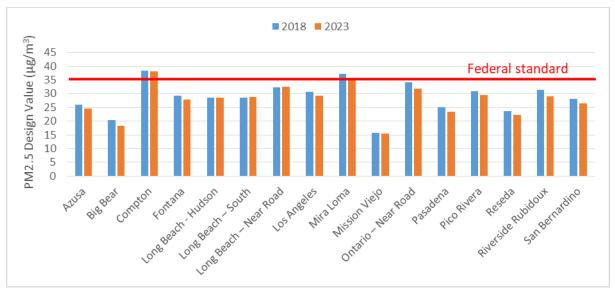


FIGURE 5-11

24-Hour Average PM2.5 Design Concentrations: 2018 Baseline and 2023 Baseline

Unmonitored Area Analysis

The U.S. EPA modeling guidance recommends that the attainment demonstration include a formal analysis to confirm that all grid cells in the modeling domain meet the federal standard. This "unmonitored area analysis" is essential since speciation monitoring is conducted at a limited number of sites in the modeling domain. Variance in the species profiles at selected locations coupled with the differing responses to emissions control scenarios are expected to result in spatially variable impacts to PM2.5 air quality. Based on the unmonitored area analysis conducted for this Plan, attainment of the 2006 24-hour PM2.5 standard was confirmed at all locations within the Basin. This analysis is presented in Appendix IV.

Supplemental Analysis for Attainment Demonstration in Compton

Compton does not show attainment in 2023 with the chemical transport modeling-based attainment demonstration, as shown in the previous section. However, a suite of technical analyses using ambient measurements strongly suggests that Compton will meet the standard before 2023, and most likely in 2020. When the model and prevailing evidence do not align, the U.S. EPA's guidance allows for a "weight of evidence" assessment in order to project attainment (U.S. EPA, 2018).²⁶ Several analyses are presented herein which demonstrate that Compton's base year design value was anomalous and that attainment by 2023 is highly probable. Consistent with the U.S. EPA's guidance for attainment dates in the near future, ambient data and emissions trends carry the most weight in the analysis. Additional analyses, focusing on meteorological factors and localized emission sources, are presented.

²⁶ U.S. EPA, (2018). Modeling Guidance for Demonstrating Air Quality Goals for Ozone, PM2.5, and Regional Haze. <u>https://www3.epa.gov/ttn/scram/guidance/guide/O3-PM-RH-Modeling_Guidance-2018.pdf.</u>

Limitations of Regional Chemical Transport Model

CMAQ-based modeling is inappropriate to apply to Compton due to limitations in the regulatory SIP/AQMP emissions inventory. The supplemental analysis provided in this section suggests that the high PM days in Compton – January 1, December 24th and 27th, 2017 – which caused an atypically high 98th percentile value in 2017 were likely driven by high emissions occurring in local proximity to the monitoring station. The station is located in a public parking lot, which affords access to passersby. The 2017 emission episodes, which had not occurred before nor ve not-recurred since, were likely microscale events. Such microscale events are not reflected in a regulatory emissions inventory since the inventory is designed to capture a typical annual average day (annual average emissions) or a typical summer day (summer ozone planning emissions), but not an extremely rare event caused by episodic anthropogenic activity - e.g., wood burning, fireworks, etc. As shown in the Table 5-3, CMAQ modeling predicts that Compton's design value will improve by $0.1 \,\mu g/m^3$ from 2018 to 2023, while NOx and VOC combined emissions decrease by 117 TPD during the corresponding time period. This is greater than a 25% reduction from the total Basin-wide baseline NOx emissions. Consequently, a strategy based on CMAQ modeling would lead to unrealistically aggressive emission reductions due to inaccurate characterization of the high PM episodes.

PM2.5 Trend Measured at Compton

Since FRM measurement for PM2.5 began on Dec. 23, 2008, all the DVs prior to 2017 were below the 2006 24-hour PM2.5 standard of 35 μ g/m³ in Compton. The 2017 DV was 39 μ g/m³, which was caused by unusually high PM2.5 readings recorded on January 1, December 24th and 27th, 2017. The 98th percentile value used in the DV calculation was 53.4 μ g/m³ measured on Jan 1st 2017. Since a DV comprises a three-year period, the high reading in 2017 carried over and caused exceedances in 2017, 2018 and 2019. However, as is evident from Figure 5-18, the abnormally high PM episode did not recur after 2017. The three highest values recorded in 2017 are among the top four highest PM2.5 values recorded in Compton since the beginning of the PM2.5 measurements. Further analysis indicates that meteorological conditions were not particularly conducive to PM accumulation on December 27th. This suggests that the high PM levels on January 1st and December 24th were likely caused by episodic local emissions.

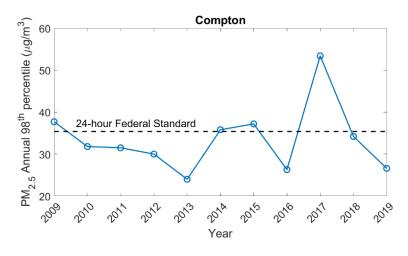


FIGURE 5-18 Annual 98th Percentile 24-Hour PM2.5 Concentrations Measured in Compton

PM2.5 Precursor Trend Measured at Compton

Concentrations of NOx and VOCs, PM2.5 precursors, have decreased significantly over the past decade. Annual average NOx concentrations measured at the Compton station from Feb. 2009 to Aug. 2020 are presented in Figure 5-19. The annual NOx concentration in Compton decreased at an average rate of 1.39 ppb/year from 2009 to 2019. The total speciated VOC concentrations measured in Compton during three Multiple Air Toxics Exposure Studies (MATES)²⁷ are shown in Figure 5-20. MATES are a series of year-long monitoring, modeling, and evaluation studies conducted in the South Coast Air Basin to evaluate Basin-wide cancer risk exposure caused by toxic air pollutants. The three most recent MATES iterations, MATES III, IV, and V, included monitoring conducted from April 2004 - March 2006, July 2012 - June 2013, and May 2018 -April 2019, respectively. Only speciated VOCs measured in all three MATES campaigns were considered here. As shown in Figure 5-20, VOC concentrations measured in Compton have decreased by more than a factor of two between 2004 and 2019. The emission trend indicates that the Basin-wide emission reductions are evident in the Compton area, even though ambient PM2.5 does not show the same level of reductions due to the complexity of PM chemistry and year-toyear variation in meteorology. Even then, 98th percentile values in Compton have been below or close to the 35 μ g/m³ standard in all years except 2017, as shown in Figure 5-18.

1

²⁷ Reports are available at <u>https://www.aqmd.gov/home/air-quality/air-quality-studies/health-studies.</u>

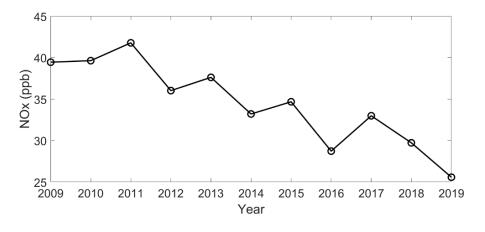


FIGURE 5-19 Annual Average NOx Concentrations Measured in Compton

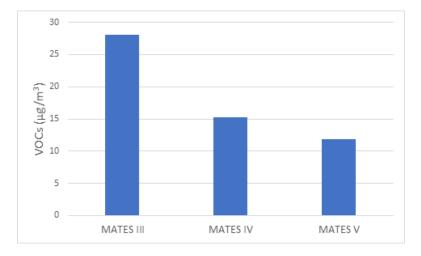


FIGURE 5-20

Total Speciated Volatile Organic Compound (VOC) Concentrations Measured in Compton During the Multiple Air Toxics Exposure Studies (Mates)²⁸

²⁸ MATES V data is preliminary.

Emissions Inventory Trend

Based on the emissions inventory, NOx and VOC concentrations are expected to further decrease by 2023 and thereafter. Figure 5-21 demonstrates trends in the Basin-wide VOC and NOx inventories from 2012 to 2024. While the pace of VOC reductions has slowed, NOx reductions are continuing at a steady pace. The emissions trend generally mirrors that of ambient concentrations as shown in Figures 5-19 and 5-20. NOx and VOCs are major PM and ozone precursors and reductions in their emissions are critical for the Basin to attain PM2.5 and ozone standards. In addition to the reductions shown in Figure 5-21, emission reductions resulting from recently adopted regulations that are not reflected in the baseline emissions will further ensure attainment in Compton in 2023. The additional reductions beyond the baseline emissions are discussed in Chapter 4 of this Plan.

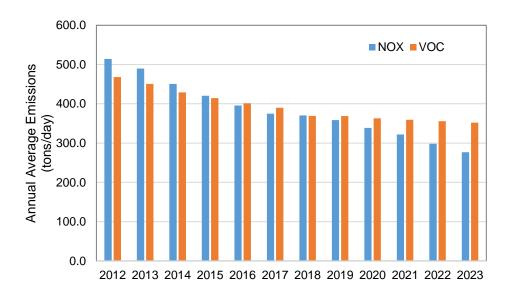


FIGURE 5-21 Basin-Wide Annual Average Emissions of NOx and VOCs.

Additional Analysis

The weight of evidence, based on emissions and air quality trends, strongly suggests that the 24hour PM2.5 98th percentile in 2017 was anomalous. In order to further strengthen the basis for this hypothesis, additional analyses focusing on meteorological factors and localized emission sources are summarized in this section. The complete analysis is detailed in Appendix V.

Meteorology on December 24th and December 27th, 2017 was Unusual and Highly Conducive for High PM2.5 Levels

The potential to accumulate PM2.5 was evaluated to determine the influence of meteorology on the three highest PM days in 2017. This analysis illustrated that meteorological conditions on December 27, 2017, and to a lesser extent, December 24, 2017, were unusually favorable for high PM2.5 concentrations. This indicates that the high PM2.5 recorded on December 27, 2017 was somewhat expected based on unfavorable meteorology whereas the concentration recorded on December 24th was likely partially driven by meteorology with some contribution from local emissions. The meteorology on January 1st was not particularly conducive to high concentrations, indicating that local emissions played a large role in the exceedance. Refer to Appendix V for further details on this analysis.

A Mathematical Model Suggests That Remarkably High PM2.5 Concentrations in Compton on January 1st, December 24th, and December 27th, 2017 Were Caused by Unusual or Atypical Emission Sources

A model was developed to simulate historical PM2.5 concentrations in Compton based on actual PM2.5 measurements taken during 2009-2020, with meteorological, traffic flow, seasonal, and day-of-week data as predictor variables. The model was used to predict PM2.5 on the dates of interest as well as on dates that were randomly removed from the training dataset (held out dates). Evaluation of model performance by comparing measured concentrations with predicted concentrations on the held-out dates indicated that the model accurately simulates PM2.5 concentrations at Compton. However, the model failed to reproduce the three high PM days in question. This indicates that typical meteorology and seasonality, represented by day of a year, did not completely drive the exceptionally high concentrations recorded in Compton. Therefore, it is likely that local and infrequent episodic emissions significantly contributed to the high PM2.5 levels in Compton on the three highest days in 2017. Additional details of this analysis are provided in Appendix V.

Fireworks Contributed to the High PM2.5 Concentration on January 1st, 2017

To quantify the impact of fireworks on high PM2.5 in Compton on January 1st, 2017, FRM filters collected during July 4th and 5th, 2017 and 2018, and the FRM filter collected at Compton on January 1st, 2017 were analyzed using the X-Ray Fluorescence (XRF) for 50 inorganic and metal species. A full list of analyzed species can be found in Appendix V. Metals are a major chemical component of firework smoke. In the South Coast Air Basin, the highest PM2.5 concentrations in the summer months have always been recorded on July 4th and 5th because of Independence Day fireworks celebrations. There are also some fireworks events on New Year's Eve and widespread

use of consumer-grade fireworks. However, fireworks activities on New Year's Eve are usually less intensive than Independence Day. By comparing measurements on Independence Day and New Year' Eve, it is possible to estimate the contribution of firework on PM2.5 in Compton on January 1st, 2017. It is estimated that fireworks were responsible for 7.84 - 12.47 μ g/m³ of the mass, corresponding to 14.7 – 23.4% of the total PM2.5 mass measured in Compton on January 1st, 2017. While this increased mass from fireworks on January 1st, 2017 was not large enough to make an exceptional event demonstration, it did play an important role in driving the atypically high concentrations on that day. Further details of this analysis are presented in Appendix V.

PM2.5 Design Value is Unlikely to Exceed the PM2.5 24-hour Federal Standards in 2020-2023

To determine the likelihood of future PM2.5 design value exceedances in Compton during 2020 – 2023 a statistical technique was developed to estimate future concentrations based on past measurements. For the purposes of this analysis, it was conservatively assumed that PM2.5 precursor emissions and meteorology in future years will remain at 2009-2019 levels. We estimated the PM2.5 concentration on a given future day (all days between July 2020 and December 2023) by randomly sampling one historical PM2.5 measurement recorded during the same time of the year. The whole process was iterated 10,000 times to get a distribution of estimated design values for each year. The probabilities that the PM2.5 design value for the year 2020, 2021, 2022, and 2023 will exceed the 24-hour federal standard are 0, 0.07%, 4.6%, and 4.5% respectively. This suggests that it is very unlikely that the design value for the year 2020, 2021, 2023 will exceed the 24-hour standard even with the conservative assumption that PM2.5 emissions and emission precursors will remain constant.

The constant emission assumption is a conservative assumption given that concentrations of NOx and VOCs, PM2.5 precursors, have decreased over the past decade (Figure 5-19 and Figure 5-20). Therefore, the actual PM2.5 design values in the future years are likely to be lower than the estimated design values with the assumption that emissions and chemistry involved in PM2.5 formation do not change in future years. A complete description of this technique and a sensitivity analysis is presented in Appendix V.

High PM2.5 Concentrations Measured During Wintertime in Compton <u>areis</u> Heavily Influenced by Residential Wood Burning

Levoglucosan, a common tracer for wood combustion, was measured during MATES V. The measurements demonstrate that wood combustion is prevalent in the area surrounding Compton, particularly during winter. The average wintertime concentration measured at all MATES stations is presented in Figure 5-22. The levoglucosan concentration at Compton is 61% higher than the second highest station (West Long Beach) and 111% higher than the average of all other stations. This suggests that, during winter, PM2.5 in Compton is more influenced by wood burning compared to other locations in the South Coast Air Basin.

Residential wood burning is regulated by South Coast AQMD under Rule 445. When PM2.5 is forecast to exceed a threshold, which is currently $30 \mu g/m^3$, a "no burn" day is declared. Since the U.S. EPA has recently finalized its determination on the South Coast Air Basin's failure to attain the 2006 24-hour PM2.5 standard by December 31, 2019, the threshold will be lowered to 29 ug/m³. However, low income households or households that use wood burning as a sole source of heat are exempt under Rule 445. A large fraction of the neighborhoods surrounding Compton contain low income households. Thus, a significant amount of wood burning in Compton may occur even on "no burn" days.

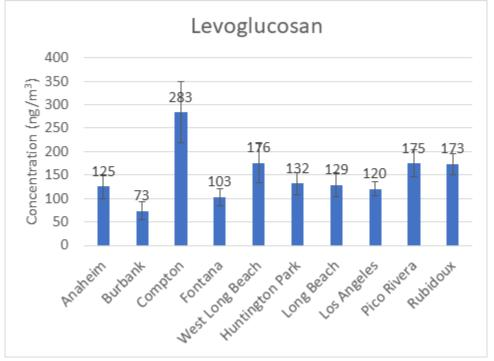


FIGURE 5-22

Average Levoglucosan Concentration Measured at Stations Across the South Coast Air Basin from Nov. 2018 – Feb. 2019.²⁹- Error bars represent the standard error of the measurements.

To better quantify the impact of residential wood burning on PM2.5 in Compton, a forecasting tool was created to predict PM2.5 from residential wood smoke based on levoglucosan observations during MATES V. The model relies on meteorological variables and seasonal parameters, which capture the influence of human behavior on wood smoke emissions, to estimate the PM2.5 concentrations due to wood smoke. This forecast tool can be used to estimate wood smoke concentrations on days without levoglucosan measurements.

²⁹ Levoglucosan data is preliminary.

The fraction of PM2.5 from wood smoke was calculated using the wood smoke PM2.5 concentrations estimated by the levoglucosan model and the total PM2.5 concentration measured on corresponding days. The fraction of PM2.5 from wood smoke has a clear seasonal cycle, which peaks in winter months and is lowest in summer months. This analysis suggests that wood smoke substantially contributes to PM2.5 mass in Compton; however, the model-predicted business-as-usual wood smoke contribution does not completely account for the high PM levels in 2017. Therefore, this indicates the presence of an abnormally high and unusual amount of local emissions on the 2017 exceedance days. Details of the model configuration and additional analysis is presented in the Appendix IV.

Compton Attainment Demonstration Summary

A weight-of-evidence approach using supplemental analyses was employed to demonstrate future attainment of the 2006 24-hr PM2.5 NAAQS in Compton. Consistent with the U.S. EPA's guidance, the additional analyses included air quality and emissions trends, further reductions beyond the baseline emissions, and further technical analyses that estimated the impacts of woodsmoke, fireworks, and meteorology. Together, the analyses demonstrate attainment of the 2006 24-hour PM2.5 standard in Compton by 2023. Key findings are summarized below:

- Since PM2.5 FRM measurements began in 2008, all design values were below the 2006 24-hour PM2.5 standard of 35 μ g/m³ until 2017. The unusually high PM2.5 levels that caused the exceedances in 2017 did not recur. Ambient monitoring data from 2018 to the 1st half of 2020 indicates that Compton will highly likely attain the standard by December 31, 2020.
- The preliminary 2020 design value calculated with measurements in 2018, 2019, and the first two quarters of 2020 is well below the standard. This indicates that Compton will attain the standard by the end of 2020 if no more than seven days above 45 ug/m³, without wildfire influence, are recorded in the last half of the 2020—a very unlikely scenario based on the historical record.
- While the high PM2.5 days in 2017 were influenced by a combination of woodsmoke, fireworks and adverse meteorology, custom-built tools using statistical algorithms indicated that the high PM2.5 levels could not be explained by business-as-usual emissions or meteorology. Therefore, the 2017 high PM2.5 days were likely driven by episodic and localized emissions, which have not recurred.
- The episodic and localized emissions are not reflected in the regulatory emissions inventory nor are they resolved with the spatial scale used in attainment modeling. Therefore, unrealistically aggressive emission reductions would be required to show attainment with the regional modeling system.

- In addition to Compton's likelihood of attainment by December 31, 2020, the continuation of precursor emissions reductions due to recently adopted regulations that are not reflected in the baseline emissions will further ensure attainment in Compton.
- Since the 2017 high PM2.5 days raised a concern, the FRM sampling frequency was changed from every 6th day to every day, which ensures that all poor air quality days are captured and the 98th percentile value will not be unduly influenced from an atypically high value that happens to fall on a one in three measurement day.

Overall Weight of Evidence

PM2.5 concentrations in the Basin have significantly decreased as shown in Figure 5-1 due to the impact of existing regulations, except from 2014-2016 when severe, persistent drought caused higher PM2.5 levels. Atypically high values were also observed in 2017, but only in Compton. The historical trend provides additional confidence that the downward trend over the last two decades will continue and the Basin will attain the PM2.5 standard in 2023, if not earlier. Moreover, additional emission controls that result from the implementation of the recently adopted regulations since the 2016 AQMP will further ensure timely attainment.³⁰

Because emission projections in this Plan are consistent with the modeling set-up of the 2016 AQMP, the attainment demonstration presented here is also based on the same CMAQ version (version 5.0.2). The latest version of CMAQ (version 5.3.1, released in December 2019) includes several improvements with respect to version 5.0.2. Additional simulations using the latest version of CMAQ were conducted to determine the sensitivity of model versions on attainment demonstration results. CMAQ 5.3.1 produced very similar results compared with the ones obtained using CMAQ 5.0.2 and did not change the results in the attainment demonstration. With the latest version, the South Coast Air Basin is also expected to attain the 2006 24-hour PM2.5 standard, which provides additional weight of evidence for the attainment demonstration.

Conclusion

Figure 5-23 shows the observed baseline year (2018) and projected future 24-hour PM2.5 design values in 2023, the new attainment year of the 2006 24-hour PM2.5 NAAQS. The 24-hour PM2.5 design values in 2023 are expected to be lower than 35.4 μ g/m³ at all monitoring stations located within the Basin. The attainment was demonstrated with 2023 baseline emissions, which reflect on-going emission reductions from adopted regulations. The emissions inventory and numerical modeling included in this Plan demonstrate expeditious attainment of the 2006 24-hour PM2.5 standard in the South Coast Air Basin by 2023.

³⁰ South Coast AQMD (2017), 2016 Air Quality Management Plan, Appendix III, Base and future year emission inventory. Available at:<u>http://www.aqmd.gov/docs/default-source/clean-air-plans/air-quality-management-plans/2016-air-quality-managemen</u>

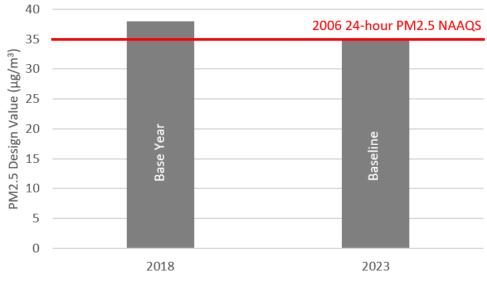


FIGURE 5-23

Projection of Future PM2.5 Air Quality in the Basin in Comparison with the 2006 24-Hour PM2.5 NAAQS

6. OTHER FEDERAL CLEAN AIR ACT REQUIREMENTS

This Plan addresses the Clean Air Act (CAA) requirements which were triggered because of the Basin's failure to attain the 2006 24-hour PM2.5 standard. Chapters 3 to 5 of this Plan fulfill the requirements related to the updated emission inventory, control strategy, and attainment demonstration. This chapter addresses the other CAA requirements.

Five Percent Annual Reduction

CAA Section 189(d) states that in the case of a Serious nonattainment area fails to attain the NAAQS by the applicable attainment date, the State in which such area is located shall, after notice and opportunity for public comment, submit within 12 months after the applicable attainment date, plan revisions which provide for attainment of the standard and, from the date of such submission until attainment, for an annual reduction in directly emitted PM or PM precursor emissions within the area of not less than 5 percent of the amount of such emissions as reported in the most recent inventory prepared for such area.

To comply with the CAA Section 189(d) requirement of annual 5 percent reduction of PM or a PM precursor, this section demonstrates that the South Coast Air Basin meets this requirement for all the years required to be addressed in this Plan. South Coast Air Basin is expected to attain the 2006 24-hour PM2.5 standard at or before 2023. Given the Plan is due to the U.S. EPA by December 31, 2020, the first year to demonstrate the 5 percent reduction is 2021 and the last year is 2023, the new attainment date. NOx is used for this demonstration, given that NOx is an important precursor for both ozone and PM2.5 and the Basin's attainment strategy for PM2.5 and ozone NAAQSs heavily depend on NOx reductions. The baseline and future milestone years' emissions inventory are presented in Chapter 3 of this Plan. <u>As described in Chapter 3 (Base-Year and Future Emissions)</u>, the baseline inventory reflects regulations and programs adopted by South Coast AQMD as of December 2015 and by CARB as of November 2015. Regulations reflected in <u>EMFAC2017 are included in the on-road mobile emissions</u>. The rules and regulations incorporated in the baseline emissions have been SIP-approved. All years from 2021 to 2023 meet the requirement, as shown in Table 6-1, therefore, South Coast Air Basin meets the CAA 189(d) requirement of annual 5 percent reduction of PM or a PM precursor.

		% Reduction from 2018 base	5% Target (Tons per Day)	NOx baseline Emissions (Tons per Day)	Meets 5% (yes or no)
Base Year	2018		370.5		
5 percent of 2018 Baseline Year Emission		18.5			
Year 1	2021	5%	352.0	321.7	YES
Year 2	2022	10%	333.5	297.9	YES
Year 3	2023	15%	314.9	276.6	YES

TABLE 6-15 Percent NOx Reductions per Year from 2020 to 2023

Control Strategy Analysis

The CAA Section 189(d) Plan must include a control strategy satisfying the requirements of 40 CFR 51.1003(c)(1)(iii) and 51.1010(c). This control strategy must be sufficient to achieve the emissions reductions necessary for the 5% annual emissions reduction demonstration and expeditious attainment. As described in the previous section in this Chapter, reductions in the baseline emissions provide for the required 5% annual emission reduction. This section includes an evaluation of emissions sources and emissions controls and demonstrates that all best available control measures (BACM) and feasible control measures are in place in the Basin for directly emitted PM2.5 precursors. This demonstration covers: 1) implementation of BACM as approved in the 2016 AQMP and 2016 State SIP Strategy and 2) evaluation of additional feasible measures, as described below.

I. Implementation of Best Available Control Measures as Approved in the 2016 AQMP and 2016 State SIP Strategy

The Basin was reclassified as Serious nonattainment for the 2006 24-hour standard effective February 12, 2016 with an attainment date of December 31, 2019. The Final Rule of "*Fine Particle Matter National Ambient Air Quality Standards: State Implementation Plan Requirements*" (81 FR 58010) indicates that a Serious area attainment plan must include provisions to implement BACM on sources in a Serious nonattainment area no later than four years after reclassification. The 2016 AQMP included a comprehensive BACM demonstration for stationary, area, and mobile sources for the 2006 24-hour PM2.5 standard, which was subsequently approved by the U.S. EPA in March 2019 (84 FR 3305). Below is an update on the implementation of BACM as approved in the 2016 AQMP and the 2016 State SIP Strategy.

i. <u>South Coast AQMD Stationary Sources</u>

As a component of the 2016 AQMP, South Coast AQMD conducted a comprehensive BACM/BACT analysis for the 2006 PM2.5 standard. In addition to the BACT evaluation for

stationary sources, potential control measures were identified for key stationary sources by comparing existing control measures to the requirements in federal and state regulations and guidance, as well as the analogous rules in other air districts. A 7-step analysis was conducted to identify candidate measures that were potentially feasible to be implemented in the Basin. The source of information included the Air Quality Technology Symposium, RACT/BACT Evaluation, U.S. EPA Technical Support Documents, other Districts' control measures, control measures beyond RACM in the 2012 AQMP, U.S. EPA menu of control measures, and U.S. EPA guidance document (details are found in the 2016 AQMP Appendix VI-A). In summary, the 2016 AQMP BACM evaluation concluded that South Coast AQMD's rules and regulations are generally as stringent as, or more stringent than, the analogous rules in other air districts / agencies, and are considered as BACM for applicable stationary sources. There were no additional cost effective and technologically feasible control measures identified in the 2016 AOMP that could qualify as BACM or additional feasible measures for the 2006 24-hr PM2.5 standard. Since the adoption of the 2016 AQMP, South Coast AQMD has continued to implement the existing rules and regulations as well as the control strategies described in the 2016 AQMP which provide emission reductions in PM2.5 and PM2.5 precursors toward attainment of the 2006 PM2.5 standard.

ii. <u>CARB Mobile and Area Sources</u>

On March 14, 2019, the U.S. EPA approved the South Coast 2016 PM2.5 SIP (2016 SIP) which demonstrated that BACM, including BACT, for the control of direct PM2.5 and PM2.5 precursors would be implemented no later than four years after the Basin was reclassified to Serious for the 24-hour PM2.5 NAAQS. While the 2020 24-hour PM2.5 SIP does not require another demonstration that the State has met BACM, CARB staff believes an affirmation that the State has met, and continues to meet, BACM requirements is appropriate.

California's long history of comprehensive and innovative emissions control has resulted in the strongest mobile source control program in the nation. The U.S. EPA has acknowledged the strength of these programs in their approval of CARB's regulations and through past waivers. In addition, the U.S. EPA has provided several past determinations that CARB's mobile source control programs meet BACM requirements, including within the approval of the 2016 SIP. Since approval of the 2016 SIP, CARB has continued to substantially enhance and accelerate reductions from its mobile source control programs through continued implementation of on-going programs such as the Truck and Bus Rule, and adoption of new regulations and more stringent engine emissions standards and in-use requirements. The continued implementation of the control strategy approved in the 2016 PM2.5 SIP provides emission reductions in PM2.5 and PM2.5 precursors toward attainment of the 2006 PM2.5 standard.

iii. <u>Transportation Control Measures</u>

As required by federal and state laws, the South California Association of Governments (SCAG) is responsible for developing a long-range regional transportation plan/sustainable communities strategy (RTP/SCS) every four years and a short-term federal transportation improvement program (FTIP) every two years. The RTP/SCS provides for the development and integrated management and operation of transportation systems and facilities that will function as an intermodal transportation network for the SCAG region, while the FTIP implements the programs and projects in the RTP/SCS. SCAG must ensure that the regional transportation plan, program, and projects are supportive of the goals and objectives of applicable AQMPs/SIPs. In addition, SCAG is required to develop demographic projections and regional transportation strategy and control measures for the South Coast AQMP/SIP based on the RTP/SCS and the FTIP.

Included within these regional transportation strategy and control measures are SIP-committed transportation programs and projects that reduce vehicle use or change traffic flow or congestion conditions, better known as Transportation Control Measures (TCMs).

Reclassified as a Serious nonattainment area under the 2006 PM2.5 NAAQS since February 12, 2016, the South Coast Air Basin is required to implement BACMs including TCMs for the control of direct PM2.5 and PM2.5 precursors from on-road mobile sources. SCAG prepared a TCM BACM analysis for the Serious 2006 PM2.5 SIP included in the 2016 South Coast AQMP.³¹ Effective March 14, 2019, US EPA approved the BACM demonstration in the Serious 2006 PM2.5 SIP including the TCM BACM demonstration.

Since the adoption of the 2016 AQMP, SCAG has been implementing all the committed TCMs described in the 2016 AQMP, including those listed in the 2016 AQMP Appendix IV-C as well as new TCMs added through the TCM selection and rollover process via the subsequent FTIP development process. The continuing TCM implementation provides emission reductions in PM2.5 precursors for the attainment of the 2006 PM2.5 standard.

II. Evaluation of Additional Feasible Measures

Since the adoption of the 2016 AQMP, several regulations and policies have been developed or updated for select source categories by other agencies. For example, several air districts have revised their wood-burning rules to incorporate more stringent requirements. In addition, California has passed a suite of bills that seek to reduce greenhouse gas emissions from various sectors including electricity generation as well as residential and commercial buildings. Hence, a further evaluation of feasible measures is warranted for these source categories. The following sections provide an update of these regulations and policies and an assessment of whether they could be considered additional feasible measures for theses source categories in the Basin. Finally,

³¹ 2016 AQMP Appendix IV-C. <u>http://www.aqmd.gov/docs/default-source/clean-air-plans/air-quality-management-plans/2016-air-quality-management-plan/final-2016-aqmp/appendix-iv-c.pdf?sfvrsn=4.</u>

South Coast's recently adopted Reasonably Available Control Technology Demonstration is also presented here as an additional analysis for feasible measures.

i. <u>Residential Fuel Combustion – Wood Combustion</u>

Residential wood combustion is an area source category with significant PM2.5 emissions, accounting for an estimated 4.9 tons per daytpd of PM2.5 and 7.4 tpdtons per day of VOC in year 2018. Most wood-burning devices in the Basin are fireplaces or wood stoves (or wood-burning heaters). South Coast AQMD Rule 445 (Wood Burning Devices) regulates emissions from this source category. On February 12, 2019, the U.S. EPA approved Rule 445 as BACM for the 2006 24-hour PM2.5 standard (84 FR 3005). Since that time, two other California air districts and another state agency have revised their wood-burning rules to incorporate more stringent requirements. Hence, a further evaluation of feasible measures is warranted for this source category.

South Coast AQMD Rule 445 Wood-Burning Devices (Amended 6/5/2020) was adopted in March 2008 to implement the PM2.5 Control Measure BCM-03 of the 2007 AQMP to reduce PM2.5 emissions from wood-burning devices. Rule provisions apply to manufacturers, vendors, commercial firewood sellers, and persons owning or operating a wood-burning device. The rule prohibits burning of products not intended for use as fuel, the sale of unseasoned wood (currently from July 1 through the end of February), and mandates curtailment of wood-burning on "No-Burn" days. Wood-burning curtailment is mandatory on No-Burn days when ambient PM2.5 concentration is forecast to exceed a threshold limit. Exemptions are included for low income households, where the device is the sole source of heating or no natural gas service is available within 150 feet of the property line, geographic elevations 3,000 feet or higher above mean sea level, and ceremonial fires. The rule was amended in May 2013 to implement Control Measure BCM-01 in the 2012 AQMP. The 2013 amendments expanded the wood-burning curtailment or No-Burn day restrictions by lowering the curtailment threshold from 35 to 30 μ g/m3, establishing criteria for Basin-wide curtailment, and also setting standards for commercially sold solid-fuel labeling. In June 2020, Rule 445 was amended to implement the backstop Contingency Control Measure BCM-09 in the 2016 AQMP and to address the CAA contingency measure requirements for the PM2.5 standards. The 2020 amendments extended the No-Burn day requirement Basinwide when the daily PM2.5 air quality is forecast to exceed 30 μ g/m³ in any source receptor area. providing additional emission reduction benefits beyond those incorporated in the baseline reductions from this source category. In addition, the No-Burn day thresholds will automatically be lowered upon the EPA's finding of failure to fulfill specific requirements as set forth in 40 CFR § 51.1014(a).

The following is an evaluation of recently adopted rules and regulations by other agencies for residential wood burning:

San Joaquin Valley Unified Air Pollution Control District (SJVUAPCD) Rule 4901 (Wood Burning Fireplaces and Wood Burning Heaters, Amended 6/20/2019)

SJVUAPCD Rule 4901 includes a tiered mandatory curtailment program that establishes different curtailment thresholds for each county based on the type of devices. During a level one episodic woodburning curtailment, operation of wood burning fireplaces and unregistered wood burning heaters is prohibited, but properly operated, registered wood burning devices may be used. During a level two episodic woodburning curtailment, operation of any wood burning device is prohibited. In the "hot spot" counties of Madera, Fresno, and Kern, the level one PM2.5 threshold is 12 micrograms per cubic meter, and the level two PM2.5 threshold is 35 micrograms per cubic meter. In the remaining counties in the District (San Joaquin, Stanislaus, Merced, Kings, and Tulare), the level one PM2.5 threshold is 20 micrograms per cubic meter, and the level two PM2.5 threshold is 65 micrograms per cubic meter. In addition, Rule 4901 prohibits the sale or transfer any real property which contains a wood burning heater without first assuring that each wood burning heater included in the real property is EPA Phase II Certified or has a more stringent certification for wood-burning devices under the NSPS at the time of purchase or installation, , as well as removal or installation of an EPA certified wood-burning heater that meets the requirements of NSPS at the time of installation during a major fireplace remodel which also requires a building permit. South Coast AQMD Rule 445 prohibits remodeling of fireplaces. Existing fireplaces constructed prior the effective date of the rule may be repaired within the existing footprint where there is a health/safety issue.

Bay Area Air Quality Management District (BAAQMD) Regulation 6 Rule 3 (Wood-Burning Devices, Amended 11/20/2019)

Under BAAQMD Rule 6-3, the Air District can issue a Winter Spare the Air Alert and require a Mandatory Burn Ban when air quality is forecast to be unhealthy due to elevated levels of fine particulate matter with some exemptions that allow wood burning. The rule provides for limited exemptions in the following areas: (i) sole source of heat, (ii) non-functional, permanently installed heater, and (iii) loss of natural gas and/or electric power. In 2019, BAAQMD revised its wood-burning rule to provide for curtailments year-round with a curtailment threshold of 35 μ g/m3.

Utah Administrative Code R307-302-3 (No-Burn Periods for Particulates, Effective 2/1/2017)

Under Utah Administrative Code R307-302-3, when the ambient concentration of PM2.5 measured by monitors in Box Elder, Cache, Davis, Salt Lake, Tooele, Utah or Weber counties are forecasted to reach or exceed 25 micrograms per cubic meter, a mandatory no-burn period for solid fuel burning devices goes into effect. The mandatory no-burn periods will only apply to those counties identified by the director. A person within the geographical boundaries is prohibited from using a solid fuel burning device unless it is the sole source of heat for an entire residence and registered with the director.

<u>Analysis of Feasible Measures for Residential Fuel Combustion (South Coast AQMD Rule 445)</u> The following is an analysis of feasible measures for residential fuel combustion based on an evaluation of recently adopted rules and regulations by other air agencies.

Lowering Curtailment Thresholds

The 2006 standard for the 24-hour PM2.5 is set at 35 μ g/m3. Under Rule 445, when ambient PM2.5 concentration is forecast to exceed 29 μ g/m³, wood burning is prohibited. Since the curtailment threshold is significantly lower than the 24-hour standard, a No-Burn day will be called when days are forecasted to be above the standard as well as on days when PM levels are close to the standard. As such, a lower curtailment threshold will not result in additional emission reduction benefits on days with PM2.5 levels exceeding 35 μ g/m³, and would not have quantifiable emission reductions for the 24-hour PM2.5 standard.

Removal or Replacement of Non-Certified Devices upon Property Transfer or Remodel In South Coast AQMD, wood-burning curtailment is mandatory for all non-exempt households whenever ambient PM2.5 concentrations are forecast to exceed the curtailment threshold. Given all non-exempt households are prohibited from using both certified and non-certified devices on no-burn days, the removal or replacement of non-certified devices upon transfer or remodel would not result in additional emission reductions on days when the curtailment thresholds are exceeded.

EPA-Certified Devices in Exempt Households

Households currently exempt from South Coast Rule 445 curtailment requirements include the following: where there is no existing infrastructure for natural gas service within 150 feet of the property line; locations 3,000 feet or more above mean sea level; low-income households; sole source of heat, and ceremonial fires. Ceremonial fires are regulated pursuant to the provisions of Rule 444 – Open Burning.

As discussed in the Rule 445³² staff report, certified wood-burning heaters can range in price anywhere from \$2,000 to \$8,000 per unit and require professional installation. This would be a significant financial hardship for low income households and also for those not within 150 feet of natural gas service or where the unit is the sole source of heat (which are generally located in more rural and economically disadvantaged areas in the Basin). Natural gas service is generally available in the more densely populated regions of the Basin, so that with the number of units required to switch over this will likely not be a cost-effective requirement or a significant source of emissions reductions. Also staff is exploring ways to expand the existing Fireplace and Wood Stove Change Out incentive program to include additional zip codes. The program currently provides qualified applicants between \$200 to \$1,600 towards the purchase and installation of an approved woodburning or gaseous-fueled device that replaces an existing fireplace, providing an incentive to

³² Table 4 of Rule 445 Final staff Report. <u>http://www.aqmd.gov/docs/default-source/Agendas/Governing-Board/2020/2020-Jun5-026.pdf?sfvrsn=6.</u>

replace fireplaces with cleaner units. The only areas 3,000 ft or higher above mean sea level with large populations in the Basin are Idyllwild, Lake Arrowhead, and Big Bear. The only Federal Reference Method PM2.5 monitor located at 3,000 feet or higher above mean sea level in the South Coast Air Basin is in Big Bear. The recorded PM2.5 levels from this monitor are well below the 24-hour PM2.5 standard. On days when meteorology is favorable for high PM2.5 concentrations, these areas are all downwind of monitors that do not attain the 24-hour standards. Therefore, these areas are not expected to contribute to exceedances of the 24-hour standard.

Extend the Curtailment Season to Year-round

Climate in the Basin is typically more moderate than in the Bay Area and during the non-woodburning season months, wood-burning devices are used mainly for ambience purposes. For example, based on NOAA data during the four-month wood-burning season from November 2019 through February 2020, the average ambient temperatures in the Los Angeles Downtown Area were 64.9, 59.4, 60.9 and 62.6 degrees Fahrenheit, respectively. In contrast, at San Francisco International Airport (BAAQMD) for the same time period temperatures were 56.4, 53.5, 52.1 and 55.3 degrees Fahrenheit, respectively. Similarly, for the same time period temperatures in the Fresno area (SJVUAPCD) were 57.9, 51.0, 49.0 and 55.0 degrees Fahrenheit, respectively. Both regions have significantly lower average temperatures than those typically experienced in the South Coast Air Basin. In addition, the exceedances outside the wood-burning season months are unlikely to affect the 24-hour design values. The past three Basin maximum 24-hour design values were not affected by the few exceedances occurring outside the wood-burning season.³³ In 2019, PM levels above the 24-hour standard were observed only during the existing curtailment season (i.e. in the months of November, December, January, and February), when meteorology is conducive to PM2.5 formation in the Basin. As such, extending the curtailment season to the entire year would not result in additional emission reductions for the 24-hour standard.

Conclusion

Based on the above analysis, for this source category, no other feasible measures would result in additional emission reductions for the 2006 24-hour standard. The requirements in Rule 445 -Wood-Burning Device will be further evaluated in future rule amendments.

ii. <u>Residential and Commercial Buildings</u>

The South Coast Air Basin is home to approximately 17 million residents, representing 44% of the population in California, who reside in about 6 million housing units and utilize commercial space for shopping, entertainment, and places of employment. The energy consumption in the residential and commercial buildings is a direct and indirect source of criteria pollutants and greenhouse gas emissions. Residential and commercial fuel combustion accounted for 21.4 tpdtons per day of NOx and 7.3 tpdtons per day of directly emitted PM2.5 in the Basin in 2018. The majority of NOx emissions within the residential and commercial buildings are from water heating and space

³³ Events that would reasonably be considered exceptional events such as wildfire and July 4 were removed from this analysis.

heating with the residential sector responsible for the higher direct PM2.5 emissions from residential wood burning. In South Coast AQMD, Rule 1111 reduces NOx emissions from residential and commercial gas-fired fan-type residential space heating furnaces. The rule applies to manufacturers, distributors, sellers, and installers of such furnaces. Rule 1111 was amended in 2009 to require Ultra-Low NOx furnaces (14 nanograms per Joule (ng/J)) by 2014, and was subsequently amended to extend the compliance date with a mitigation fee option. The current NOx emission limit is set at 14 ng/J, which is the most stringent emission limit in California. NOx emissions from residential natural-gas fired water heaters are regulated by Rule 1121. The rule was amended in December 1999 to lower the emission limit from 40 ng/J to 20 ng/J on July 1, 2002 and 10 ng/J on January 1, 2005. In 2004, the implementation date of the final rule limit of 10 ng/J was delayed to 2006-2008 as more time was needed because a number of national safety, energy and environmental standards were delayed and must be met concurrently with the Rule 1121 final limit. The existing NOx limit of 10 ng/J is still the most stringent emission limit for natural gas fired water heaters in California.

For the residential and commercial buildings, there are potential opportunities to require and accelerate the replacement of existing equipment with cleaner zero- or near-zero emissions alternatives. The 2016 AQMP includes control measures for the applications of zero or near-zero NOx emissions appliances in the residential and commercial sectors (CMB-02), additional enhancement in reducing energy use in existing residential buildings (ECC-03), and co-benefits from existing residential and commercial building energy efficiency mandates (ECC-02). These three control measures combined are anticipated to achieve 2.6 tpd of NOx reductions by 2023. A key element of the 2016 AQMP is to use private and public funding to help further the development and deployment of the advanced cleaner technologies such as zero emission and near-zero emission technologies, and also identify co-benefits from existing programs (e.g., climate and energy efficiency). In January 2019, the South Coast AQMD Governing Board awarded 26 emission reduction incentive projects, totaling over \$47 million from several South Coast AQMD mitigation and penalty funds, to support the 2016 AQMP's goals. Of the 26 projects, 15 were selected to implement commercially available zero or near-zero control technologies as well as to support infrastructure for implementation of cleaner fuels. These projects are anticipated to result in approximately 88 tons per year of NOx and 2 tons per year of PM2.5 emissions reductions in the Basin, with the majority of the projects implemented in environmental justice communities. Additionally, 11 stationary and mobile source technology demonstration projects were funded. Upon successful demonstration and deployment, these projects have the potential to provide additional long-term NOx and VOC emission reductions. The awarded projects are consistent with the commitments in various 2016 AQMP control measures including MOB-14, CMB-02, CMB-04, and ECC-03.

Since the adoption of the 2016 AQMP, California Legislature passed a suite of bills that seek to reduce greenhouse gas emissions from various sectors including electricity generation as well as

residential and commercial buildings. In 2018, California passed SB 100 (California Renewables Portfolio Standard Program: Emissions of Greenhouse Gases), which sets new standards to California's renewable portfolio by requiring the state to use 50% renewable electricity by 2026, 60% renewable electricity by 2030, and 100% carbon-free electricity by 2045. In addition, two new laws directed towards the state's building sector, AB 3232 (Zero-emissions Buildings and Sources of Heat Energy) and SB 1477 (Low-emissions Buildings and Sources of Heat Energy) and SB 1477 (Low-emissions Buildings and Sources of Heat Energy) and SB 1477 (Low-emissions Buildings and Sources of Heat Energy), were signed in 2018. AB 3232 requires the California Energy Commission (CEC) to assess, by January 1, 2021, the potential for reducing GHG emissions from California's residential and commercial buildings to 40% below 1990 levels by 2030. The assessment will identify key options and policies for increasing heating efficiency while reducing carbon emissions from the state's commercial and residential buildings. SB 1477 helps promote and implement clean heating technology in the state by providing \$50 million per year through 2023 to encourage market-based development and adoption of low-emission, clean heating technologies for buildings. In 2018, Governor Brown also signed Executive Order B-55-18, committing California to total, economy-wide carbon neutrality by 2045.

Overall, California sets ambitious goals to promote clean technologies and decrease energy use in California's existing and new building stock. Reducing, managing, and changing the way energy is used in the commercial and residential sectors can provide additional emission reductions, reduce energy costs, and provide multiple environmental benefits. These state climate policies will result in NOx reduction co-benefits in the mid to long term time frame. An evaluation of the benefits of these existing and emerging energy programs to NOx reduction will be included in the 2022 AQMP. South Coast AQMD will continue to evaluate opportunities for additional feasible NOx reductions in existing and new residential and commercial buildings through regulatory or incentive-based programs.

Based on the above analysis, <u>no other feasible measures would result in additional emission</u> <u>reductions for the 2006 PM2.5 standard it is concluded that</u> for this source category, no other feasible measures would result in additional emission reductions for the 2006 PM2.5 standard.

iii. <u>Farming Operations - Manure Management</u>

South Coast AQMD Rule 223 (Emission Reduction Permits for Large Confined Animal Facilities, Amended 6/2/06) reduces emissions of ammonia and VOCs, both of which are precursors of PM2.5. Rule 223 applies to Large Confined Animal Facilities (LCAFs) above certain size thresholds. Dairies with at least 1,000 milking cows, poultry facilities with at least 650,000 birds, and horse facilities with at least 2,500 horses qualify as LCAFs. Pertaining to manure management, the dairy provisions require that owners/operators implement at least six of 12 corral measures, two of seven solid manure or separated solids handling measures, one of eight liquid manure handling measures, and two of four land application measures. A Poultry LCAF owner/operator must implement at least one of seven solid manure or separated solids handling measures, and one

of eight liquid manure handling measures. Rule 223 requires applicable facilities to obtain a South Coast AQMD permit including a mitigation plan with measures chosen from the mitigation menu. The menu option approach in Rule 223 provides the flexibility of selecting the more cost-effective measures.

South Coast AQMD Rule 1127 (Emission Reductions from Livestock Waste, Adopted 8/6/2004) reduces emissions of ammonia, VOC, and PM10 emissions from dairy livestock waste. Rule 1127 applies to dairy farms with 50 or more cows, heifers, and/or calves and to manure processing operations, such as composting operations and anaerobic digesters. The major requirements of Rule 1127 include Best Management Practices (BMPs) to minimize fugitive dust emissions, minimize excess water in corrals, pave feed lanes at least 8 feet on the corral side of the feed lane fence, clear corrals of accumulated manure, and timely remove on-dairy stockpiles. Manure disposal is permitted from the dairy only to a manure processing operation designed to reduce ammonia and VOC emissions from unprocessed manure; agricultural land within the SCAQMD approved for the spreading of manure; or a combination of the above options.

SJVUAPCD Rule 4570 (Confined Animal Facilities, Amended 10/21/2010)

SJVUAPCD Rule 4570 limits emissions of VOC and NH3 from Confined Animal Facilities. Rule 4570's regulatory thresholds include facilities with at least 500 milking cows, 3,500 beef cattle, 7,500 calves, heifers, or other cattle, 400,000 heads of chicken and ducks, 100,000 heads of turkey, 3,000 heads of swine and horses, and 15,000 heads of sheep, goats, or any combination of the two. Rule 4570 is more stringent regarding its applicability compared to South Coast AQMD Rule 223 for milk cows (1,000 milk cows in in South Coast AQMD vs 500 milk cows in SJVAPCD), and for chickens and ducks (650,000 birds in in South Coast AQMD vs. 400,000 birds in SJVAPCD). Rule 4570 also made certain feed and housing menu items mandatory for dairies and poultry facilities. However, South Coast AQMD Rule 1127 has lower applicability thresholds for cows, heifers and/or calves. Rule 223 also has a lower applicability for horse facilities (2,500 in South Coast AQMD vs. 3,000 in SJVUAPCD). In the 2016 AQMP, the feasibility of lowering the applicability threshold was evaluated. It was determined that lowering the applicability threshold would result in 0.20 tpd of NH3 reductions and 0.04 tpd of VOC reductions by 2025.

Other State Policies

California SB 1383, adopted in September 2016, establishes targets to reduce methane emissions from livestock manure management operations and dairy manure management operations. On March 24, 2017, ARB adopted its Short-Lived Climate Pollutant Reduction Strategy (SLCP Plan), outlining future steps for implementing SB 1383 and the need for cooperation. As the plan states, "the State will work to support improved manure management practices through financial incentives, collaboration to overcome barriers, and other market support." South Coast AQMD anticipates that the implementation of SB 1383 would result in co-benefits of VOC and NH3 reductions from livestock manure management operations and dairy manure management

operations. The implementation of SB 1383 is expected to reduce the emissions from this source category.

Conclusion

Based on the above analysis, it is concluded that for this source category, no other feasible measures would result in additional emission reductions for the 2006 PM2.5 standard for this source category_{$\overline{1}$}. Staff will continue to track the implementation of SB 1383 and the corresponding emissions benefits to determine whether future rule amendments may be warranted.

iv. Farming Operations - Greenwaste Composting

PM precursor emissions of VOC and NH3 are emitted from composting of organic waste materials including greenwaste and foodwaste which are regulated by South Coast AQMD Rule 1133.3 (Greenwaste Composting Operations). Although Rule 1133.3 covers foodwaste composting, the level of emissions from foodwaste composting has not been fully characterized, mainly due to the lack of related emissions test data. In the 2016 AQMP, BCM-10 (Emission Reductions from Greenwaste Composting) seeks to reduce VOC and NH3 emissions (1.5 tpd and 0.1 tpd by 2023, respectively) through emerging organic waste processing technology, restrictions on the direct land application of chipped and ground uncomposted greenwaste, and through increased diversion to anaerobic digestion.

In addition to emitting VOC and NH3, the decomposition of organic waste is a significant source of GHG emission. SB 1383, adopted in September 2016, establishes a 50 percent reduction target in the statewide disposal of organic waste from the 2014 level by 2020, and a 75 percent reduction target by 2025. Under SB 1383, CalRecycle has the regulatory authority to achieve the organic waste disposal reduction targets. It also established an additional target that not less than 20 percent of edible food that is currently disposed of is recovered for human consumption by 2025. South Coast AQMD anticipates that the implementation of SB 1383 would result in co-benefits of VOC and NH3 emission reductions from this source category.

Conclusion

Evaluation is underway to update the emission inventory, which will be used in conjunction with implementation of SB 1383 to assess the need of any potential rulemaking to further reduce emissions from this category.

v. 2020 Reasonably Available Control Technology Demonstration

In 2020, a RACT Demonstration was conducted for the South Coast Air Basin based on its Extreme nonattainment classification of the 2015 8-hour ozone standard (herein refers as 2020)

RACT).³⁴). The 2020 RACT Demonstration addressed both Control Techniques Guidelines (CTG) and non-CTG major-³⁵ sources in the Basin emitting the 10 or more tons per year of VOC and NOx. The 2020 RACT Demonstration evaluated over 48 of the U.S. EPA's CTG sources as well as 70 rules, regulations or guidelines adopted from March 2014 to February 2020 by other air districts, state air agencies, and the U.S. EPA. These rules and regulations were compared with the corresponding South Coast AQMD rules and regulations. The 2020 RACT Demonstration concluded that, with the exception of Rule 1115 (Motor Vehicle Assembly Line Coating Operations), South Coast AQMD's current rules for the applicable sources of VOC and NOx meet or exceed the federal RACT requirements. South Coast AQMD Rule 1115 is currently not as stringent as the U.S. EPA's CTG (Automobile and Light-Duty Truck Assembly Coatings) for several coatings and products for facilities emitting greater than 15 pounds per day. In addition, the VOC emission limits in Rule 1115 for several coating types are less stringent than those in the corresponding Antelope Valley Air Quality Management District and San Joaquin Valley Air Pollution Control District's rules. Rule 1115 applies to both light-duty and heavy-duty vehicle assembly lines, whereas the U.S. EPA's CTG applies to automobiles and light-duty trucks. For heavy-duty vehicles, the CTG provides an option to satisfy the requirement through metals products or plastic parts coatings. In the 2014 RACT analysis, all facilities subject to Rule 1115 were heavy-duty vehicles manufacturers, and RACT was fulfilled through South Coast AQMD Rule 1107 (Coatings of Metal Parts and Products). Since then, new light-duty motor vehicle manufacturing facilities are operating in the Basin that are subject to this CTG. Accordingly, lightduty motor vehicle manufacturing emission sources do not meet the U.S. EPA's CTG requirements and South Coast AQMD commits to amend Rule 1115 to meet the CTG requirements. Under South Coast AQMD New Source Review Program (Regulation XIII), the new light-duty motor vehicle manufacturing facilities are required to meet BACT for all emission sources, which by definition represents the "best available control technology." Thus, no additional feasible measure was identified for the Basin from the 2020 RACT Demonstration, which was submitted to the U.S. EPA in August 2020.

vi. <u>Mobile Sources</u>

Since approval of the 2016 SIP, CARB has continued to substantially enhance and accelerate reductions from our mobile source control programs through continued implementation of ongoing programs such as the Truck and Bus Rule, and adoption of new regulations and more stringent engine emissions standards and in-use requirements such as the Heavy-Duty Low NOx Omnibus Regulation approved by the Board on August 27, 2020. Other rules that CARB has adopted since 2016 include: Low Carbon Fuel Standard and Alternative Diesel Fuels Regulation adopted in April 2018, amendments to the Heavy-Duty Vehicle Inspection Program and Periodic Smoke Inspection Program adopted in May 2018, Heavy-Duty Diesel Vehicle Emission Control

³⁴ Draft Final Staff Report for 2015 8-Hour Ozone Standard Reasonably Available Control Technology (RACT) Demonstration, South Coast AQMD, May 2020 (http://www.aqmd.gov/docs/default-source/clean-air-plans/air-quality-management-plans/2022-air-quality-management-plan/ract-draft-final-staff-report.pdf?sfvrsn=23).

³⁵ Major sources that are not covered by the U.S. EPA CTGs are called non-CTG major sources.

System Warranty Regulation Amendments adopted in June 2018, the Innovative Clean Transit rule adopted in December 2018, the Zero Emission Airport Shuttle Bus Regulation adopted in June 2019, the Advanced Clean Trucks Regulation adopted in June 2020, and the Control Measure For Ocean-Going Vessels At Berth And At Anchor adopted in August 2020.

CARB also continues to lower emissions through the use of incentive funding, and other policies and initiatives. These efforts not only ensure that all mobile source sectors continue to achieve maximum emission reductions through implementation of the cleanest current technologies, but also promote the ongoing development of more advanced zero and near-zero technologies. As a result, California's mobile source control programs continue to be the most stringent emissions controls in the nation and provide the implementation of feasible control measures for mobile source sectors.

vii. <u>Transportation Control Measures</u>

The following analysis is an update to the TCM BACM Analysis in the recently approved 2016 South Coast AQMP/2006 PM2.5 Standard SIP, which aims to identify additional feasible measures since the 2016 AQMP.

Review of On-Going Implementation of TCMs in the South Coast Air Basin

In the South Coast Air Basin, TCMs are defined to include the following three main categories of transportation improvement projects and programs that have funding programmed for right-of-way and/or construction in the first two years of the prevailing FTIP per the applicable SIPs as documented in the SCAG's Final 2019 FTIP Guidelines:

- Transit, Intermodal Transfer, and Active Transportation Measures;
- High Occupancy Vehicle (HOV) Lanes, High Occupancy Toll (HOT) Lanes, and their pricing alternatives; and
- Information-based Transportation Strategies.

TCM Selection and TCM Rollover Process – TCMs in the South Coast Air Basin continue to be developed through a continuous and exhaustive process. Projects identified as TCMs in the RTP/SCS are tracked as they get programmed in the FTIP. Only projects that have money programmed for right-of-way and/or construction in the first two years of the FTIP are considered TCMs subject to the Clean Air Act timely implementation requirements. Approximately every two years, as the FTIP is updated, additional TCMs will be added to the South Coast AQMPs/SIPs based on the new FTIP and the FTIP Guidelines. The rollover of TCMs updates the AQMPs/SIPs to include new projects in addition to ongoing projects from previous FTIPs. The rollover is monitored for adherence to the schedule established in the FTIP at the time a project is identified as a committed TCM. The identification of TCMs from the FTIP is agreed upon by both SCAG and the appropriate CTCs. As the FTIP gets adopted every two years, new TCMs emerge and

completed TCMs get removed. This rollover process was included in the 1994 SIP and approved by the U.S. EPA. The rollover process has been refined in the FTIP Guidelines adopted with every FTIP. The rollover process has worked remarkably well and has resulted in hundreds of TCMs being implemented/constructed. Thus, the rollover process produces more than RACM would produce and meets BACM. This ensures that RTP/SCS projects that are potential TCMs will, through the rollover process, eventually become committed TCMs.

TCM Funding – Funding for TCMs traditionally depended mostly on federal & state sources. But with gas tax revenues declining and both federal and state budgets tightly constrained, local agencies in California asked the state legislature for permission to go to the voters in each county for a ½ percent sales tax for transportation. This required a 2/3 voter approval in each county, and all four counties in the South Coast Air Basin won approval and extensions were also subsequently approved. While most counties impose a 0.5 percent sales tax to fund transportation projects, Los Angeles County effectively imposes a permanent two percent sales tax (a combination of four 0.5 percent sales taxes - Proposition A, Proposition C, Measure R, and Measure M) as Measure M increases from 0.5 to one percent upon the expiration of Measure R. Riverside County's Measure A will sunset in 2039, followed by San Bernardino County's Measure I in 2040, and Orange County's Measure M in 2041.

As a result of these local sales measures, the mix of revenues in the current 2019 FTIP is \$19.8 billion local (57 percent), \$8.9 billion state (26 percent), and \$5.9 billion federal (17 percent); while in the recently adopted 2020 RTP/SCS (Connect SoCal), the mix is \$297.2 billion local (60 percent) (of which 57 percent is local sales tax), \$154.8 billion state (32 percent), and \$41.1 billion federal (8 percent).

These local revenues fund mostly capital expenditures for TCM projects. For example, in the current 2019 FTIP, HOV projects receive \$1.3 billion, transit \$9.5 billion, ITS, transportation demand management (TDM), and bicycle/pedestrian combined \$691 million; and in the 2020 RTP/SCS (Connect SoCal), HOV/Express Lane projects receive \$13.4 billion, transit \$66.8 billion, and TDM and active transportation combined \$25.0 billion. HOV projects being funded include widening of SR-111, I-710, SR-55, SR-91, I-405, SR-118, and adding Express Lanes to I-405, I-10, I-605, I-15, SR-71, I-215, and US-101. Transit projects include the BRT Connector, Gold Line extension, Green Line extension, Redline extension, and West Valley Connector.

Extraordinary efforts have been undertaken to pass or extend local sales taxes for transportation in the South Coast region and continu<u>e</u>ed to be successful. The effort to organize and pass or extend these local sales taxes goes well beyond what could have been expected and provides funding for TCMs which could not have been built without these local efforts. These efforts are certainly BACM, not just in revenue raised but without which, none of the major TCMs in transit rail, HOV, etc. could have been financed and constructed.

Review of TCMs Implemented in All Serious PM2.5 Nonattainment Areas There are five Serious PM2.5 nonattainment areas in this country:

- South Coast Air Basin, California
- San Joaquin Valley, California
- Fairbanks, Alaska
- Provo, Utah
- Salt Lake City, Utah

SCAG performed an updated review of all new PM2.5 SIPs in these areas for available TCMs. SCAG also considered TCMs discussed and reviewed at numerous SCAG's Transportation Conformity Working Group (TCWG) meetings as part of the 2019 FTIP, 2020 RTP/SCS (Connect SoCal), and 2021 FTIP development. The review found that no new TCMs were identified for consideration from control programs both within and outside of the South Coast Air Basin. In addition, the review continued to find that TCM commitments are rarely made in other Serious PM2.5 nonattainment areas; Compared to the other Serious nonattainment area under the 2006 PM2.5 standard, the South Coast region continued to commit much greater level of funding for TCMs.

Conclusion

The above updated analysis demonstrates that the TCM projects being implemented in the South Coast Air Basin continue to constitute BACM, and no additional feasible TCM could be identified.

- The South Coast region continues to implement a much more robust TCM selection process, commit a much greater level of funding for TCMs, has increased and will continue to increase the TCM infrastructure than other PM2.5 nonattainment areas.
- No new TCMs were identified for consideration from TCM programs both within and outside of the South Coast region.
- The exclusion justifications for those measures referenced in the previous BACM analysis continue to be valid because those measures cannot be implemented due to lack of implementation authority, no or non-quantifiable emission reduction benefits, not feasible, or not cost-effective.

Reasonable Further Progress

The CAA requires that SIPs for most nonattainment areas demonstrate reasonable further progress (RFP) towards attainment through emission reductions phased in from the time of the SIP submission until the attainment date. The RFP requirements in the CAA are intended to ensure that there are sufficient emission reductions in each nonattainment area to attain the NAAQS by the applicable attainment date. Per CAA Section 171(1), RFP is defined as:

"such annual incremental reductions in emissions of the relevant air pollutant as are required by this part or may reasonably be required by the Administrator for the purpose of ensuring attainment of the applicable national ambient air quality standard by the applicable date."

As stated in subsequent federal regulation, the goal of the RFP requirements is for areas to achieve generally linear progress toward attainment. To determine RFP for the attainment date, the U.S. EPA guidance states that the plan should rely only on emission reductions achieved from sources within the nonattainment area. Section 172(c)(2) of the CAA requires that nonattainment area plans show ongoing annual incremental emissions reductions toward attainment, which is commonly expressed in terms of benchmark emissions levels or air quality targets to be achieved by certain interim milestone years.

For PM2.5 nonattainment areas, in addition to the CAA Title I, Part D, Subpart 1 (*General Requirements*) RFP requirements, Subpart 4 (*Provisions for PM*) Section189(c)(1) introduces the requirement for states to submit quantitative milestones for both "moderate" and "serious" areas. Milestones are to be achieved every three years until the area is re-designated attainment and demonstrate RFP. As stated in the U.S. EPA's final rule for "*Fine Particulate Matter National Ambient Air Quality Standards: State Implementation Plan Requirements*" (81 FR 58010), the statutory Serious area attainment plan must contain quantitative milestones to be achieved by 7.5 years from the area's date of designation of nonattainment. In the case of the 2006 24-hour PM2.5, the effective date of designation is December 14, 2009, and thus the first milestone year is 2017. The final rule (81 FR 58010) also requires that all Serious area attainment plans to contain one additional quantitative milestone to be met in the 3-year period beyond the attainment date. The 2016 AQMP included the RFP and quantitative milestone analysis for the 2006 PM2.5 standard for the Basin as a Serious nonattainment area. Following U.S. EPA guidance, the milestone years included in the 2016 AQMP RFP demonstration were 2017 (7.5 years from designation) and 2020 (post-attainment milestone).

Since the 2016 AQMP already addressed the RFP requirements for the 2006 PM2.5 standard up to 2017, this RFP demonstration continues from the last RFP milestone year of 2017 to the new attainment year of 2023 and post attainment milestone year of 2026. Emission reductions required under an RFP plan for PM2.5 are directly emitted PM2.5 and applicable precursor air pollutants. As describe<u>d</u> in Chapter 3 – Base-Year and Future Emissions, the base year of this Plan is 2018, which also serves as the base year for purposes of tracking RFP. Table 6-2 presents the PM2.5 and PM2.5 precursors emissions for the base year and the RFP milestones years. A more detailed breakdown of the emissions inventory by major source category can be found in Appendix I of this Plan.

(Annual Average – Tons per Day)									
	VOC NOx SOx PM2.5 NH3								
2018	369.2	370.5	14.0	62.4	73.0				
2020	357.0	338.6	14.9	62.4	72.0				
2023	344.8	276.6	15.2	61.9	71.6				
2026	337.6	265.5	15.5	62.0	71.7				

TABLE 6-2Baseline Emissions for Base Year and Milestone Years
(Annual Average – Tons per Day)

As previously stated, RFP means the annual incremental reductions in emissions of direct PM2.5 and PM2.5 precursors which are necessary to ensure attainment of the applicable PM2.5 NAAQS as expeditiously as practicable. RFP should demonstrate that by the end of the calendar year for each milestone date for the area, pollutant emissions will be at levels that reflect either generally linear progress or stepwise progress in reducing emissions on an annual basis between the base year and the attainment year. Based on the modeling analysis as presented in Chapter 5 of this Plan, attainment of the 2006 PM2.5 standard is expected in 2023 relying on reductions in baseline emissions. As such, the required annual percent reduction needed to show linear progress is determined from the difference between baseline emissions in the 2018 base year and the 2023 attainment year. Table 6-3 summarizes the RFP calculations.

ROW	CALCULATION STEP	VOC	NOx	SOx	PM2.5	NH3
1	2018 Base Year Emissions (tpd)	369.2	370.5	14.0	62.4	73.0
2	2023 Baseline Emissions (tpd)	344.8	276.6	15.2	61.9	71.6
3	Annual Reduction Needed to Show Linear Progress (tpd)	4.9	18.8	-0.2	0.1	0.3
4	2020 Target Needed to Show Linear Progress (tpd)	359.4	332.9	14.5	62.2	72.4
5	2020 Baseline Emissions (tpd)	357.0	338.6	14.9	62.4	72.0
6	2020 Projected Shortfall (tpd)	0	5.68	0.39	0.20	0

TABLE 6-3

Summary of 24-Hour PM2.5 Reasonable Further Progress Calculation

Row Description

Row 1: The 2018 base year emissions taking into account existing rules and projected growth

Row 2: The 2023 attainment year baseline emissions taking into account existing rules and projected growth

Row 3: [(Row 1 – Row 2) /5]

Row 4: Row 1 – (Row 3 x 2)

Row 5: Projected 2020 milestone baseline emissions taking into account existing rules and projected growth Row 6: Row 5 – Row 4; Negative numbers are denoted as zeros, representing no shortfall As described in Chapter 3 - Base-Year and Future Emissions, the baseline inventory reflects regulations and programs adopted by South Coast AQMD as of December 2015 and by CARB as of November 2015. Regulations reflected in EMFAC2017 are included in the on-road mobile emissions. The rules and regulations incorporated in the baseline emissions have been SIP-approved. Key rules and regulations contributing to the emission reductions in future baseline emissions are used as milestones to track RFP. The RFP milestones for all the required years for PM2.5 and its precursors are also used to address the quantitative milestone requirements, and are described in the next section under "Quantitative Milestone".

As demonstrated in Table 6-3, the annual reduction needed to demonstrate linear progress is determined based on the difference between baseline emissions in 2018 and 2023. For the milestone year of 2020, the emission targets needed to show linear progress are compared with the 2020 baseline emissions.

For VOC and NH3, 2020 baseline emissions (row 5) are below the 2020 target levels (row 4). <u>The</u> 2020 baseline emissions for VOC and NH3 exceed the target reductions by 24% and 67%, respectively. Therefore, linear progress is achieved for the two PM precursors.

SOx emissions show a marginal increase from 2018 to 2023. However, the small marginal increase in SOx would likely result in only a small increase in sulfate mass. Ambient PM2.5 chemical composition data confirms marginal contribution of sulfate mass to the ambient PM2.5 mass. For the high PM days during winter where PM2.5 levels exceed the 24-hour PM2.5 standard, high fractions of nitrate and organic carbon but small amount of sulfate are observed.³⁶ Therefore, SOx are expected to have de minimis impacts on ambient 24-hour PM2.5 concentrations in the Basin.

As for NOx, emissions reduce from 370.5 tons per daytpd in 2018 to 276.6 tons per daytpd in 2023. In 2020, baseline NOx emission is 338.6 tons per daytpd, which is 5.68 tons per daytpd above the 2020 target level. Nonetheless, NOx has been reduced by 31.9 tons per daytpd between 2018 and 2020, achieving 85% of the linear progress target in 2020, demonstrating significant progress towards attainment. Mobile source accounts for over 80% of NOx emissions in the Basin. CARB's existing regulations will provide considerable amount of NOx reductions from mobile sources in the next few years. Specifically, CARB's On-Road Heavy-Duty Diesel Vehicles Regulation (Truck and Bus regulation) and In-Use Off-Road Diesel-Fueled Fleets Regulation will provide significant NOx reductions from the heavy-duty trucks and off-road equipment by 2023. Existing regulations as well as recently adopted regulations, described in Chapter 4 of this Plan, will provide sufficient and surplus NOx reductions for attainment in 2023.

³⁶ 2016 AQMP, Appendix V, Figures V-7-2 through V-7-5. Available at <u>https://www.aqmd.gov/docs/default-source/clean-air-plans/air-quality-management-plans/2016-air-quality-management-plan/final-2016-aqmp/appendix-v.pdf?sfvrsn=10.</u>

Emissions of directly emitted PM2.5 decrease from 62.4 tons per daytpd in 2018 to 61.9 tons per daytpd in 2023. In 2020, PM2.5 emissions stayed at the same level as 2018. The mMajority of the PM2.5 reductions in 2023 come from the Truck and Bus regulation, in which significant reductions are assumed to occur in the last year of its implementation schedule. Nonetheless, some rules and regulations have been adopted / amended recently which provide additional PM2.5 reductions beyond the 2020 baseline emissions. In May 2018, CARB adopted "Amendments To The Heavy-Duty Vehicle Inspection Program And Periodic Smoke Inspection Program"³⁷(hereafter, HDVIP and PSIP amendments) which became effective on July 1, 2019. These amendments are expected to achieve additional PM2.5 emission reductions of 0.203 tons per daytpd³⁸ in 2020. The HDVIP and PSIP amendments have been submitted to the U.S. EPA for SIP approval, and are currently pending the U.S. EPA's review and actions. In addition, South Coast AQMD Rule 445 (Wood-Burning Devices) was amended in June 2020 to address the CAA contingency measure requirements for the PM2.5 standards. The 2020 amendments extended the No-Burn day Basinwide requirement when the daily PM2.5 air quality is forecast to exceed 30 μ g/m³ in any source receptor area, providing additional PM2.5 reduction benefits of 0.035 tons per daytpd beyond those incorporated in the 2020 baseline (only half of the reductions are counted given the 2020 curtailment season begins in November 2020). The curtailment threshold will automatically be lowered upon the EPA's finding of failure to fulfill specific requirements as set forth in 40 CFR § 51.1014(a). Given U.S. EPA's determination of the Basin's failure to attain the 2006 PM2.5 standard, the curtailment threshold is lowered from 30 μ g/m³ to 29 μ g/m³ for the upcoming curtailment season in 2020, resulting in 0.029 tons per daytpd of reductions in PM2.5. The recent amendments to Rule 445 have been submitted to the U.S. EPA for SIP approval, and are currently pending the U.S. EPA's review and actions. As such, the amendments of Rule 445 and the HDVIP and PSIP yield approximately 0.27 tons per daytpd of PM2.5 reductions, exceeding the required reduction of 0.2 tpd in 2020.

For the 2026 post attainment milestone year, given that the attainment in 2023 was demonstrated using baseline emissions, the baseline emissions (as presented in Table 6-2) are also used to track RFP in 2026. In addition to the SIP-approved rules and regulations reflected in the 2026 baseline emissions, South Coast AQMD's Rule 445 and CARB's HDVIP and PSIP, as described in the above paragraph, will provide additional reductions in directly emitted PM2.5 emissions in 2026.

Note that newly adopted rules and regulations, described in greater detail in Chapter 4 under *South Coast AQMD Adopted Rules and Programs Since 2016 AQMP But Not Yet Reflected in the Inventory* and *CARB Recent Regulations Adopted But Not Yet Reflected in the Inventory*, will provide additional emission reduction benefits beyond the baseline emissions, hence providing "surplus" reductions in the milestone year of 2020 and beyond. With the exception of South Coast

³⁷ Amendments to the Heavy-Duty Vehicle Inspection Program and Periodic Smoke Inspection Program.

https://ww2.arb.ca.gov/rulemaking/2018/heavy-duty-vehicle-inspection-program-and-periodic-smoke-inspection-program ³⁸ Staff Report: Initial Statement of Reasons, p. 33, Table 6: Projected Annual PM Emissions Benefits (TPD) for San Joaquin Valley and South Coast Air Basin.

AQMD's Rule 445 and CARB's HDVIP and PSIP, the newly adopted rules and regulations are not relied upon to demonstrate RFP.

Quantitative Milestones

Pursuant to CAA Section 189(c)(1), an attainment Plan must include specific quantitative milestones that demonstrate RFP toward attainment of the applicable PM2.5 NAAQS in the area. Quantitative milestones are designed to track RFP, to track progress in achieving the minimum 5 percent annual emission reductions as well as control measures needed for expeditious attainment. Accordingly, this Plan must include milestones to be achieved by no later than a milestone date of 13.5 years from the date of designation of the area, and every three years thereafter, until the milestone date that falls within three years after the applicable attainment date.³⁹ At a minimum, each quantitative milestone Plan must include a milestone for tracking progress achieved in implementing the SIP control measures by each milestone date. Since the 2016 AQMP already addressed the quantitative milestone planning requirements for the 2006 PM2.5 standard up to 2020_{2}^{40} , this quantitative milestone plan continues from the last milestone year of 2020 to the new attainment year of 2023 and the post attainment milestone year of 2026. Table 6-2 provides the baseline emissions for the milestone years of <u>2020</u>, 2023 and 2026.

Based on the modeling analysis described in Chapter 5 of this Plan, attainment of the 2006 PM2.5 standard is expected in 2023 relying on reductions in baseline emissions. As presented earlier in this Chapter, the 5% annual reductions will be achieved from NOx reductions in baseline emissions. As such, baseline emissions of PM2.5 and all PM2.5 precursors are used to track RFP and baseline emissions of NOx are used to track progress in achieving the minimum 5 percent annual emission reductions requirements.

Quantitative Milestones for South Coast AQMD Stationary Source Regulations

Baseline emissions, as shown in Table 6-3, incorporate emission reductions achieved from control measures that are already adopted as regulations. For example, the 2023 baseline emission is the projection from 2018 and it incorporates population and economic growth as well as all adopted control measures that will be implemented (partially or fully) by December 31, 2023. Table 6-5 provides a list of the South Coast AQMD's adopted rules and regulations for stationary sources that are scheduled to be implemented beyond 2018, accounting for the reductions in the baseline emissions of the future milestone/attainment years. South Coast AQMD will be reporting on the implementation of the rules listed in Table 6-5 as part of the <u>2020</u>, 2023 and 2026 quantitative milestones.

³⁹ 40 CFR 51.1013 Quantitative Milestone Requirements.

⁴⁰ The quantitative milestone report for 2020 is due March 31, 2021.

TABLE 6-5

Implementation Schedule of South Coast AQMD Adopted Rules and Regulations for Reasonable Further Progress per Milestone Year

	2020 Quantitative Milestone Year	2023 Attainment Year	2026 Quantitative Milestone Year
	<u>Rule 1146.2 ^a</u>	Rule 1146.2 *	
NOx	<u>Rule 1147 ^b</u>	Rule 1147 ^b	
NUX	RECLAIM ^b	RECLAIM ^b	
	<u>Rule 1111^c</u>	Rule 1111 ^c	Rule 1111 ^c
SOx	RECLAIM ^d	RECLAIM- ⁴	

^a Full implementation achieved in 2020

^b Full implementation achieved in 2022

^c Reductions achieved annually with full implementation in 2035

^d Full implementation achieved in 2019

Quantitative Milestones for State Mobile Source Regulations

The RFP and quantitative milestone demonstrations in this Plan rely, in part, on NOx reductions from California mobile source regulations. The most significant of these regulations are included as quantitative milestones in <u>2020</u>, 2023 and 2026.

For the 2020 milestone year, CARB will demonstrate the progress achieved in implementing the following control measures:

1. Implementation of the On-Road Heavy-Duty Diesel Vehicles Regulation through 2020

2. Implementation of the In-Use Off-Road Diesel-Fueled Fleets Regulation through 2020

For the 2023 milestone year, CARB will demonstrate the progress achieved in implementing the following control measures:

- 1. Implementation of the On-Road Heavy-Duty Diesel Vehicles Regulation through 2023
- 2. Implementation of the In-Use Off-Road Diesel-Fueled Fleets Regulation through 2023

For the 2026 milestone year, CARB will demonstrate the progress achieved in implementing the following control measures:

1. Implementation of In-Use Off-Road Diesel-Fueled Fleets Regulation between 2023 and 2026. By 2023, the requirements for large and medium fleets in this regulation will be implemented, but deadlines for small fleets continue through 2028. A small fleet is defined as a fleet of off-road diesel vehicles belonging to a municipality whose fleet cumulatively produces less than or equal to 1,500 horsepower (hp), a small business whose fleet

produces less than or equal to 1,500 hp, or a municipality fleet in a low-population county; and

2. Implementation of the Innovative Clean Transit (ICT) regulation. Beginning in 2026, the ICT requires that 50 percent of new buses purchased by large transit agencies are zeroemission buses (ZEBs), and 25 percent of new buses purchased by small transit agencies are ZEBs.

CARB will work closely with South Coast AQMD to report on the milestones identified in this Plan for the applicable milestone years.

Transportation Conformity

Section 176(c) of the Federal CAA establishes transportation conformity requirements which are intended to ensure that transportation activities do not interfere with air quality progress. The CAA requires that transportation plans, programs, and projects that obtain federal funds or approvals *conform to* applicable state implementation plans (SIP) before being approved by a Metropolitan Planning Organization (MPO). Conformity to a SIP means that proposed activities must not:

- (1) Cause or contribute to any new violation of any standard,
- (2) Increase the frequency or severity of any existing violation of any standard in any area, or
- (3) Delay timely attainment of any standard or any required interim emission reductions or other milestones in any area.

A SIP that analyzes the region's total emissions inventory from all sources is necessary for purposes of demonstrating reasonable further progress $(RFP)_{2}^{41}$, and attainment_ 2^{42} . The portion of the total emissions inventory from on-road highway and transit vehicles in these analyses becomes the "motor vehicle emissions budget." ⁴³ Budgets are set for each criteria pollutant or its precursor(s), for all RFP milestone years and the attainment year. Subsequent transportation plans and programs produced by transportation planning agencies are required to conform to the SIP by demonstrating that the emissions from the proposed plan, program, or project do not exceed the budget levels established in the applicable SIP.

⁴¹ RFP is defined as annual incremental reductions in emissions of the relevant air pollutant for ensuring attainment of the applicable National Ambient Air Quality Standard by the region's attainment year.

 $^{^{42}}$ Areas with concentrations of criteria pollutants that are below the levels established by the National Ambient Air Quality Standards (i.e., 24-hr: 35 µg/m³) are considered attainment.

⁴³ Federal transportation conformity regulations are found in 40 CFR Part 51, subpart T – Conformity to State or Federal Implementation Plans of Transportation Plans, Programs, and Projects Developed, Funded or Approved Under Title 23 U.S.C. of the Federal Transit Laws. Part 93, subpart A of this chapter was revised by the EPA in the August 15, 1997 Federal Register.

PM2.5 Requirements for Conformity

The U.S. EPA has promulgated separate rule makings addressing the PM2.5 emission categories and precursors that must be considered in PM2.5 transportation conformity determinations.

PM2.5 Motor Vehicle Emission Category Requirements

Guidance on the motor vehicle emission categories that must be considered in transportation conformity determinations can be found in the July 1, 2004, Final Rule amending the Transportation Conformity Rule to implement criteria and procedures for the 8-hour ozone and PM2.5 standards:⁴⁴:

[A]ll regional emissions analyses in PM2.5 nonattainment and maintenance areas [must] consider directly emitted PM2.5 motor vehicle emissions from the tailpipe, brake wear, and tire wear...Sections IX. and X. [of the Final Rule] provide information on when reentrained road dust and construction-related dust must also be included in PM2.5 conformity analyses...[T]he analysis for direct PM2.5 must include:

- tailpipe exhaust particles,
- brake and tire wear particles,
- re-entrained road dust, if before a SIP is submitted to U.S. EPA or the state air agency has made a finding of significance or if the applicable or submitted SIP includes re-entrained road dust in the approved or adequate budget, and
- fugitive dust from transportation-related construction activities, if the SIP has identified construction emissions as a significant contributor to the PM2.5 problem.⁴⁵

PM2.5 Motor Vehicle Emission Precursor Requirements

Following the July 1, 2004, Final Rule identifying the motor vehicle emission categories that must be considered in transportation conformity determinations, U.S. EPA issued the May 6, 2005, Final Rule⁴⁶ amending the Transportation Conformity Regulation. In this Final Rule, U.S. EPA identifies four transportation-related precursors that result in PM2.5 formation—nitrogen oxides (NO_X), volatile organic compounds (VOCs), sulfur oxides (SO_X),⁴⁷, and ammonia (NH₃)—for consideration in the conformity process in PM2.5 nonattainment and maintenance areas.⁴⁸, Of these PM2.5 precursors, the Final Rule indicates NO_X must be included in the regional transportation conformity determination unless it is found to be an insignificant contributor to the formation of PM2.5 in the region, per Section 93.102(f) of the Conformity Regulation.⁴⁹,

⁴⁴ 69 FR 40004.

 $^{^{45}}$ 69 FR 40331-40333. Codified in Sections 93.102(b)(1) and (3) and Section 93.122(f) of the Conformity Regulation. 46 70 FR 24280.

⁴⁷ U.S. EPA revised the transportation conformity rule to revise PM2.5 precursors from SO_X to SO_2 for consistency with the broader PM2.5 implementation strategy. (73 FR 4435).

⁴⁸ 70 FR 24282. Codified in Sections 93.102(b)(2)(iv) and (v) of the Conformity Regulation.

⁴⁹ 70 FR 24282. Codified in § 93.119(f)(9) and (10) of the Conformity Regulation.

Conversely, VOCs, SO₂, and NH₃ are not required unless these precursors are found to be significant contributors to the formation of PM2.5 in the region. If it is determined through the SIP process that the on-road contribution of a precursor is a significant contributor to the formation of PM2.5 in the region, then an emissions budget must be prepared for that precursor in the SIP and MPOs are required to provide a conformity determination for each precursor for which there is an adequate or approved budget in the SIP.⁵⁰

Conformity Budgets

The South Coast AQMD Section 189(d) Plan establishes motor vehicle emission budgets for primary emissions of PM2.5 from vehicle exhaust, tire and brake wear, and the precursors of VOC and NOx. Based on the criteria from Section 93.109(f), SO₂ and NH₃ are not found to be significant. In addition, re-entrained road dust from paved and unpaved road travel and road construction dust are determined to be significant. This section discusses transportation conformity emissions budgets and an emissions trading mechanism for the 24-hour PM2.5 NAAQS in the South Coast Air Basin. Annual average daily emissions are used in the Plan consistent with the progress and attainment demonstration for the 24-hour PM2.5 standard. Consequently, conformity budgets have been set for annual average daily emissions in the analysis years 2023 and 2026. The emissions budgets presented below use EMFAC2017 (V.1.0.3) with Southern California Association of Governments (SCAG) activity data (VMT and speed distributions). The activity data are from SCAG's 2016 RTP (adopted by the SCAG Board on April 7, 2016), and are consistent with the RFP and attainment demonstration for the SIP.

The California Air Resources Board (CARB) staff released a revised emission rate program, EMFAC2017, which updates the emission rates and planning assumptions used in calculating conformity budgets. EMFAC2017 was approved for use in SIPs and transportation conformity by U.S. EPA on August 15, $2019_{2.51}^{51}$. The recently approved Safer Affordable Fuel-Efficient (SAFE) Vehicles Rule for Model Years 2021-2026 Passenger Cars and Light Trucks, ⁵², effective June 29, 2020, has impacted some of the underlying assumptions in the EMFAC2017 model. Hence, the emissions output from the EMFAC2017 model were adjusted to account for the emissions impact of the SAFE rule. Emissions for re-entrained paved road dust, re-entrained unpaved road dust, and road construction dust are based on California Emissions Projection Analysis Model (CEPAM).⁵³.

⁵³ CARB, California Emissions Projection Analysis Model.

⁵⁰ 70 FR 24287.

⁵¹ U.S. EPA approved EMFAC2017 for use in transportation conformity and SIPs on August 15, 2019. https://www.govinfo.gov/content/pkg/FR-2019-08-15/pdf/2019-17476.pdf.

⁵² U.S. EPA, The Safer Affordable Fuel-Efficient (SAFE) Vehicles Rule for Model Years 2021-2026 Passenger Cars and Light Trucks on April 30, 2020 <u>https://www.epa.gov/regulations-emissions-vehicles-and-engines/safer-affordable-fuel-efficient-safe-vehicles-final-rule.</u>

https://www.arb.ca.gov/app/emsinv/fcemssumcat/fcemssumcat2016.php?ga=2.3640688.1164753250.1599289357-1384337407.1582433658.

The transportation conformity budgets presented below were developed in consultation with SCAG, South Coast AQMD, and U.S. EPA. Budgets use emissions for an average annual day, consistent with the on-road emissions inventory and attainment demonstration, using the following method:

- Calculate the on-road motor vehicle emissions totals for the appropriate pollutants (VOC, NOx and PM2.5) from EMFAC2017 and apply adjustments to account for SAFE vehicle rule.
- Combine on-road vehicle emissions with re-entrained paved road dust, reentrained unpaved road dust, and road construction dust emissions from CEPAM 1.05 and round each total up to the nearest ton

The emission budgets under this Plan for VOC, NOx, and PM2.5 for the attainment year (2023) and the post-attainment year (2026) are summarized in Table 6-6.

DRAFT SCAB PM2.5 Transportation Conformity Budget (annual average tons per day)								
	2023 2026							
	VOC	NOx	PM2.5	VOC	NOx	PM2.5		
On-Road Emissions*	57.61	99.90	9.97	49.73	92.64	9.90		
Paved Road Dust			7.95			8.06		
Unpaved Road Dust			0.59			0.58		
Road Construction Dust			0.27			0.28		
Total	57.61	99.90	18.78	49.73	92.64	18.83		
Conformity Budget^	58	100	19	50	93	19		

TABLE 6-6

Draft Transportation Conformity Budgets* for the 2006 24-hour PM2.5 Standard in the South Coast Air Basin (Annual average tons per day)

* Includes SAFE Vehicle Rule Adjustments, ^ Rounded to nearest whole integer

Activity data source: SCAG 2016 RTP, adopted by the SCAG Board on April 7, 2016.

Section 93.124(b) of the federal conformity rule allows for the SIP to establish emissions trading mechanisms between budgets for pollutants or precursors, or among budgets allocated to mobile and other sources. The emissions trading mechanism for the 24-hour standard is not being revised from that submitted for the 2016 South Coast AQMP. The trading mechanism established the approximate weighting ratios of the precursor emissions for 24-hour PM2.5 formation in equivalent tons per daytpd of NOx as 0.3 for VOC and 14.8 for PM2.5 as summarized in Table 6-

7. In other words, reducing one ton of VOC is equivalent to reducing 0.3 tons of NOx and reducing one ton of PM2.5 is equivalent to reducing 14.8 tons of NOx. This mechanism allows emissions below the budget for one pollutant to be used to supplement another pollutant exceeding the budget based on the ratios established above. All calculations should be clearly documented when using this trading mechanism to demonstrate a transportation plan, transportation improvement program, or project conforms with the SIP's motor emissions budget.

As outlined in the 2016 AQMP, the trading ratios are defined by the 24-hour PM2.5 regional modeling attainment demonstration. Briefly, NOx emissions reductions are scaled to the reduction of Basin ammonium nitrate (including water bonding). Similarly, reductions of VOC are scaled to changes in the organic carbon species while reductions in directly emitted particulates are scaled to the projected changes in the elemental carbon and "others" portions of the PM2.5 mass. Table 6-7 summarizes the trading equivalencies in tons per day (tpd).

lin	ng Equivalencies for 24-hour PM2.5 Motor Vehicle Emissions Budge								
	ONE TON OF	IS EQUIVALENT IN TERMS OF PM2.5 FORMATION TO THIS MANY TONS OF							
		NOx÷	VOC÷	PM2.5÷					
	NOx	1	3.151	0.067					
	VOC	0.317	1	0.021					
	PM2.5	14.833	46.792	1					

 TABLE 6-7

 Trading Equivalencies for 24-hour PM2.5 Motor Vehicle Emissions Budgets*

*Table is from Table VI-D-5 in the 2016 AQMP

An example of how the trading mechanism would work follows; if the amount of NOx calculated exceeds the budget by 0.75 tpd, then that overage could be offset by trading 2.36 tpd of excess VOC emissions reductions (e.g. 3.151 VOC/1 ton of NOx x 0.75 tpd NOx required = 2.36 tpd VOC). In this case, "excess" VOC emission reductions would be those beyond what are needed to meet the VOC budget. Similarly 0.050 tpd of directly emitted PM2.5 emissions below the budgeted amount could also be traded to the NOx emissions category and subtracted from the NOx total to allow NOx to meet its budget. In other words, the trading mechanism can be multipollutant and multi-directional. It should be noted that the trading calculations are performed prior to the final rounding to demonstrate conformity with the budgets.

Fulfillment of New Source Review Requirements

The CAA requires permits for the construction and operation of new or modified major stationary sources (Title 1, Part D, Subpart 1, Section 172(c)). New Source Review (NSR) for major and in some cases minor sources of PM2.5 and its precursors is presently addressed through the South Coast AQMD's NSR and RECLAIM programs (Regulations XIII and XX, respectively). Both programs are applicable to sources located in the South Coast AQMD jurisdiction, including the

South Coast Air Basin and the Coachella Valley. Regulation XIII establishes the federal and State mandated pre-construction review program for new, modified, or relocated sources. The NSR program is a critical component of the South Coast AQMD's attainment strategy and ensures that all new and modified sources install BACT and their emission increases are fully offset with creditable emission reductions. Rule 1302 specifies the definitions used in Regulation XIII. Rule 1325 was adopted June 3, 2011 to incorporate the U.S. EPA's requirements for PM2.5 into Regulation XIII. The rule mirrors federal requirements which include the definition of major source, significant emissions rate, offset ratios, and the applicability requirements of Lowest Achievable Emission Rate (LAER), facility compliance, offsets, and control of PM2.5 precursors. Under existing NSR and RECLAIM programs, major stationary sources of NOx and SOx are already subject to emission offsets. Both VOC and ammonia emissions are subject to BACT under the existing NSR at a zero threshold. VOC emissions are also required to be offset when a new or modified source has the potential to emit 4 tons per year or more of VOC. Ammonia emission sources have not historically been subject to NSR offset requirements. However, for permitted ammonia sources, South Coast Rule 1303 (NSR Requirements) requires denial of "the Permit to Construct for any relocation, or for any new or modified source which results in an emission increase of any nonattainment air contaminant, any ozone depleting compound, or ammonia, unless BACT is employed for the new or relocated source or for the actual modification to an existing source." BACT shall be at least as stringent as LAER as defined in the federal Clean Air Act Section 171(3) [42 U.S.C. Section 7501(3)]).

Major Source Threshold

The NSR permitting program relies on emissions thresholds to determine when certain requirements apply to new stationary sources and to modifications of existing stationary sources. If a new or modified facility will emit PM2.5 or PM2.5 precursor emissions greater than the major source threshold, the facility is considered a major source. Under a Serious nonattainment classification, the major source threshold is defined as a potential to emit 70 or more tons per year of PM2.5 or PM2.5 precursors. To comply with federal requirements for Serious nonattainment areas, Rule 1325 has been amended on November 4, 2016 to update the Major Polluting Facility definition to align the associated major source emission threshold at 70 tons per year for PM2.5 and PM2.5 precursors. VOC and ammonia were added to the Rule 1325 definition of Precursors and a VOC and ammonia threshold at 40 tons per year was added as part the definition of Significant. The SOx Major Polluting Facility threshold identified in Rule 1302 was also lowered from 100 to 70 tons per year.

PM Precursor Requirement in Nonattainment NSR

CAA Subpart 4 Section 189(e) states that control requirements applicable to plans in effect for major stationary PM sources shall also apply to major stationary sources of PM precursors, except where such sources do not contribute significantly to PM levels which exceed the standard in the area. In August 2016, the U.S. EPA issued the Final Rule of *"Fine Particle Matter National"*

Ambient Air Quality Standards: State Implementation Plan Requirements" (81 FR 58010) that requires states to evaluate and adopt control measures for direct PM2.5 and all four PM2.5 precursors from stationary, mobile and area sources, unless states could make the appropriate precursor demonstration to demonstrate that contribution of a precursor insignificant. Specifically, a "nonattainment new source review (NNSR) demonstration" is required in order to establish that sources of the particular precursors need not be regulated for the purpose of the NNSR permitting program. As discussed previously, Rule 1325 was amended to address all precursors of PM2.5 including NOx, VOC, ammonia and SOx.

As such, it is concluded that<u>the</u> South Coast AQMD's New Source Review Regulations already addressed the NSR requirements for a Serious nonattainment area, and no additional action is needed.

Contingency Measures

Clean Air Act Section 172(c)(9) requires a State Implementation Plan (SIP) to provide for the implementation of specific measures to be undertaken if the nonattainment area fails to make RFP, or to attain the NAAQS by the applicable attainment date. Such contingency measures need to take effect in any such case without further action by the State or the Administrator. The U.S. EPA provides further details in the Fine Particulate Matter National Ambient Air Quality Standards: State Implementation Plan Requirements (81 Fed. Reg. 58010, Aug 24, 2016; hereafter referred as "PM2.5 Implementation Rule").⁵⁴ According to the PM2.5 Implementation Rule, contingency measures should provide for emission reductions approximately equivalent to either one (1) year's worth of air quality improvement or 1 year's worth of reductions needed for RFP. The following sections describe how South Coast Air Basin satisfies the contingency measure requirements for attainment of the 2006 24-hour PM2.5 standard. The current demonstration has two parts: 1) a contingency measure that satisfies a 'triggering mechanism' requirement set by the U.S. EPA based on the *Bahr* case, and 2) an evaluation of the emission reductions equivalent to 1 year's worth of progress.

Rule 445 (Wood-Burning Devices)

To comply with the attainment contingency requirements, South Coast AQMD amended Rule 445 (Wood-Burning Devices) on June 5, 2020. The recent amendment requires the residential wood burning curtailment to be expanded to the entire Basin, compared to the previous rule which mandates a curtailment in a specific Source Receptor Area (SRA) where the SRA is forecast to exceed $30 \mu g/m3$ of PM2.5, or requires a mandatory winter burning curtailment in the entire South Coast Air Basin where PM2.5 is forecast to be higher than $30 \mu g/m3$ at a SRA which has recorded a violation of the federal 24-hour PM2.5 NAAQS for either of the two previous three-year design value (DV) periods. The DV is the three-year average of the annual 98th percentile of the 24-hour values of monitored ambient PM2.5 data. The amendment also contains four contingency

⁵⁴ Document available at https://www.govinfo.gov/content/pkg/FR-2016-08-24/pdf/2016-18768.pdf.

measures, each of which will impose lower curtailment thresholds to comply with the requirements listed in 40 CFR §51.1014(a). The estimated PM2.5 emission reductions anticipated from the expansion of the curtailment to the entire Basin is 25.4 tons per year (tpy). The reductions by imposing thresholds of 29, 28, 27 and 26 ug/m3 are expected to be 20.9, 20.9, 13.9 and 19.1 tpy, respectively. Each subsequent finding by the U.S. EPA will trigger increasingly stringent requirements by lowering the threshold in the rule that will lead to additional emission reductions. Since the U.S. EPA has recently finalized its finding of the South Coast Air Basin's failure to attain the 2006 24-hour PM2.5 standard in 2019, the curtailment threshold will be lowered to 29 ug/m3.

One Year's Worth of Emission Reductions

While Rule 445 satisfies a 'triggering mechanism' requirement set by the U.S. EPA based on the *Bahr* case, the reductions from the rule alone are not adequate to satisfy the 1-year's worth of progress, which is defined as the total emission reductions to occur from 2018 to 2023 divided by 5 years, as shown in Table 6-8. However, additional surplus reductions available through other regulations and programs in place will ensure that the 1-year's worth of progress is achieved. Table 6-9 presents the emission reductions from recently adopted regulations and programs by CARB and South Coast AQMD, as well as the baseline reductions from 2023 to 2024 which are discussed in this section. The 1-year's worth of reductions applies to PM2.5 precursors as well as directly emitted PM2.5.

 TABLE 6-8

 PM2.5 and its Precursor Emissions in 2018 and 2023 Baseline and 1-Year's Worth of Emission Reductions. Unit is tons per day (tpd).

	PM2.5	VOC	NOx	SOx	NH3
2018 Baseline	62.38	369.19	370.47	14.01	72.95
2023 Baseline	61.85	344.80	276.57	15.19	71.57
1-year <u>'s</u> worth of	0.11	4.88	18.78	-0.24	0.28
progress					

TABLE 6-9

	PM2.5	VOC	NOx	SOx	NH3
1-year's worth of progress	0.110	4.88	18.78	-0.24	0.28
Baseline Reductions from 2023 to 2024	-0.050	2.67	4.28	-0.08	-0.01
South Coast AQMD's Rule 445	0.130	-	-	-	-
South Coast AQMD's Existing Incentive Programs (2014 to 2018) ¹			5.90		
South Coast AQMD's Existing Incentive Programs (2019 to 2023) ¹			11.40		
South Coast AQMD's Metrolink (Tier 4 Locomotives conversions) ¹			3.00		
South Coast AQMD's Facility-Based Mobile Source Measure for Commercial Airport ²			0.50		
CARB Low Carbon Fuel Standard and Alternative Diesel Fuels Regulation ¹			1.70		
CARB ATCM for Portable Engines, and the Statewide Portable Equipment Registration Program Regulation ¹			0.25		
CARB Innovative Clean Transit ³			0.04		
CARB South Coast Incentive Measure ⁴			1.00		
CARB Ocean-Going Vessel At-Berth ⁵	0.017		1.12		
CARB Advanced Clean Truck (ACT) ⁶			0.01		
CARB HD Smoke Inspection Program ⁷	0.105	-	-	-	-
Total Reductions	0.202	2.67	29.2	-0.08	-0.01

Baseline Emission Reductions and Reductions from Newly Adopted Regulations and Programs by South Coast AQMD and CARB. Unit is tons per day (tpd).

- 1. Contingency Measure Plan for Attainment of the 1997 80 ppb Ozone Standard Document available at https://www.aqmd.gov/docs/default-source/planning/1997-ozone-contingencymeasure-plan/1997-8-hour-ozone-draft-contingency-measure-plan---120619.pdf?sfvrsn=6
- Final Staff Report for the Facility Based Mobile Source Measure for Commercial Airports Document available at http://www.aqmd.gov/docs/default-source/clean-air-plans/air-quality-management-plans/facility-basedmobile-source-measures/airports-final-staff-report.pdf?sfvrsn=6.
- Attachment C: Updates to the Emissions Inventory Methods and Results for the Proposed Innovative Clean Transit Regulation. Document available at https://ww3.arb.ca.gov/regact/2018/ict2018/15dayattc.pdf?_ga=2.1623985.1029523510.1599774299-498140714.1590087534.
- 4. South Coast On-Road Heavy-Duty Vehicle Incentive Measure Document available at https://ww3.arb.ca.gov/planning/sip/imp2016sip/finalreport.pdf.

- 5. Attachment C: Second 15-Day Updates to Appendix H: 2019 Update to Inventory for Ocean-Going Vessels At Berth: Methodology and Results
 - Document available at https://ww3.arb.ca.gov/regact/2019/ogvatberth2019/2nd15dayattc.pdf.
- 6. Attachment D: Emissions Inventory Methods and Results for the Proposed Advanced Clean Trucks Regulation Proposed Modifications.
- Document available at https://ww3.arb.ca.gov/regact/2019/act2019/30dayattd.pdf.
- Amendments to the Heavy-Duty Vehicle Inspection Program and Periodic Smoke Inspection Program https://ww2.arb.ca.gov/rulemaking/2018/heavy-duty-vehicle-inspection-program-and-periodic-smokeinspection-program.

The baseline reductions demonstrate continuous reductions due to the on-going implementation of existing regulations and continuous turnover of old vehicles to newer and cleaner vehicles. The PM2.5 emission reductions expected from the recent amendment of Rule 445 and lowering a curtailment threshold to 29 ug/m3 is estimated at 46.3 tons per year or 0.13 tons per daytpd. Since the adoption of the 2016 SIP strategy, the CARB has adopted "Amendments To The Heavy-Duty Vehicle Inspection Program And Periodic Smoke Inspection Program"⁵⁵(hereafter, HD Smoke Inspection Program) which became effective on July 1, 2019. These amendments are expected to achieve additional PM2.5 emission reductions of 0.105 tpd⁵⁶ in 2024. Small PM2.5 reductions are also expected from CARB's recently adopted Ocean-Going Vessels (OGV) At-Berth and Advanced Clean Truck (ACT) regulations. The PM2.5 emission reductions from the baseline measures combined with the HD Inspection Program and Rule 445 yield PM2.5 reductions exceeding the 1-year's worth of progress.

As for NOx, while baseline reductions in 2024 are only 4.28 tpd, additional surplus reductions are expected from the South Coast AQMD's overall control strategy to meet the 8-hour ozone NAAQSs. The 2016 AQMP includes commitments to reduce NOx emissions by 45% and 55% to attain the 1997 and 2008 8-hour ozone standards in 2023 and 2031, respectively. The emission reductions from incentive programs as well as from recently adopted regulations and programs are provided in Table 6-9. While the additional reductions will occur in 2023, the reductions are permanent and surplus to the baseline level, therefore, they are accounted for as 1-year's progress in 2024. With the combined baseline measures and newly adopted regulations and programs, the amount of NOx emission reductions expected in 2024 are larger than the required 1-year's worth of reduction. The surplus portion of NOx is enough to make up the shortfall in VOC based on inter-pollutant precursor trading ratios approved by the U.S. EPA for use in transportation conformity analyses.⁵⁷. The PM2.5 precursor trading ratios, submitted in the 2015 revision to the

⁵⁵ Amendments to the Heavy-Duty Vehicle Inspection Program and Periodic Smoke Inspection Program.

https://ww2.arb.ca.gov/rulemaking/2018/heavy-duty-vehicle-inspection-program-and-periodic-smoke-inspection-program ⁵⁶ Staff Report: Initial Statement of Reasons, p. 33, Table 6: Projected Annual PM Emissions Benefits (TPD) for San Joaquin Valley and South Coast Air Basin.

⁵⁷ 84 FR 3305 (February 12, 2019).

South Coast 2012 $PM_{2.5}$ SIP,⁵⁸, show that 1 ton of VOC emissions is approximately equal to 0.3 ton of NOx emissions in terms of the potential to form 24-hour average PM2.5.

NH3 can contribute to ambient PM2.5 concentrations, especially in the areas close to large sources such as dairy farms. There are dairy farm operations in inland valley area near Mira Loma, which has the Basin's highest 24-hour PM2.5, except Compton which showed the highest design values in 2017-2019 due to anomalously high PM levels in 2017. However, high PM2.5 days especially during winter have larger contribution of nitrate and organic carbon, but smaller NH3 contribution - only about 10 % of the total PM2.5 mass near Mira Loma area, indicating that other precursors such as NOx and VOC and their associated chemical reactions leading to secondary PM2.5 formation are dominating the mechanisms to drive the high PM episodes in Mira Loma. Details of PM2.5 chemical composition are discussed in Chapter 5 of this Plan. In terms of NH3 emissions sources, a single source category, "Domestic Activity" representing sources such as human perspiration, human and pet wastes accounts for 38% of the total NH3 inventory in 2024. These domestic activities grow with time due to population growth and outweigh emission reductions from other regulated sources such as on-road mobile sources. Therefore, even if NH3 emissions have a marginal increase, the increase will be mostly occur in highly populated area such as downtown Los Angeles would not contribute to the high DVs in inland Mira Loma area significantly. In all, considering the nature of NH3 emissions and atmospheric chemistry attributing to Basin's PM2.5 design values, the slow progress in NH3 reductions will have de minimis impacts on ambient 24-hour PM2.5 concentrations in the Basin.

SOx emissions show a marginal increase at the rate of 0.24 tpd per year from 2018 to 2024 reflecting growth in point sources and ocean going vessels. The SOx emissions increase from 2023 to 2024 is 0.08 tpd. Since SOx emissions are marginally increasing and there is no progress in reducing emissions (i.e., reductions from existing regulations are offset by expected growth), the 1-year's worth of progress required for contingency measures does not apply to SOx emissions. Nevertheless, ambient PM2.5 chemical composition data shows marginal contribution of sulfate mass to the ambient PM2.5 mass, especially on high PM2.5 days during winter which likely caused by nitrate and organic carbon but contain smaller amount of sulfate. Therefore, even if SOx emissions increase, the impact is expected to be de minimis on ambient 24-hour PM2.5 concentrations in the Basin.

In summary, South Coast Air Basin satisfies the contingency requirement set in Clean Air Act Section 172(c)(9) and the U.S. EPA's PM Implementation Rule.⁵⁹- South Coast AQMD's Rule 445, Wood Burning Devices, provides a contingency measure to be undertaken if the Basin fails

⁵⁸ CARB, 2015. Supplement to 24-hour PM2.5 State Implementation Plan for South Coast Air Basin. Page C-3. Available at <u>http://www.aqmd.gov/docs/default-source/Agendas/Governing-Board/2015/2015-feb6-</u>022.pdf?sfvrsn=2.

⁵⁹ 81 Fed. Reg. 58010, Aug 24, 2016. Document available at <u>https://www.govinfo.gov/content/pkg/FR-2016-08-24/pdf/2016-18768.pdf.</u>

to attain the 2006 PM2.5 24-hour standard by the new attainment date of 2023. The emission reductions anticipated from Rule 445, in conjunction with reductions from existing and newly adopted regulations, are expected to achieve the reductions of directly emitted PM2.5 and its precursors approximately equivalent to 1-year's worth of progress.

7. CALIFORNIA ENVIRONMENTAL QUALITY ACT

Pursuant to the California Environmental Quality Act (CEQA) Guidelines Sections 15002(k) and 15061, the South Coast Air Basin Attainment Plan for 2006 24-Hour PM2.5 Standard is exempt from CEQA pursuant to CEQA Guidelines Sections 15061(b)(3) and 15308. Further, there is no substantial evidence indicating that any of the exceptions in CEQA Guidelines Section 15300.2 apply to the proposed project. A Notice of Exemption will be prepared pursuant to CEQA Guidelines Section 15062. If the proposed project is approved, the Notice of Exemption will be filed with the county clerks of Los Angeles, Orange, Riverside, and San Bernardino counties. In addition, the Notice of Exemption will be electronically filed with the State Clearinghouse to be posted on their CEQAnet Web Portal, which may be accessed via the following weblink: https://ceqanet.opr.ca.gov/search/recent. In addition, the Notice of Exemption will be electronically posted on the South Coast AQMD's webpage which can be accessed via the following weblink: http://www.aqmd.gov/nav/about/public-notices/ceqa-notices/notices-ofexemption/noe---year-2020. The electronic filing and posting of the Notice of Exemption is being implemented in accordance with Governor Newsom's Executive Orders N-54-20 and N-80-20 issued on April 22, 2020 and September 23, 2020, respectively, for the State of Emergency in California as a result of the threat of COVID-19.

8. PUBLIC PROCESS

Development of the Draft-South Coast Air Basin Attainment Plan for the-2006 24-hour PM2.5 Standard is conducted through a public process. The <u>draft</u> Plan was presented to South Coast AQMD Mobile Source Committee on August 21, 2020 and AQMP Advisory Group on September 3, 2020. The updated emissions inventory and modeling was also discussed and presented at the Scientific, Technical, and Modeling Peer Review Group on August 20, 2020. South Coast AQMD staff will hold a The draft Plan was released on September 18, 2020 with a comment period ending October 19, 2020. A Regional Public Hearing was held on October 7, 2020 via video conferencing and by telephone (covering four counties in the Basin) to solicit information, comments, and suggestions from the public, affected businesses and stakeholders. <u>One comment letter was received as of October 19, 2020. Responses to these comments are provided in Chapter 9.</u> A Public hearing Hearing is scheduled at the South Coast AQMD Governing Board Meeting on December 54, 2020. Following approval by the South Coast AQMD Governing to be held on December 10-11, 2020, which will then be submitted to the U.S. EPA for inclusion into the SIP.

9. PUBLIC COMMENTS AND REPONSES TO COMMENTS

One comment letter was received during the comment period for the South Coast Air Basin Attainment Plan for 2006 24-hour PM2.5 Standard. The comment letter and responses to comments are listed in this section.

Comment Letter #1

Anita Lee, U.S. EPA October 19, 2020



Lee, Anita <Lee.Anita@epa.gov>

EPA comments on South Coast 189(d) plan for the 2006 24-hour PM2.5 Standard

To Kalam Cheung

Cc

Vagenas, Ginger; King, Scott@ARB; Sylvia.Vanderspek (Sylvia.Vanderspek@arb.ca.gov); Zorik Pirveysian

You forwarded this message on 10/22/2020 9:57 AM.

Mon 10/19/2020 3:42 PM

Hi Kalam,

Air Quality

٠

Thank you for the opportunity to comment on South Coast's draft 189(d) plan for the 2006 24-hour PM2.5 standard (Plan). Based on our preliminary review of the plan, we have the following comments. Please forward this to others at the District or CARB that I missed, and thank you again for the collaboration and opportunity to comment.

While the characterization of the status of air quality data waivers and comparability assessment results

is consistent with the current waiver request, this request is still under review by the EPA, and we intend

to formally respond to the waiver request by the end of October as part of our Annual Network Plan review. The Plan should be updated if necessary to reflect EPA's response to the District's waiver

Tables presenting design values (DVs) should include AQS DVs (i.e. design values that do not exclude possible EE data). If the District wants to include hypothetical design values (i.e., DVs where flagged data

that have not yet been concurred on are removed from the calculation), it could include multiple data

columns reflecting AQS DVs as well as hypothetical DVs excluding potential EE data.

- 1-1

- 1-2



1-5

. 1-6

Emissions Inventory

reauest.

- There is a large decrease in NOx emissions between CARB's 2016 emissions inventory and the District's 2018 emissions inventory. What accounts for this decrease?
- The California Air Resources Board (CARB) has recently revised its estimates for locomotive emissions, particularly those associated with freight. (These revisions were discussed in CARB's Public Workshop for 2020 Locomotive Emission Inventory on September 3, 2020.) If the emissions estimates in the draft 189(d) Plan are not consistent with CARB's recent revisions for locomotive emissions, the final plan should include a revised estimate and a discussion of the significance of any change in projected emissions for the attainment demonstration and for the 5% and RFP calculations.

MVEBs

- There seems to be a sizeable difference in CARB's budget estimates for paved road dust as compared to
 the South Coast emission inventory. The plan indicates that the same VMT is used in the EI and budgets,
 so it is unclear why there is a difference. Does the District or CARB know what is causing this? Please
 reconcile.
- There are small differences between the on-road emissions in the budget tables and the emission inventory. Are these differences (e.g. 57.77 tpd vs 57.61 tpd) due to the application of the SAFE adjustment factors to the budget estimates?
- The Plan will need to establish MVEBs for 2026, which is the last required RFP and quantitative milestone year in this plan (40 CFR 51.1012(a)(2)).

9-1

1-7

1-8

1-9

1-10

Reply Reply All Sorward

Mon 10/19/2020 3:42 PM

LA

Lee, Anita <Lee.Anita@epa.gov>

EPA comments on South Coast 189(d) plan for the 2006 24-hour PM2.5 Standard

To Kalam Cheung

Cc Vagenas, Ginger; King, Scott@ARB; Sylvia.Vanderspek (Sylvia.Vanderspek@arb.ca.gov); Zorik Pirveysian

You forwarded this message on 10/22/2020 9:57 AM.

Attainment Demonstration

- The plan uses standard modeling techniques (identical to the previous plan) for all monitoring sites (except Compton) and shows attainment at those sites by the attainment date. For Compton, it relies on a weight-of-evidence analysis, including a probabilistic model, to show that the Compton site is unlikely to violate. The Plan also notes that high values at Compton are more influenced by wood burning than other sites.
 - Has the District considered any measures to reduce wood burning emissions around Compton? (e.g., revisions to Rule 445 exemptions, incentive programs, educational outreach, etc).

Attainment Control Strategy

- The draft 189(d) plan (page 4-1.) states that the attainment control strategy "is based on the continued implementation of existing South Coast AQMD and CARB regulations and programs over the next few years" and that "recently adopted regulations... will provide additional emission reductions which will further ensure attainment of the standard before the attainment date."
 - It is unclear where the District has drawn the line between "baseline" and "control strategy" measures. Note that only those measures that EPA has approved into the SIP may be credited toward the attainment control strategy.

Analysis of Measures in Control Strategy

- The District notes in its control strategy analysis that the 2016 AQMP included a comprehensive BACM
 demonstration for stationary, area, and mobile sources for the 2006 24-hour standard, which EPA fully
 approved in February 2019. Although the draft Plan includes a discussion of several source categories for
 which the State or other districts have implemented additional controls since 2016, the District
 concludes that no additional measures are feasible.
 - Under the PM2.5 SRR, each 189(d) plan must contain an updated control strategy based on evaluation of all potential control measures for PM2.5 and PM2.5 precursors (40 CFR 51.1010(c)).
 - We've previously informed the District about deficiencies in the District's BACM demonstration for residential wood burning and have recommended additional control options that the District should consider during its next rulemaking process on Rule 445.

RFP and QM

- Note that only those measures that EPA has approved into the SIP may be credited toward the 5% plan and RFP/attainment. We will need the District to distinguish between the rules relied on in the baseline and the rules relied on to provide additional reductions, indicate whether the measures are SIPapproved, and quantify (collectively) the reductions expected from these measures in the milestone years.
- The Plan does not include RFP milestones for all of the required years and pollutants, and does not include a showing of how RFP will be met for all milestone years.
 - o The RFP milestones for 2026 may be established by extending the emissions trend lines.

🗣 Reply 🛱 Reply All 🔤 Forward

Mon 10/19/2020 3:42 PM

Lee, Anita <Lee.Anita@epa.gov>

EPA comments on South Coast 189(d) plan for the 2006 24-hour PM2.5 Standard

To Kalam Cheung

Δ

Cc Vagenas, Ginger; King, Scott@ARB; Sylvia.Vanderspek (Sylvia.Vanderspek@arb.ca.gov); Zorik Pirveysian

10/22/2020 9:57 AM.

include a showing of now KEP will be met for all milestone years.

- The RFP milestones for 2026 may be established by extending the emissions trend lines.
- The Plan must establish quantitative milestones for tracking implementation of SIP control measures and for target emissions levels for each milestone year (2020, 2023, and 2026), for each regulated pollutant. If the 2020 quantitative milestones in the SIP-approved Serious area plan for the 2006 PM2.5 NAAQS have not changed, the State/District may consider identifying these same milestones in the 189(d) plan for the 2020 milestone year and addressing them as appropriate in the quantitative milestone report due March 31, 2021.
- The draft 189(d) plan indicates that projected baseline emissions for NOx, SOx, and PM2.5 will not meet the 2020 RFP targets--this suggests that the plan fails to demonstrate RFP, unless the State/District intend to demonstrate stepwise progress (instead of generally linear) toward attainment. The draft plan also notes that certain rules adopted since the 2016 AQMP will provide additional NOx and direct PM2.5 emission reductions in 2020 and beyond. These additional reductions should be specifically identified and quantified, and should be limited to SIP-approved measures.
- The 2020 quantitative milestones (e.g., the target 2020 emission levels) in the 24-hour PM2.5 Serious area plan differ from those in the draft 189(d) plan. What is the source of the differences?
- On page 6-20, The draft Plan includes a statement that "the annual 5% reductions will be achieved from NOx reductions in baseline emissions. As such, baseline emissions are used to track RFP and to track progress in achieving the minimum 5% annual emission reduction requirement." Please clarify that this statement applies only to NOx, and clarify how you are defining "baseline." Are you referring to the emissions inventory? Does it include reductions that are not reflected in the emissions inventory?
 - We note that because this plan contains no "precursor demonstration" to exempt a precursor from controls, the RFP and QM requirements apply to direct PM2.5 and all PM2.5 precursors. RFP and QM plans must include both milestones for tracking implementation of SIP control measures and target emissions levels for each milestone year, for each regulated pollutant.

Contingency Measures

 The Plan relies on Rule 445 as the contingency measure that will be triggered upon notification by EPA, but also relies on baseline measures and additional measures already in place (not in the baseline) to achieve one year's worth of reductions. Table 6-9 lists these measures but does not indicate if they are SIP-approved. We will need the District to confirm whether these measures are SIP-approved and to provide additional information about the emission reductions associated with these measures.

- 1-13

- 1-12

- 1-11

Anita Lee, PhD Manager | Planning Office (ARD-2) | Air and Radiation Division | US EPA - Region 9 Desk: (415) 972-3958 | Work Cell: (415) 231-4710 Pronouns (she/hers)

Response to Comment 1-1

Thank you for providing comments on the Draft Attainment Plan for 2006 24-hour PM2.5 Standard for the South Coast Air Basin (Plan).

Response to Comment 1-2

South Coast AQMD's Annual Network Plan is currently under review and is expected to be finalized by October 30, 2020. In the event that the waiver requests are denied, supplemental information will be provided to address the potential implications.

Response to Comment 1-3

Staff appreciates the comments and agrees that design values consistent with Air Quality System (AQS) should be included. Table 2-3 has been updated to provide AQS design values. The design values in Table 5-1 include all valid data and are consistent with the U.S. EPA's design values published in https://www.epa.gov/air-trends/air-quality-design-values. A paragraph to clarify inclusion of all valid data in the modeling attainment demonstration is added in Chapter 5.

Response to Comment 1-4

The comment compares the 2012 annual average emissions published in CARB's CEPAM website (https://www.arb.ca.gov/app/emsinv/2017/emssumcat_query.php?F_YR=2012&F_DIV=0&F_S EASON=A&SP=SIP105ADJ&F_AREA=AB&F_AB=SC) with the 2018 emissions included in the current Plan. The 2018 emissions inventory contains approximately 170 tpd less NOx compared to the 2012 emissions inventory, due to the implementation of various regulations by South Coast AQMD and CARB.

Response to Comment 1-5

CARB is in the process of revising the emission estimates for locomotives. Draft estimates were presented at the September 3, 2020 workshop. CARB staff are still in the process of updating this information. Once the emission estimates are finalized, CARB staff will document the update and include the information in subsequent SIPs. The difference in the total locomotive NOx emissions between the CARB's draft estimates and the emissions included in this Plan is less than 1 ton per day in 2023. Even if the additional NOx emissions were considered, it will not affect attainment of the 2006 24-hour PM2.5 standard by 2023.

Response to Comment 1-6

The differences in paved road dust between the emission inventory and the transportation conformity budgets are entirely due to differences in VMT and travel fractions by roadway class from Highway Performance Monitoring System. The differences in on-road emissions are due to an update in the EMFAC2017 model, which fixed some issues related to speed profiles for multiple years and adjustments made for SAFE Vehicle Rule. These updates have caused the transportation conformity budgets, based on a more accurate estimate of emissions and to be lower than the emission inventory. Otherwise, all other elements including methodology, control measures and

emission rates are consistent between the emission inventory and the transportation conformity budgets.

The plan has already developed transportation conformity budgets for 2026. Please see the "Transportation Conformity" section in Chapter 6 of this Plan.

Response to Comment 1-7

As indicated in the Plan, the Compton monitoring station did not attain the 2006 24-hour PM2.5 standard by the 2019 attainment date because of three unusually high PM2.5 measurements in 2017 (January 1, December 24, and December 27). These high readings have not been observed at Compton prior to 2017 or after 2017 which means that they were likely caused by anomalous local human activities (e.g., wood burning). It is also important to note that the Compton monitoring station is located in a parking lot which has public access. The PM2.5 values in Compton have dropped significantly in 2018 and 2019 since the spike in 2017, and Compton is expected to be in full attainment by the end of 2020. Anomalous wood burning may have been the primary cause of the high values in 2017 but since these episodes did not occur before 2017 and have not re-occurred since, a localized wood burning control program may not provide any benefits.

Response to Comment 1-8

The attainment demonstration for the 2006 24-hour PM2.5 standard is based on the emission reductions associated with existing regulations and programs which are not yet fully implemented and will result in significant NOx and PM2.5 reductions by 2023 and beyond. Examples of these regulations are CARB's Truck and Bus Regulation and CARB's In-Use Off-Road Diesel-Fueled Fleet Regulation. The existing regulations and programs are reflected in the future baseline emissions and have been SIP-approved. There are also a number of recently adopted regulations (identified in Chapter 4) that were not considered in the attainment demonstration but nevertheless these regulations will provide additional reductions by 2023 will further ensure attainment of the standard.

Response to Comment 1-9

The analysis of control strategies is included in Chapter 6 of this Plan which includes an evaluation of emissions sources and emissions controls, and demonstrates that best available control measures (BACM) and feasible control measures are in place in the Basin for directly emitted PM2.5 and all PM2.5 precursors namely NOx, SOx, VOC, and ammonia. This analysis is based on the implementation of BACM as approved in the 2016 AQMP and 2016 State SIP Strategy as well as an evaluation of additional feasible measures conducted in this Plan. –This analysis covers stationary, area, and mobile sources as well as transportation control measures. The Evaluation of Additional Feasible Measures section in Chapter 6 includes a detailed evaluation of (i) Residential Fuel Combustion – Wood Combustion, (ii) Residential and Commercial Buildings, (iii) Farming

Operations - Manure Management, and (iv) Farming Operations - Greenwaste Composting, and (v) 2020 Reasonably Available Control Technology Demonstration, which concludes that no additional feasible measures could be identified for PM2.5 and its precursors. Based on this analysis, no additional feasible measures were identified for achieving additional emission reductions for the 2006 24-hour PM2.5 standard. Additional control options for residential wood burning will be further evaluated and considered under amendments to Rule 445 (Wood-Burning Devices).

Response to Comment 1-10

This Plan relies on future baseline emissions to demonstrate the 5% annual reductions and attainment in 2023. Baseline emissions consist of adopted rules and regulations (as of December 2015 for District rules, November 2015 for CARB's rules and EMFAC 2017) that have been SIP-approved.

For RFP, in addition to the SIP-approved rules and regulations reflected in the baseline emissions, South Coast AQMD's Rule 445 and CARB's Heavy-Duty Vehicle Inspection Program and Periodic Smoke Inspection Program are relied upon for demonstrating RFP. These two measures have been adopted and submitted to the U.S. EPA for SIP approval, and are currently pending the U.S. EPA's review and actions. Clarifications have been added in Chapter 6 to describe the SIP status of South Coast AQMD's Rule 445 and CARB's Heavy-Duty Vehicle Inspection Program and Periodic Smoke Inspection Program.

The emission levels for the RFP milestone years (2020, 2023 and 2026) are included in the Appendix I and the RFP analysis for those years is included in Chapter 6 of the Plan. Milestones used to track RFP and track progress in achieving the minimum 5 percent annual emission reductions as well as control measures needed for expeditious attainment are described under the section "Quantitative Milestone". A cross reference has been added to clarify that these quantitative milestones are also used for tracking RFP milestones. As part of the Quantitative Milestone requirement under 40 CFR 51.1013, a quantitative milestone should fall within three years after the applicable attainment date. A milestone for the year 2026 is included in Chapter 6 as the post attainment milestone. Given that the attainment in 2023 was demonstrated using baseline emissions, the baseline emissions are also used to track RFP in 2026. South Coast AQMD's Rule 445 and CARB's Heavy-Duty Vehicle Inspection Program and Periodic Smoke Inspection Program will provide additional reductions in directly emitted PM2.5 emissions in 2026. More details on the RFP milestone in 2026 have been added in the "Reasonable Further Progress" section in Chapter 6.

Response to Comment 1-11

In the Serious area plan for the 2006 PM2.5 NAAQS included in the 2016 AQMP, year 2020 was included as an RFP and quantitative milestone year. Staff agrees that including a milestone for

year 2020 in this Plan will provide further clarity. Milestones for tracking RFP for the 2020 milestone year has been added.

As presented in Table 6-3 in the Plan, RFP evaluation was performed on PM2.5 and PM2.5 precursors. The annual reduction needed to demonstrate linear progress is determined based on the difference between baseline emissions in 2018 and 2023. For the milestone year of 2020, the emission targets needed to show linear progress are compared with the 2020 baseline emissions. For VOC and ammonia, 2020 baseline emissions exceed the target reductions by 124% and 167%, respectively. For NOx, 85% of the target reduction levels have been met which demonstrate significant and generally linear progress towards attainment. SOx emissions show a marginal increase from 2018 to 2023. However, ambient PM2.5 chemical composition data indicates that sulfate has marginal contribution to the ambient PM2.5 mass especially during high PM days during winter, therefore, SOx is expected to have de minimis impacts on ambient PM2.5 concentrations on days that the standard is exceeded in the Basin. For directly emitted PM2.5, the baseline emission (62.4 tpd) is 0.2 tpd above the target levels (62.2 tpd) for the 2020 milestone year. As discussed in Response to Comment 1-10 and in the Plan, emissions reductions from South Coast AQMD's Rule 445 and CARB's Heavy-Duty Vehicle Inspection Program and Periodic Smoke Inspection Program provide 0.27 tpd of PM2.5 reductions in 2020. These emission reductions have not yet been incorporated in the baseline emissions and exceed the target reductions of 0.2 tpd needed to achieve linear progress for PM2.5. With the exception of the two PM measures described above, newly adopted rules and regulations not yet incorporated in the baseline emissions are not relied upon to demonstrate RFP.

Response to Comment 1-12

<u>Please refer to Response to Comment 1-4 for the source of differences between the emissions</u> inventory of the 2016 AQMP and those of this Plan.

To improve clarity on the statement described on page 6-20, it has been modified as below:

"As such, baseline emissions of PM2.5 and all PM2.5 precursors are used to track RFP and baseline emissions of NOx are used to track progress in achieving the minimum 5 percent annual emission reductions requirements."

Baseline emissions refer to the future emissions inventory which reflects the impact of rules/regulations/programs that have been adopted by December 2015 for the South Coast AQMD's rules and November 2015 for CARB's rules. Regulations included in the EMFAC 2017 are reflected in the baseline as well. More descriptions have been added in Chapter 3 and Chapter 6 to clarify the type of rules and regulations included in baseline emissions.

<u>Please refer to Responses to Comment 1-10 and 1-11 for the clarifications on RFP and Quantitative</u> <u>Milestone.</u>

Response to Comment 1-13

The contingency measure's one year's worth of progress is demonstrated in the Plan based on emission reductions in the 2024 future baseline, one year after attainment, as well as reductions from a list of recently adopted regulations and programs, not reflected in the future baseline inventory (Table 6-9). South Coast AQMD's recently adopted rules include Rule 445 and Facility-Based Mobile Source Measure for Commercial Airports which have been submitted to EPA for inclusion into SIP. Emission reductions from incentive projects are also identified for projects implemented since 2016 AQMP adoption as well as new incentive projects expected to be implemented through 2023 based on existing funding. CARB's recently adopted rules submitted to the U.S. EPA include the South Coast Incentive Measure, CARB's Heavy-Duty Vehicle Inspection Program and Periodic Smoke Inspection Program, and Innovative Clean Transit. Other CARB's recently adopted rules will be submitted to the U.S. EPA for inclusion into the SIP. Finally, emissions benefits for Metrolink (conversion to Tier 4 locomotives) will be reflected oin the next SIP inventory update.

Appendix I – Emissions Inventory

Condensable and Filterable Portions of PM2.5 Emissions

Base and Future Years Emissions Inventory

Table A. PM2.5 and PM2.5 Precursor Emissions by Major Source Category in SouthCoast Air Basin (Tons per Day)

- 1. 2018 Annual Average Emissions
- 2. 2020 Annual Average Emissions
- 3. 2023 Annual Average Emissions
- 4. 2026 Annual Average Emissions

Table B. List of Category Specific Conversion Factors (Developed by CARB and Used in the Imperial County 2018 SIP) to Estimate Condensable PM2.5 from Primary PM2.5

Table C. Primary, Condensable and Filterable PM_{2.5} emissions by Major Source Category (Tons per Day)

- 1. 2018 Annual Average Emissions
- 2. 2020 Annual Average Emissions
- 3. 2023 Annual Average Emissions
- 4. 2026 Annual Average Emissions

Condensable and Filterable Portions of PM2.5 Emissions

Introduction

Per PM2.5 NAAQS final implementation rule,⁶⁰, the SIP emissions inventory is required to identify the condensable and filterable portions of PM2.5 separately, in addition to primary PM2.5 emissions. Primary PM emissions consist of condensable and filterable portions. Condensable PM is the material that is in vapor phase in stack conditions, which condenses and/or reacts upon cooling and dilution in the ambient air to form solid or liquid PM immediately after discharge from the stack. All condensable PM, if present from a source, is typically in the PM2.5 size fraction. The U.S. EPA's Air Emissions Reporting Requirements (AERR) requires states to report annual emissions of filterable and condensable components of PM2.5 and PM10, "as applicable," for large sources for every inventory year and for all sources every third inventory year, beginning with 2011.⁶¹ Subsequent emissions inventory guidance⁶² from the U.S. EPA clarifies the meaning of the phrase "as applicable" by providing a list of source types "for which condensable PM is expected by the AERR." These source types are stationary point and area combustion sources that are expected to generate condensable PM and include sources such as commercial cooking, fuel combustion at electric generating utilities, industrial processes like cement or chemical manufacturing, and flares or incinerators associated with waste disposal. The condensable PM2.5 from stationary and area sources are estimated using the methodology described below.

Filterable PM comprises "particles that are directly emitted by a source as a solid or liquid [aerosol] at stack or release conditions."⁶³ Primary PM2.5 is the sum of condensable and filterable PM2.5 emissions. Mobile sources emit PM in both filterable and condensable form; however, the AERR does not require states to report filterable and condensable PM separately for mobile sources. Therefore, the condensable and filterable PM2.5 emissions submitted here include only those from stationary point and area sources.

Methodology

Category specific conversion factors developed by CARB and used in the Imperial County 2018 SIP⁶⁴ were applied in the current analysis to estimate condensable PM and then filterable PM was calculated by subtracting the condensable from the total PM2.5 primary emissions. The baseline

63 Ibidem.

⁶⁰ 40 CFR 51.1008(a)(1)(iv).

⁶¹ 40 CFR §51.15(a)(1) and §51.30(b)(1).

⁶² USEPA. 2017. Emissions Inventory Guidance for Implementation of Ozone and Particulate Matter National Ambient Air Quality Standards (NAAQS) and Regional Haze Regulations. Available at: https://www.epa.gov/sites/production/files/2017-7/documents/ei_guidance_may_2017_final_rev.pdf.

⁶⁴ Imperial County 2018 Annual Particulate Matter less than 2.5 microns in Diameter State Implementation Plan, April 2018. Available at <u>https://ww3.arb.ca.gov/planning/sip/planarea/imperial/final_2018_ic_pm25_sip.pdf.</u>

2018, future attainment year 2023, and the RFP milestone years 2020 and 2026 are included in the analysis. Selected list of conversion factors are presented in Table B of this Appendix. The factors are developed for point and area source categories, which were classified by Source Classification Code (SCC). Primary emissions are from all source categories including on-road and off-road mobile sources, while condensable and filterable emissions are only for point and area sources, as described above.

Base and Future Year Emissions Inventory of Condensable and Filterable Portions of PM2.5

Figure I-1 shows the annual average emissions of primary (or direct) PM2.5, condensable PM2.5 and filterable PM2.5 for 2018 and 2023. As shown on Figure I-1, total primary PM2.5 emissions from stationary point and area sources will increase from 44.7 to 46.5 tpd from 2018 to 2023, respectively. The increase appears in both condensable (approximately 0.5 tpd) and filterable (approximately 1.2 tpd) portions of primary PM2.5 emissions in the Basin. This is consistent with the primary PM2.5 trend, reflecting fast growth in population and economic activities in the Basin.

Table I-1 presents top five source categories for condensable PM2.5 for 2018 and 2023. The majority of condensable PM2.5 is emitted from 'Cooking' category, which accounts for 75.5% and 76.6% of the total condensable PM2.5 in 2018 and 2023, respectively. The sum of the top five condensable PM2.5 categories represents 95.7% of the total condensable PM2.5 both in 2018 and 2023.

Tables I-2 shows top five categories for filterable PM2.5. "Paved Road Dust" source category is the top emitter of filterable PM2.5. Among top five categories, only "Residential Fuel Combustion" category, which ranks as the 2nd both in 2018 and 2023, slightly decreases in the future year 2023; all other four categories increased. The top five filterable PM2.5 emissions categories account for approximately 71.9% (2018) and 72.4% (2023) of the total filterable PM2.5 emissions. This points to a marginal increase in contribution of top 5 filterable categories to total filterable PM2.5 emissions in future years.

Detailed emissions by major source category are included in Table C of this Appendix.

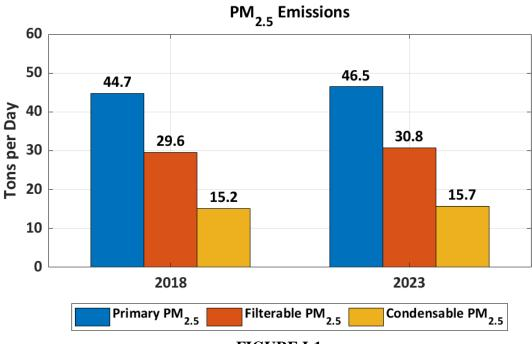


FIGURE I-1

Primary, Filterable and Condensable PM2.5 emissions (Annual Average)

TA	BLE	I-1
----	-----	-----

Top 5 Condensable PM2.5 (TPD) Emitter Categories for Year 2018 And Year 2023

1	, 0	
Category	2018	2023
Cooking	11.41	12.03
Petroleum Refining	1.00	1.00
(Combustion)		
Residential Fuel Combustion	0.85	0.83
Manufacturing and Industrial	0.61	0.59
Service and Commercial	0.60	0.59

Category	2018	2023
Paved Road Dust	8.13	8.51
Residential Fuel Combustion	5.75	5.70
Wood and Paper	2.70	3.02
Mineral Processes	2.49	2.51
Construction and Demolition	2.27	2.55

TABLE I-2

Top 5 Filterable PM2.5 (TPD) Emitter Categories for Year 2018 And Year 2023

CODE	Table A-1. 2018 PM2.5 and PM2.5 Precursor									11110
CODE Fuel Com	Source Category	TOG	VOC	NOx	CO	SOx	TSP	PM10	PM2.5	NH3
Fuel Com 10	Electric Utilities	2.69	0.31	0.59	4.25	0.22	0.51	0.51	0.51	0.68
20	Cogeneration	2.09 0.05	0.31	0.39	4.23 0.12	0.22	0.01	0.01	0.01	0.08
30	Oil and Gas Production (Combustion)	1.11	0.12	0.02	0.61	0.00	0.10	0.02	0.09	0.22
40	Petroleum Refining (Combustion)	6.48	1.33	0.00	4.87	0.01	1.78	1.77	1.77	1.50
50	Manufacturing and Industrial	25.94	4.19	10.01	15.30	0.01	1.25	1.16	1.12	2.26
52	Food and Agricultural Processing	0.07	0.03	0.11	0.34	0.00	0.03	0.03	0.03	0.04
60	Service and Commercial	10.64	4.16	9.25	13.58	0.79	1.16	1.16	1.16	2.70
99	Other (Fuel Combustion)	0.58	0.27	2.54	1.31	0.07	0.18	0.16	0.15	0.05
	el Combustion	47.56	10.43	23.23	40.38	1.31	5.03	4.90	4.84	7.63
Waste Di	sposal									
110	Sewage Treatment	0.37	0.27	0.00	0.00	0.00	0.02	0.00	0.00	0.23
120	Landfills	640.10	8.88	0.45	0.39	0.37	0.20	0.20	0.20	3.97
130	Incineration	0.19	0.04	0.98	0.25	0.07	0.12	0.06	0.05	0.22
140	Soil Remediation	0.00	0.00	0.00	0.00	0.00	0.00	0.00	0.00	0.00
199	Other (Water Disposal)	57.94	4.67	0.01	0.01	0.00	0.00	0.00	0.00	1.08
Total Wa	aste Disposal	698.60	13.86	1.44	0.65	0.44	0.34	0.26	0.25	5.50
Cleaning	and Surface Coatings									
210	Laundering	3.41	0.14	0.00	0.00	0.00	0.00	0.00	0.00	0.00
220	Degreasing	66.07	12.12	0.00	0.00	0.00	0.02	0.02	0.02	0.01
230	Coatings and Related Processes	19.08	18.57	0.00	0.00	0.00	1.67	1.60	1.54	0.09
240	Printing	1.17	1.17	0.00	0.00	0.00	0.00	0.00	0.00	0.06
250	Adhesives and Sealants	4.82	4.21	0.00	0.00	0.00	0.02	0.02	0.02	0.00
299	Other (Cleaning and Surface Coatings)	1.42	1.08	0.01	0.11	0.00	0.02	0.02	0.02	0.00
Total Cle	eaning and Surface Coatings	95.97	37.29	0.01	0.11	0.00	1.73	1.66	1.60	0.16
Petroleum	n Production and Marketing									
310	Oil and Gas Production	4.86	2.18	0.01	0.02	0.06	0.04	0.03	0.02	0.00
320	Petroleum Refining	6.35	4.43	0.23	2.39	0.24	1.87	1.25	0.88	0.07
330	Petroleum Marketing	54.79	13.80	0.00	0.23	0.00	0.01	0.00	0.00	0.00
399	Other (Petroleum Production and Marketing)	0.60	0.58	0.01	0.01	0.00	0.00	0.00	0.00	0.00
Total Pet	troleum Production and Marketing	66.60	20.99	0.25	2.65	0.30	1.92	1.28	0.90	0.07
Industrial	Processes									
410	Chemical	5.20	3.88	0.03	0.12	0.05	0.59	0.49	0.44	0.01
420	Food and Agriculture	0.58	0.56	0.00	0.01	0.00	0.16	0.07	0.03	0.00
430	Mineral Processes	0.35	0.31	0.02	0.29	0.04	8.22	4.49	2.51	0.08
440	Metal Processes	0.11	0.09	0.04	0.25	0.03	0.38	0.30	0.22	0.00
450	Wood and Paper	0.19	0.19	0.00	0.00	0.00	6.43	4.50	2.70	0.00
460	Glass and Related Products	0.00	0.00	0.00	0.00	0.00	0.00	0.00	0.00	0.00
470	Electronics	0.01	0.01	0.00	0.00	0.00	0.01	0.00	0.00	0.00
499	Other (Industrial Processes)	7.01	5.30	0.05	0.13	0.00	1.81	1.12	0.80	9.29
T . 4 . 1 T	lustrial Processes	13.45	10.34	0.14	0.80	0.12	17.60	10.97	6.70	9.38
Total Ind										
	Evaporation									
	Evaporation Consumer Products	105.32	87.56	0.00	0.00	0.00	0.00	0.00	0.00	0.00

53 54		1.34 1.06	1.34 0.98	$0.00 \\ 0.00$	0.00 0.00	$0.00 \\ 0.00$	0.00 0.03	0.00 0.02	0.00 0.02	1.20 0.00
	I Solvent Evaporation	119.95	101.42		0.00 0.00	0.00	0.03 0.03	0.02	0.02 0.02	1.20
1014			(Continue		0.00	0.00	0.05	0.02	0.02	1.20
	Table A-1. 2018 PM2.5 and PM2.5 Precu			, ,	tegory in S	outh Coas	st Air Basiı	n (Tons pei	Dav)	
CODE	Source Category	TOG	VOC	NOx	СО	SOx	TSP	PM10	PM2.5	NH
Aiscella	neous Processes									
610	Residential Fuel Combustion	19.29	8.43	14.56	46.75	0.48	7.15	6.79	6.60	0.1
620	Farming Operations	25.38	1.43	0.00	0.00	0.00	1.60	0.78	0.16	8.
630	Construction and Demolition	0.00	0.00	0.00	0.00	0.00	46.32	22.65	2.27	0.
640	Paved Road Dust	0.00	0.00	0.00	0.00	0.00	117.88	53.87	8.13	0.
645	Unpaved Road Dust	0.00	0.00	0.00	0.00	0.00	9.87	5.86	0.58	0.
650	Fugitive Windblown Dust	0.00	0.00	0.00	0.00	0.00	3.20	1.62	0.23	0.
660	Fires	0.34	0.23	0.08	3.02	0.00	0.45	0.44	0.41	0.
670	Waste Burning and Disposal	0.81	0.47	0.19	6.31	0.05	0.72	0.70	0.63	0.
690	Cooking	2.76	1.93	0.00	0.00	0.01	11.46	11.46	11.46	0.
699	Other (Miscellaneous Processes)	0.00	0.00	0.00	0.00	0.00	0.00	0.00	0.00	25.
	RECLAIM (with Shaves)			17.77		5.47				
fotal M	liscellaneous Processes	48.58	12.49	32.60	56.08	6.01	198.65	104.17	30.47	34.
On-Road	d Motor Vehicles (EMFAC2017 PC version usin	g SCAG's link d	lata)							
710	Light Duty Passenger Auto (LDA)	32.59	29.39	23.88	316.46	0.74	11.75	11.52	4.85	6.
722	Light Duty Trucks 1 (T1)	8.50	7.71	6.01	62.10	0.08	1.18	1.16	0.51	0.
723	Light Duty Trucks 2 (T2)	16.28	14.71	15.60	145.50	0.31	3.83	3.75	1.58	3.
724	Medium Duty Trucks (T3)	14.48	13.03	14.14	126.75	0.27	2.70	2.65	1.12	3.
732	Light Heavy Duty Gas Trucks 1 (T4)	2.85	2.69	2.46	10.28	0.04	0.41	0.39	0.17	0.
733	Light Heavy Duty Gas Trucks 2 (T5)	0.41	0.39	0.39	1.35	0.01	0.08	0.07	0.03	0.
734	Medium Heavy Duty Gas Trucks (T6)	0.62	0.54	1.06	6.17	0.02	0.17	0.17	0.07	0.
736	Heavy Heavy Duty Gas Trucks (HHD)	0.02	0.01	0.06	0.41	0.00	0.00	0.00	0.00	0.
742	Light Heavy Duty Diesel Trucks 1 (T4)	0.32	0.28	8.40	1.69	0.01	0.31	0.30	0.16	0.
743	Light Heavy Duty Diesel Trucks 2 (T5)	0.11	0.10	2.77	0.58	0.01	0.13	0.13	0.06	0.
744	Medium Heavy Duty Diesels Truck (T6)	1.53	1.34	26.27	4.65	0.06	1.69	1.67	1.12	0.
746	Heavy Heavy Duty Diesel Trucks (HHD)	4.04	2.75	67.46	14.84	0.17	2.14	2.12	1.39	0.
750	Motorcycles (MCY)	9.19	8.08	2.19	41.60	0.00	0.04	0.03	0.02	0
760	Diesel Urban Buses (UB)	5.08	0.24	1.99	24.37	0.00	0.07	0.07	0.03	0.
762	Gas Urban Buses (UB)	0.01	0.01	0.03	0.06	0.00	0.01	0.01	0.01	0
771	Gas School Buses (SB)	0.06	0.04	0.06	0.48	0.00	0.07	0.07	0.03	0.
772	Diesel School Buses (SB)	0.04	0.03	2.23	0.12	0.00	0.18	0.18	0.08	0.
777	Gas Other Buses (OB)	0.12	0.11	0.25	1.23	0.01	0.05	0.04	0.02	0
778	Motor Coaches	0.05	0.05	0.89	0.20	0.00	0.04	0.04	0.02	0.
779	Diesel Other Buses (OB)	0.06	0.06	0.95	0.18	0.00	0.06	0.06	0.04	0.
780	Motor Homes (MH)	0.09	0.07	0.77	1.32	0.01	0.09	0.09	0.04	0.
	n-Road Motor Vehicles	96.44	81.62	177.86	760.34	1.74	24.98	24.51	11.35	14.
oun o		2011	01.02	177.00	100101	1	- 100	2 1101	11.00	
Other M	obile Sources									
810	Aircraft	3.68	3.63	15.51	37.66	1.77	0.75	0.73	0.66	0.
820	Trains	1.02	0.85	17.66	3.98	0.01	0.32	0.32	0.30	0.
833	Ocean Going Vessels	2.61	2.18	33.35	3.45	2.21	0.69	0.69	0.64	0.
835	Commercial Harbor Crafts	1.27	1.07	11.45	6.47	0.00	0.48	0.48	0.44	0.
840	Recreational Boats	26.02	22.45	4.88	86.44	0.01	1.54	1.39	1.05	0
	Off-Road Recreation Vehicles	2.63	2.54	0.07	3.68	0.00	0.01	0.01	0.01	0.
טרא		2.00	2.54	0.07	5.00	0.00	0.01	0.01	0.01	0.
850 860	Off-Road Equipment	47.83	42.09	49.95	544.65	0.09	3.75	3.57	3.03	0.

890 F	Fuel Storage and Handling	5.48	5.46	0.00	0.00	0.00	0.0	00	0.00	0.00	0.00
Total Othe	er Mobile Sources	91.10	80.75	134.94	691.25	4.09	7.6	68	7.33	6.25	0.16
	onary and Area Sources	1090.71	206.82	57.67	100.67	8.18	225.3		23.26	44.78	58.58
	load Vehicles	96.44	81.62	177.86	760.34	1.74	24.9		24.51	11.35	14.21
Total Other	Mobile	91.10 1278.25	80.75 369.19	134.94	691.25 1552.26	4.09	7.6 257. 9		7.33 55.10	6.25	0.16
Total	Table A-2. 2020 PM2.5 and PM2.5 Prec			370.47 Dior Sourc		14.01 in South (62.38	72.95
CODE	Source Category	ursor Emis	TOG	VOC	NOx	CO	SOx	TSP	PM10	PM2.5	NH3
	ombustion		100	100	HOK	00	box	101	1 10110	1112.5	11115
10	Electric Utilities		2.68	0.31	0.58	4.24	0.22	0.51	0.51	0.51	0.67
20	Cogeneration		0.05	0.02	0.02	0.12	0.00	0.02	0.02	0.01	0.18
30	Oil and Gas Production (Combustion)		1.13	0.12	0.71	0.61	0.01	0.10	0.10	0.09	0.22
40	Petroleum Refining (Combustion)		6.48	1.33	0.00	4.87	0.01	1.78	1.77	1.77	1.50
50	Manufacturing and Industrial		25.02	4.17	9.74	15.33	0.22	1.23	1.15	1.10	2.26
52	Food and Agricultural Processing		0.07	0.03	0.11	0.34	0.00	0.04	0.04	0.04	0.04
60	Service and Commercial		10.55	4.11	9.12	13.47	0.83	1.16	1.16	1.16	2.63
99	Other (Fuel Combustion)		0.55	0.24	2.15	1.20	0.08	0.17	0.15	0.14	0.05
Total	Fuel Combustion		46.52	10.33	22.45	40.19	1.38	4.99	4.88	4.82	7.55
Waste I	Disposal										
110	Sewage Treatment		0.38	0.27	0.00	0.00	0.00	0.02	0.00	0.00	0.23
120	Landfills		648.80	9.01	0.46	0.40	0.38	0.21	0.20	0.20	4.02
130	Incinerators		0.20	0.04	1.01	0.25	0.07	0.12	0.06	0.05	0.23
140	Soil Remediation		0.00	0.00	0.00	0.00	0.00	0.00	0.00	0.00	0.00
199	Other (Waste Disposal)		60.87	4.90	0.01	0.01	0.00	0.00	0.00	0.00	1.12
Total	Waste Disposal		710.25	14.22	1.48	0.67	0.45	0.35	0.27	0.25	5.60
Cleanin	ng and Surface Coatings										
210	Laundering		3.51	0.15	0.00	0.00	0.00	0.00	0.00	0.00	0.00
220	Degreasing		70.52	12.86	0.00	0.00	0.00	0.02	0.02	0.02	0.01
230	Coatings and Related Process Solvents		19.96	19.42	0.00	0.00	0.00	1.74	1.67	1.60	0.10
240	Printing		1.19	1.19	0.00	0.00	0.00	0.00	0.00	0.00	0.06
250	Sealants & Adhesives		5.15	4.49	0.00	0.00	0.00	0.02	0.02	0.02	0.00
299	Other (Cleaning and Surface Coatings)		1.46	1.12	0.01	0.11	0.00	0.02	0.02	0.02	0.00
Total	Cleaning and Surface Coatings		101.80	39.23	0.01	0.12	0.00	1.80	1.73	1.66	0.17
Petrole	um Production and Marketing										
310	Oil and Gas Production		4.91	2.21	0.01	0.02	0.06	0.04	0.03	0.02	0.00
320	Petroleum Refining		6.35	4.43	0.23	2.39	0.24	1.87	1.25	0.88	0.07
320	Petroleum Marketing		53.13	13.26	0.00	0.23	0.00	0.01	0.00	0.00	0.00
399	Other (Petroleum Production and Marketing)	1	0.60	0.58	0.01	0.01	0.00	0.00	0.00	0.00	0.00
Total	Petroleum Production and Marketing		64.99	20.48	0.25	2.65	0.30	1.92	1.28	0.91	0.07
Industr	ial Processes										
410	Chemical		5.42	4.03	0.03	0.12	0.05	0.61	0.51	0.45	0.01
410 420	Food and Agriculture		0.60	0.58	0.00	0.01	0.00	0.16	0.07	0.03	
420 430	Mineral Processes		0.35	0.31	0.02	0.30	0.04	8.26	4.51	2.52	
430 440	Metal Processes		0.11	0.09	0.04	0.25	0.03	0.39	0.31	0.22	
440 450	Wood and Paper		0.19	0.19	0.00	0.00	0.00	6.78	4.74	2.85	
430 460	Glass and Related Products		0.00	0.00	0.00	0.00	0.00	0.00	0.00	0.00	
400	Electronics		0.01	0.01	0.00	0.00	0.00	0.01	0.00	0.00	
+/0											

499 Total	Other (Industrial Processes) Industrial Processes	7.07 13.76	5.37 10.59	0.05 0.14	0.13 0.81	0.00 0.13	1.82 18.03	1.13 11.27	0.80 6.88	9.29 9.39
Solvent	Evaporation									
510	Consumer Products	106.49	88.55	0.00	0.00	0.00	0.00	0.00	0.00	0.00
520	Architectural Coatings and Related Solvents	12.47	11.76	0.00	0.00	0.00	0.00	0.00	0.00	0.00
530	Pesticides/Fertilizers	1.35	1.35	0.00	0.00	0.00	0.00	0.00	0.00	1.16
540	Asphalt Paving/Roofing	1.16	1.06	0.00	0.00	0.00	0.03	0.03	0.03	0.00
Total	Solvent Evaporation	121.47	102.72	0.00	0.00	0.00	0.03	0.03	0.03	1.16

		(Cont	inued)							
	Table A-2. 2020 PM2.5 and PM2.5 Precursor Emiss	sions by M	ajor Sour	ce Catego	ry in South	Coast A	ir Basin (Tons per	Day)	
CODE	Source Category	TOG	VOC	NOx	CO	SOx	TSP	PM10	PM2.5	NH3
Miscella	neous Processes									
610	Residential Fuel Combustion	19.24	8.41	13.84	46.58	0.48	7.12	6.76	6.57	0.11
620	Farming Operations	23.71	1.36	0.00	0.00	0.00	1.51	0.73	0.15	7.99
630	Construction and Demolition	0.00	0.00	0.00	0.00	0.00	50.04	24.47	2.45	0.00
640	Paved Road Dust	0.00	0.00	0.00	0.00	0.00	119.81	54.75	8.27	0.00
645	Unpaved Road and Travel Dust	0.00	0.00	0.00	0.00	0.00	9.86	5.86	0.58	0.00
650	Fugitive Windblown Dust	0.00	0.00	0.00	0.00	0.00	3.05	1.55	0.22	0.00
660	Fires	0.34	0.23	0.08	3.02	0.00	0.45	0.44	0.41	0.00
670	Waste Burning and Disposal	0.81	0.47	0.19	6.31	0.05	0.72	0.70	0.63	0.03
690	Cooking	2.84	1.99	0.00	0.00	0.01	11.80	11.80	11.80	0.00
699	Other (Miscellaneous Processes)	0.00	0.00	0.00	0.00	0.00	0.00	0.00	0.00	26.31
	RECLAIM (with Shaves)			20.52		6.08				
Total	Miscellaneous Processes	46.94	12.46	34.63	55.91	6.62	204.36	107.06	31.08	34.44
On-Roa	d Motor Vehicles									
710	Light Duty Passenger	26.80	24.46	18.30	262.74	0.70	11.71	11.48	4.83	5.88
722	Light Duty Trucks-1 (up to 3750 lb.)	7.14	6.53	4.71	50.79	0.08	1.22	1.19	0.52	0.75
723	Light Duty Trucks-2 (3751 to 5750 lb.)	13.90	12.69	11.77	119.97	0.29	3.83	3.75	1.58	2.88
724	Medium Duty Trucks (5751-8500 lb.)	12.37	11.24	10.93	105.32	0.25	2.65	2.59	1.10	3.06
732	Light Heavy Duty Gas Trucks-1 (8501-10000 lb.)	2.32	2.20	1.94	7.65	0.03	0.36	0.35	0.15	0.20
733	Light Heavy Duty Gas Trucks-2 (10001-14000 lb.)	0.35	0.33	0.32	1.05	0.01	0.07	0.06	0.03	0.03
734	Medium Heavy Duty Gas Trucks (14001-33000 lb.)	0.50	0.44	0.80	4.76	0.02	0.17	0.16	0.07	0.05
736	Heavy Heavy Duty Gas Trucks (>33000 lb.)	0.01	0.01	0.04	0.29	0.00	0.00	0.00	0.00	0.00
742	Light Heavy Duty Diesel Trucks-1 (8501-10000 lb.)	0.28	0.25	6.54	1.45	0.01	0.31	0.31	0.15	0.01
742	Light Heavy Duty Diesel Trucks-2 (10001-14000 lb.)	0.10	0.09	2.17	0.50	0.01	0.14	0.13	0.06	0.00
744	Medium Heavy Duty Diesel Trucks (14001-33000 lb.)	1.13	0.99	22.44	3.65	0.06	1.56	1.55	0.96	0.18
746	Heavy Heavy Duty Diesel Trucks (>33001 lb.)	3.47	2.17	61.49	14.39	0.18	1.95	1.93	1.16	0.33
740	Motorcycles	9.35	8.17	2.26	41.31	0.00	0.04	0.04	0.02	0.02
750	Heavy Duty Diesel Urban Buses	4.54	0.10	1.10	28.04	0.00	0.07	0.07	0.02	0.02
760	Heavy Duty Gas Urban Buses	0.01	0.01	0.03	0.06	0.00	0.01	0.01	0.01	0.02
	School Buses - Gas	0.01	0.01	0.05	0.00	0.00	0.01	0.01	0.01	0.00
771	School Buses - Diesel	0.00	0.04	2.11	0.40	0.00	0.08	0.08	0.03	0.00
772	Other Buses - Gas	0.04	0.03	0.20	1.01	0.00	0.18	0.13	0.08	0.01
777	Other Buses - Motor Coach - Diesel	0.11	0.10	0.20	0.17	0.00	0.04	0.04	0.02	0.00
778	All Other Buses - Diesel	0.04	0.04	0.75	0.17	0.00	0.05	0.05	0.02	0.00
779 780	Motor Homes	0.04	0.04	0.78	0.12	0.00	0.03	0.03	0.03	0.01
780	Motor Homes On-Road Motor Vehicles	82.62	0.05 69.97	0.68 149.37	0.87 644.70	0.01 1.67	0.08 24.55	0.08 24.09	0.04 10.88	0.02 13.46

Other M	Iobile Sources									
810	Aircraft	3.82	3.78	16.16	39.21	1.88	0.77	0.75	0.68	0.00
820	Trains	0.89	0.75	16.52	4.07	0.01	0.29	0.29	0.26	0.01
833	Ocean Going Vessels	2.77	2.32	34.72	3.66	2.32	0.73	0.73	0.67	0.03
835	Commercial Harbor Craft	1.26	1.06	10.92	6.66	0.00	0.45	0.45	0.42	0.00
840	Recreational Boats	23.38	20.21	4.67	84.14	0.01	1.39	1.25	0.95	0.01
850	Off-Road Recreational Vehicles	2.58	2.49	0.08	3.87	0.00	0.01	0.01	0.01	0.00
860	Commercial/Industrial Mobile Equipment	46.54	40.89	45.30	555.80	0.09	3.46	3.28	2.75	0.11
870	Farm Equipment	0.50	0.43	1.89	4.89	0.00	0.13	0.13	0.11	0.00
890	Fuel Storage and Handling	5.09	5.07	0.00	0.00	0.00	0.00	0.00	0.00	0.00
Total	Other Mobile Sources	86.84	76.99	130.26	702.29	4.31	7.23	6.88	5.85	0.16
Total	Stationary and Area Sources	1105.73	210.03	58.96	100.35	8.88	231.48	126.52	45.63	58.38
Total	On-Road Vehicles	82.62	69.97	149.37	644.70	1.67	24.55	24.09	10.88	13.46
Total	Other Mobile	86.84	77.00	130.26	702.29	4.32	7.23	6.88	5.86	0.16
Total -	All Sources	1275.19	357.00	338.59	1447.34	14.87	263.26	157.49	62.37	72.00

Table A-3. 2023 PM2.5 and PM2.5 Precursor Emissions by Major Source Category in South Coast Air Basin (Tons per Day)

	Table A-3. 2023 PM2.5 and PM2.5 Precu	rsor Emissions	s by Major i	Source Cate	egory in Sou	th Coast A	ir Basin ('I	ons per Da	ay)	
CODE	Source Category	TOG	VOC	NOx	CO	SOx	TSP	PM10	PM2.5	NH3
Fuel Co	mbustion									
10	Electric Utilities	2.90	0.33	0.63	4.55	0.24	0.55	0.55	0.55	0.73
20	Cogeneration	0.05	0.02	0.02	0.13	0.00	0.02	0.02	0.01	0.20
30	Oil and Gas Production (Combustion)	1.15	0.12	0.73	0.62	0.01	0.10	0.10	0.10	0.22
40	Petroleum Refining (Combustion)	6.48	1.33	0.00	4.87	0.01	1.78	1.77	1.77	1.50
50	Manufacturing and Industrial	24.36	4.20	9.69	15.53	0.23	1.22	1.14	1.09	2.21
52	Food and Agricultural Processing	0.08	0.03	0.11	0.35	0.00	0.04	0.04	0.04	0.04
60	Service and Commercial	10.44	4.05	9.04	13.35	0.87	1.16	1.15	1.15	2.58
99	Other (Fuel Combustion)	0.55	0.24	2.15	1.21	0.08	0.17	0.15	0.14	0.05
Total F	uel Combustion	46.00	10.33	22.38	40.61	1.45	5.03	4.92	4.85	7.52
Waste D	Disposal									
110	Sewage Treatment	0.39	0.28	0.00	0.00	0.00	0.02	0.00	0.00	0.24
120	Landfills	662.26	9.20	0.47	0.41	0.39	0.21	0.21	0.21	4.09
130	Incineration	0.20	0.04	1.03	0.26	0.08	0.12	0.06	0.05	0.24
140	Soil Remediation	0.00	0.00	0.00	0.00	0.00	0.00	0.00	0.00	0.00
199	Other (Water Disposal)	69.63	5.61	0.01	0.01	0.00	0.00	0.00	0.00	1.22
Total W	Vaste Disposal	732.48	15.12	1.52	0.68	0.47	0.36	0.27	0.26	5.79
Cleaning	g and Surface Coatings									
210	Laundering	3.60	0.15	0.00	0.00	0.00	0.00	0.00	0.00	0.00
220	Degreasing	76.05	13.77	0.00	0.00	0.00	0.02	0.02	0.02	0.01
230	Coatings and Related Processes	20.82	20.26	0.00	0.00	0.00	1.80	1.73	1.67	0.10
240	Printing	1.22	1.22	0.00	0.00	0.00	0.00	0.00	0.00	0.06
250	Adhesives and Sealants	5.56	4.85	0.00	0.00	0.00	0.02	0.02	0.02	0.00
299	Other (Cleaning and Surface Coatings)	1.51	1.17	0.01	0.12	0.00	0.02	0.02	0.02	0.00
Total C	leaning and Surface Coatings	108.77	41.42	0.01	0.12	0.00	1.87	1.79	1.73	0.17
Petroleu	m Production and Marketing									
310	Oil and Gas Production	5.01	2.25	0.01	0.02	0.06	0.04	0.03	0.02	0.00
320	Petroleum Refining	6.35	4.43	0.23	2.39	0.24	1.87	1.25	0.88	0.07
330	Petroleum Marketing	51.31	12.55	0.00	0.23	0.00	0.01	0.00	0.00	0.00
399	Other (Petroleum Production and Marketing)	0.60	0.58	0.01	0.01	0.00	0.00	0.00	0.00	0.00
Total P	etroleum Production and Marketing	63.27	19.80	0.25	2.65	0.30	1.92	1.28	0.91	0.07

Industria	al Processes									
410	Chemical	5.67	4.21	0.03	0.12	0.05	0.64	0.53	0.47	0.01
420	Food and Agriculture	0.62	0.60	0.00	0.01	0.00	0.16	0.07	0.03	0.00
430	Mineral Processes	0.35	0.31	0.02	0.31	0.04	8.30	4.53	2.53	0.09
440	Metal Processes	0.11	0.09	0.04	0.26	0.03	0.40	0.32	0.23	0.00
450	Wood and Paper	0.19	0.19	0.00	0.00	0.00	7.19	5.03	3.02	0.00
460	Glass and Related Products	0.00	0.00	0.00	0.00	0.00	0.00	0.00	0.00	0.00
470	Electronics	0.01	0.01	0.00	0.00	0.00	0.01	0.00	0.00	0.00
499	Other (Industrial Processes)	7.17	5.45	0.05	0.13	0.00	1.84	1.14	0.81	9.29
Total Ir	ndustrial Processes	14.13	10.88	0.14	0.83	0.13	18.53	11.63	7.09	9.40
Solvent	Evaporation									
510	Consumer Products	108.33	90.10	0.00	0.00	0.00	0.00	0.00	0.00	0.00
520	Architectural Coatings and Related Solvent	12.75	12.03	0.00	0.00	0.00	0.00	0.00	0.00	0.00
530	Pesticides/Fertilizers	1.37	1.37	0.00	0.00	0.00	0.00	0.00	0.00	1.13
540	Asphalt Paving/Roofing	1.21	1.11	0.00	0.00	0.00	0.03	0.03	0.03	0.00
Total S	olvent Evaporation	123.66	104.61	0.00	0.00	0.00	0.03	0.03	0.03	1.13

(Continued)										
	Table A-3. 2023 PM2.5 and PM2.5 Preci	ursor Emissions	by Major S	Source Cate	egory in Sou	th Coast A	Air Basin (T	fons per Da	ay)	
CODE	Source Category	TOG	VOC	NOx	CO	SOx	TSP	PM10	PM2.5	NH3
Miscella	neous Processes									
610	Residential Fuel Combustion	19.19	8.38	12.91	46.40	0.48	7.08	6.72	6.53	0.11
620	Farming Operations	21.57	1.27	0.00	0.00	0.00	1.43	0.70	0.15	7.31
630	Construction and Demolition	0.00	0.00	0.00	0.00	0.00	52.06	25.46	2.55	0.00
640	Paved Road Dust	0.00	0.00	0.00	0.00	0.00	123.29	56.34	8.51	0.00
645	Unpaved Road Dust	0.00	0.00	0.00	0.00	0.00	9.85	5.85	0.58	0.00
650	Fugitive Windblown Dust	0.00	0.00	0.00	0.00	0.00	2.87	1.47	0.21	0.00
660	Fires	0.34	0.23	0.08	3.02	0.00	0.45	0.44	0.41	0.00
670	Waste Burning and Disposal	0.81	0.47	0.19	6.31	0.05	0.72	0.70	0.63	0.03
690	Cooking	2.91	2.03	0.00	0.00	0.01	12.08	12.08	12.08	0.00
699	Other (Miscellaneous Processes)	0.00	0.00	0.00	0.00	0.00	0.00	0.00	0.00	26.82
	RECLAIM (with Shaves)			14.52		6.08				
Total M	liscellaneous Processes	44.82	12.38	27.70	55.73	6.62	209.83	109.76	31.65	34.27
On-Road data)	d Motor Vehicles (EMFAC2017 PC version using	SCAG's link								
710	Light Duty Passenger Auto (LDA)	21.75	20.15	13.55	219.35	0.65	11.85	11.61	4.84	5.79
722	Light Duty Trucks 1 (T1)	5.78	5.35	3.43	40.00	0.08	1.28	1.25	0.53	0.73
723	Light Duty Trucks 2 (T2)	11.87	10.99	8.32	98.74	0.27	3.89	3.82	1.59	2.78
724	Medium Duty Trucks (T3)	9.85	9.08	7.22	76.71	0.22	2.61	2.56	1.07	2.84
732	Light Heavy Duty Gas Trucks 1 (T4)	1.78	1.70	1.40	5.44	0.03	0.32	0.31	0.13	0.16
733	Light Heavy Duty Gas Trucks 2 (T5)	0.27	0.26	0.24	0.77	0.01	0.06	0.06	0.02	0.03
734	Medium Heavy Duty Gas Trucks (T6)	0.41	0.37	0.55	3.51	0.02	0.17	0.17	0.07	0.05
736	Heavy Heavy Duty Gas Trucks (HHD)	0.01	0.01	0.03	0.26	0.00	0.00	0.00	0.00	0.00
742	Light Heavy Duty Diesel Trucks 1 (T4)	0.24	0.21	4.43	1.17	0.01	0.31	0.30	0.15	0.01
743	Light Heavy Duty Diesel Trucks 2 (T5)	0.09	0.08	1.50	0.42	0.01	0.14	0.13	0.06	0.00
744	Medium Heavy Duty Diesels Truck (T6)	0.07	0.06	11.20	0.78	0.06	1.11	1.10	0.49	0.20
746	Heavy Heavy Duty Diesel Trucks (HHD)	2.07	0.82	42.42	13.11	0.18	1.58	1.57	0.73	0.36
750	Motorcycles (MCY)	9.70	8.44	2.36	41.77	0.00	0.04	0.04	0.02	0.02
760	Diesel Urban Buses (UB)	4.14	0.06	0.31	31.52	0.00	0.07	0.07	0.03	0.02
762	Gas Urban Buses (UB)	0.01	0.00	0.02	0.05	0.00	0.01	0.01	0.01	0.00

Total		1283.17	344.80	276.57	1356.17	15.19	268.14	159.46	61.85	71.57
Total Ot	her Mobile	81.76	72.49	124.15	719.95	4.65	6.68	6.35	5.40	0.17
Total Or	n-Road Vehicles	68.29	57.77	100.42	535.59	1.56	23.89	23.43	9.94	13.05
Total Sta	ationary and Area Sources	1133.13	214.54	52.00	100.62	8.97	237.57	129.68	46.52	58.35
Total O	ther Mobile Sources	81.76	72.49	124.15	719.95	4.65	6.68	6.35	5.40	0.17
890	Fuel Storage and Handling	4.62	4.60	0.00	0.00	0.00	0.00	0.00	0.00	0.00
870	Farm Equipment	0.44	0.38	1.60	4.94	0.00	0.11	0.11	0.10	0.00
860	Off-Road Equipment	45.30	39.71	38.03	573.47	0.09	3.08	2.89	2.40	0.12
850	Off-Road Recreation Vehicles	2.46	2.37	0.09	4.12	0.00	0.01	0.01	0.01	0.00
840	Recreational Boats	19.75	17.12	4.41	81.02	0.01	1.19	1.07	0.81	0.01
835	Commercial Harbor Crafts	1.25	1.05	10.33	6.85	0.00	0.42	0.42	0.39	0.00
833	Ocean Going Vessels	3.05	2.55	37.11	4.02	2.50	0.80	0.80	0.73	0.03
820	Trains	0.84	0.70	15.27	4.20	0.01	0.27	0.27	0.25	0.01
810	Aircraft	4.05	4.01	17.31	41.33	2.04	0.80	0.78	0.71	0.00
Other M	obile Sources									
Total O	n-Road Motor Vehicles	68.29	57.77	100.42	535.59	1.56	23.89	23.43	9.94	13.05
780	Motor Homes (MH)	0.05	0.04	0.58	0.48	0.01	0.08	0.08	0.04	0.02
779	Diesel Other Buses (OB)	0.00	0.00	0.37	0.02	0.00	0.03	0.03	0.01	0.01
778	Motor Coaches	0.01	0.01	0.35	0.08	0.00	0.02	0.02	0.01	0.00
777	Gas Other Buses (OB)	0.10	0.09	0.15	0.79	0.00	0.04	0.04	0.02	0.01
772	Diesel School Buses (SB)	0.03	0.03	1.91	0.12	0.00	0.18	0.18	0.08	0.01
771	Gas School Buses (SB)	0.07	0.05	0.06	0.48	0.00	0.09	0.09	0.04	0.01
771	Gas School Buses (SB)	0.07	0.05	0.06	0.48	0.00	0.09	0.09	0.04	0.0

Table A-4. 2026 PM2.5 and PM2.5 Precursor Emissions by Major Source Category in South Coast Air Basin (Tons per Day)

	Table A-4. 2026 PM2.5 and PM2.5 Precursor Emissions by Major Source Category in South Coast Air Basin (Tons per Day)									
CODE	Source Category	TOG	VOC	NOx	CO	SOx	TSP	PM10	PM2.5	NH3
Fuel Co	ombustion									
10	Electric Utilities	2.96	0.34	0.64	4.63	0.24	0.56	0.56	0.56	0.75
20	Cogeneration	0.05	0.02	0.03	0.13	0.00	0.02	0.02	0.01	0.20
30	Oil and Gas Production (Combustion)	1.15	0.12	0.73	0.62	0.01	0.10	0.10	0.10	0.22
40	Petroleum Refining (Combustion)	6.48	1.33	0.00	4.87	0.01	1.78	1.77	1.77	1.50
50	Manufacturing and Industrial	23.84	4.19	9.62	15.59	0.23	1.21	1.13	1.09	2.17
52	Food and Agricultural Processing	0.08	0.03	0.11	0.35	0.00	0.04	0.04	0.04	0.04
60	Service and Commercial	10.37	4.01	9.01	13.28	0.90	1.15	1.15	1.15	2.55
99	Other (Fuel Combustion)	0.55	0.24	2.15	1.21	0.08	0.17	0.16	0.14	0.05
Total	Fuel Combustion	45.48	10.29	22.30	40.68	1.49	5.03	4.92	4.85	7.47
Waste I	Disposal									
110	Sewage Treatment	0.40	0.29	0.00	0.00	0.00	0.02	0.00	0.00	0.24
120	Landfills	675.57	9.39	0.48	0.42	0.39	0.22	0.21	0.21	4.16
130	Incinerators	0.21	0.04	1.06	0.26	0.08	0.13	0.06	0.05	0.25
140	Soil Remediation	0.00	0.00	0.00	0.00	0.00	0.00	0.00	0.00	0.00
199	Other (Waste Disposal)	76.33	6.14	0.01	0.01	0.00	0.00	0.00	0.00	1.30
Total	Waste Disposal	752.51	15.85	1.55	0.70	0.48	0.36	0.28	0.27	5.95
Cleanin	g and Surface Coatings									
210	Laundering	3.69	0.15	0.00	0.00	0.00	0.00	0.00	0.00	0.00
220	Degreasing	79.08	14.27	0.00	0.00	0.00	0.02	0.02	0.02	0.01
230	Coatings and Related Process Solvents	21.42	20.84	0.00	0.00	0.00	1.84	1.76	1.70	0.10
240	Printing	1.23	1.23	0.00	0.00	0.00	0.00	0.00	0.00	0.06
250	Sealants & Adhesives	5.79	5.05	0.00	0.00	0.00	0.02	0.02	0.02	0.00
299	Other (Cleaning and Surface Coatings)	1.54	1.20	0.01	0.12	0.00	0.02	0.02	0.02	0.00

Total	Cleaning and Surface Coatings	112.75	42.75	0.01	0.12	0.00	1.91	1.83	1.76	0.18
Petroleu	ım Production and Marketing									
310	Oil and Gas Production	5.00	2.24	0.01	0.02	0.06	0.04	0.03	0.02	0.00
320	Petroleum Refining	6.35	4.43	0.23	2.39	0.24	1.87	1.25	0.88	0.07
330	Petroleum Marketing	49.88	11.85	0.00	0.23	0.00	0.01	0.00	0.00	0.00
399	Other (Petroleum Production and Marketing)	0.60	0.58	0.01	0.01	0.00	0.00	0.00	0.00	0.00
Total	Petroleum Production and Marketing	61.83	19.10	0.25	2.65	0.30	1.92	1.28	0.91	0.07
Industri	ial Processes									
410	Chemical	5.78	4.29	0.03	0.12	0.05	0.65	0.54	0.48	0.01
420	Food and Agriculture	0.62	0.61	0.00	0.01	0.00	0.16	0.07	0.03	0.00
430	Mineral Processes	0.35	0.31	0.02	0.31	0.04	8.32	4.54	2.54	0.09
440	Metal Processes	0.11	0.09	0.04	0.27	0.03	0.41	0.33	0.24	0.00
450	Wood and Paper	0.19	0.19	0.00	0.00	0.00	7.37	5.16	3.10	0.00
460	Glass and Related Products	0.00	0.00	0.00	0.00	0.00	0.00	0.00	0.00	0.00
470	Electronics	0.02	0.01	0.00	0.00	0.00	0.01	0.00	0.00	0.00
499	Other (Industrial Processes)	7.24	5.52	0.05	0.13	0.00	1.84	1.15	0.81	9.29
Total	Industrial Processes	14.32	11.03	0.14	0.84	0.13	18.77	11.79	7.19	9.40
Solvent	Evaporation									
510	Consumer Products	110.16	91.65	0.00	0.00	0.00	0.00	0.00	0.00	0.00
520	Architectural Coatings and Related Solvents	13.02	12.28	0.00	0.00	0.00	0.00	0.00	0.00	0.00
530	Pesticides/Fertilizers	1.38	1.38	0.00	0.00	0.00	0.00	0.00	0.00	1.11
540	Asphalt Paving/Roofing	1.27	1.16	0.00	0.00	0.00	0.03	0.03	0.03	0.00
Total	Solvent Evaporation	125.83	106.48	0.00	0.00	0.00	0.03	0.03	0.03	1.11

		(Cont	inued)							
	Table A-4. 2026 PM2.5 and PM2.5 Precursor Em	issions by M	ajor Sour	ce Categor	ry in South	Coast A	ir Basin ('	Tons per l	Day)	
CODE	Source Category	TOG	VOC	NOx	CO	SOx	TSP	PM10	PM2.5	NH3
Miscella	aneous Processes									
610	Residential Fuel Combustion	19.16	8.37	12.06	46.29	0.48	7.06	6.70	6.51	0.11
620	Farming Operations	21.57	1.27	0.00	0.00	0.00	1.39	0.68	0.14	7.31
630	Construction and Demolition	0.00	0.00	0.00	0.00	0.00	54.13	26.47	2.65	0.00
640	Paved Road Dust	0.00	0.00	0.00	0.00	0.00	124.79	57.03	8.61	0.00
645	Unpaved Road and Travel Dust	0.00	0.00	0.00	0.00	0.00	9.84	5.85	0.58	0.00
650	Fugitive Windblown Dust	0.00	0.00	0.00	0.00	0.00	2.70	1.39	0.20	0.00
660	Fires	0.34	0.23	0.08	3.02	0.00	0.45	0.44	0.41	0.00
670	Waste Burning and Disposal	0.81	0.47	0.19	6.31	0.05	0.72	0.70	0.63	0.03
690	Cooking	2.98	2.08	0.00	0.00	0.01	12.37	12.37	12.37	0.00
699	Other (Miscellaneous Processes)	0.00	0.00	0.00	0.00	0.00	0.00	0.00	0.00	27.34
	RECLAIM (with Shaves)			14.52		6.08				
Total	Miscellaneous Processes	44.86	12.42	26.85	55.62	6.62	213.45	111.63	32.10	34.79
On-Roa	ad Motor Vehicles									
710	Light Duty Passenger	18.00	16.86	10.56	186.07	0.58	11.64	11.41	4.73	5.61
722	Light Duty Trucks-1 (up to 3750 lb.)	4.64	4.34	2.51	31.87	0.08	1.29	1.27	0.53	0.70
723	Light Duty Trucks-2 (3751 to 5750 lb.)	10.17	9.52	6.15	83.89	0.24	3.85	3.78	1.57	2.67
724	Medium Duty Trucks (5751-8500 lb.)	7.99	7.47	4.89	59.98	0.19	2.52	2.47	1.03	2.62
732	Light Heavy Duty Gas Trucks-1 (8501-10000 lb.)	1.47	1.41	1.06	4.22	0.03	0.29	0.28	0.12	0.14
733	Light Heavy Duty Gas Trucks-2 (10001-14000 lb.)	0.21	0.20	0.18	0.62	0.00	0.06	0.05	0.02	0.02

734	Medium Heavy Duty Gas Trucks (14001-33000 lb.)	0.36	0.33	0.41	2.82	0.02	0.17	0.17	0.07	0.05	
736	Heavy Heavy Duty Gas Trucks (>33000 lb.)	0.01	0.00	0.03	0.28	0.00	0.00	0.00	0.00	0.00	
742	Light Heavy Duty Diesel Trucks-1 (8501-10000 lb.)	0.21	0.19	3.03	1.00	0.01	0.31	0.30	0.14	0.01	
743	Light Heavy Duty Diesel Trucks-2 (10001-14000 lb.)	0.08	0.07	1.05	0.37	0.01	0.14	0.14	0.07	0.00	
744	Medium Heavy Duty Diesel Trucks (14001-33000 lb.)	0.08	0.07	12.49	0.88	0.06	1.20	1.19	0.53	0.21	
746	Heavy Heavy Duty Diesel Trucks (>33001 lb.)	2.27	0.89	46.02	14.92	0.19	1.74	1.72	0.80	0.40	
750	Motorcycles	9.72	8.42	2.37	41.08	0.00	0.04	0.04	0.02	0.02	
760	Heavy Duty Diesel Urban Buses	4.22	0.06	0.32	32.12	0.00	0.07	0.07	0.03	0.02	
762	Heavy Duty Gas Urban Buses	0.00	0.00	0.02	0.05	0.00	0.01	0.01	0.01	0.00	
771	School Buses - Gas	0.08	0.06	0.06	0.52	0.00	0.10	0.10	0.04	0.01	
772	School Buses - Diesel	0.03	0.02	1.68	0.12	0.00	0.18	0.18	0.08	0.01	
777	Other Buses - Gas	0.09	0.08	0.12	0.65	0.00	0.04	0.04	0.01	0.01	
778	Other Buses - Motor Coach - Diesel	0.01	0.01	0.38	0.09	0.00	0.02	0.02	0.01	0.00	
779	All Other Buses - Diesel	0.00	0.00	0.41	0.03	0.00	0.04	0.04	0.02	0.01	
780	Motor Homes	0.03	0.03	0.52	0.30	0.01	0.08	0.08	0.04	0.02	
Total	On-Road Motor Vehicles	59.68	50.03	94.25	461.87	1.44	23.80	23.35	9.86	12.54	
Other M	Aobile Sources										
810	Aircraft	4.26	4.22	18.60	43.46	2.22	0.84	0.81	0.75	0.00	
820	Trains	0.75	0.63	13.30	4.33	0.02	0.24	0.24	0.22	0.01	
833	Ocean Going Vessels	3.36	2.81	39.29	4.43	2.69	0.87	0.87	0.80	0.04	
835	Commercial Harbor Craft	1.25	1.05	9.96	6.97	0.00	0.40	0.40	0.37	0.00	
840	Recreational Boats	16.61	14.44	4.19	78.61	0.01	1.01	0.91	0.68	0.01	
850	Off-Road Recreational Vehicles	2.34	2.26	0.09	4.32	0.00	0.01	0.01	0.01	0.00	
860	Commercial/Industrial Mobile Equipment	45.29	39.67	33.37	588.80	0.09	2.83	2.64	2.16	0.12	
870	Farm Equipment	0.39	0.34	1.36	4.98	0.00	0.09	0.09	0.08	0.00	
890	Fuel Storage and Handling	4.27	4.25	0.00	0.00	0.00	0.00	0.00	0.00	0.00	
Total	Other Mobile Sources	78.51	69.66	120.16	735.90	5.03	6.29	5.98	5.07	0.17	
Total	Stationary and Area Sources	1157.58	217.92	51.10	100.61	9.02	241.47	131.76	47.11	58.97	
Total	On-Road Vehicles	59.68	50.03	94.25	461.87	1.44	23.80	23.35	9.86	12.54	
Total	Other Mobile	78.52	69.66	120.16	735.90	5.03	6.30	5.98	5.07	0.18	
Total - A	All Sources	1295.78	337.61	265.51	1298.38	15.49	271.57	161.09	62.04	71.69	

from Prim	ary PM2.5	GOO LEVEL TH			la i
SCC	SCC_LEVEL_ONE	SCC_LEVEL_TW	SCC_LEVEL_THREE	SCC_LEVEL_FOUR	Conversion Factor
20100101	Internal Combustion Engines	Electric Generation	Distillate Oil (Diesel)	Turbine	0.070272896
20100101	Internal Combustion Engines	Electric Generation	Distillate Oil (Diesel)	Reciprocating	0.070272896
20100102	Internal Combustion Engines	Electric Generation	Distillate Oil (Diesel)	Reciprocating: Crankcase Blowby	0.07063197
20100103	Internal Combustion Engines	Electric Generation	Distillate Oli (Diesel)		0.07003197
20100106	Internal Combustion Engines	Electric Generation	Distillate Oil (Diesel)	Reciprocating: Evaporative Losses (Fuel Storage and Delivery System)	0
20100107	Internal Combustion Engines	Electric Generation	Distillate Oil (Diesel)	Reciprocating: Exhaust	0.07063197
20100109	Internal Combustion Engines	Electric Generation	Distillate Oil (Diesel)	Turbine: Exhaust	0.07063197
20100201	Internal Combustion Engines	Electric Generation	Natural Gas	Turbine	0.450549451
20100202	Internal Combustion Engines	Electric Generation	Natural Gas	Reciprocating	0.450549451
20100205	Internal Combustion Engines	Electric Generation	Natural Gas	Reciprocating: Crankcase Blowby	0.450549451
20100206	Internal Combustion Engines	Electric Generation	Natural Gas	Reciprocating: Evaporative Losses (Fuel Delivery System)	0.450549451
20100207	Internal Combustion Engines	Electric Generation	Natural Gas	Reciprocating: Exhaust	0.450549451
20100209	Internal Combustion Engines	Electric Generation	Natural Gas	Turbine: Exhaust	0.450549451
20100301	Internal Combustion Engines	Electric Generation	Gasified Coal	Turbine	0.450549451
20100702	Internal Combustion Engines	Electric Generation	Process Gas	Reciprocating	0.450549451
20100707	Internal Combustion Engines	Electric Generation	Process Gas	Reciprocating: Exhaust	0.450549451
20100801	Internal Combustion Engines	Electric Generation	Landfill Gas	Turbine	0.450549451
20100802	Internal Combustion Engines	Electric Generation	Landfill Gas	Reciprocating	0.450549451
20100802	Internal Combustion Engines	Electric Generation	Landfill Gas	Reciprocating: Crankcase Blowby	0.450549451
20100807	Internal Combustion Engines	Electric Generation	Landfill Gas	Reciprocating: Exhaust	0.450549451
20100809	Internal Combustion Engines	Electric Generation	Landfill Gas	Turbine: Exhaust	0.450549451
20100307	Internal Combustion Engines	Electric Generation	Kerosene/Naphtha (Jet Fuel)	Turbine	0.056603774
20100901	Internal Combustion Engines	Electric Generation	Kerosene/Naphtha (Jet Fuel)	Reciprocating	0.058789987
20100902	Internal Combustion Engines	Electric Generation	Kerosene/Naphtha (Jet Fuel)	Reciprocating: Exhaust	0.056603774
20100907	Internal Combustion Engines	Electric Generation	Kerosene/Naphtha (Jet Fuel)	Turbine: Exhaust	0.056603774
20100909	Internal Combustion Engines	Electric Generation	Geysers/Geothermal	Steam Turbine	0.450549451
20101001	Internal Combustion Engines	Electric Generation	Geysers/Geothermal	Well Pad Fugitives: Blowdown	0.430349431
20101020	Internal Combustion Engines	Electric Generation	Liquid Waste	Waste Oil - Turbine	0.07063197
20101302	Internal Combustion Engines	Electric Generation	Wastewater, Points of Generation	Specify Point of Generation	0
20200101	Internal Combustion Engines	Industrial	Distillate Oil (Diesel)	Turbine	0.022698613
20200101	Internal Combustion Engines	Industrial	Distillate Oil (Diesel)	Reciprocating	0.022698613
20200102	Internal Combustion Engines	Industrial	Distillate Oil (Diesel)	Turbine: Cogeneration	0.022698613
20200103	Internal Combustion Engines	Industrial	Distillate Oil (Diesel)	Reciprocating: Cogeneration	0.022698613
20200104	Internal Combustion Engines	Industrial	Distillate Oil (Diesel)	Reciprocating: Crankcase Blowby	0.022698613
20200103	Internal Combustion Engines	Industrial	Distillate Oil (Diesel)	Reciprocating: Evaporative Losses (Fuel	0.022098013
				Storage and Delivery System)	
20200107	Internal Combustion Engines	Industrial	Distillate Oil (Diesel)	Reciprocating: Exhaust	0.022698613
20200109	Internal Combustion Engines	Industrial	Distillate Oil (Diesel)	Turbine: Exhaust	0.022698613
20200201	Internal Combustion Engines	Industrial	Natural Gas	Turbine	0.450549451
20200202	Internal Combustion Engines	Industrial	Natural Gas	Reciprocating	0.450549451
20200203	Internal Combustion Engines	Industrial	Natural Gas	Turbine: Cogeneration	0.450549451
20200204	Internal Combustion Engines	Industrial	Natural Gas	Reciprocating: Cogeneration	0.450549451
20200205	Internal Combustion Engines	Industrial	Natural Gas	Reciprocating: Crankcase Blowby	0.450549451
20200207	Internal Combustion Engines	Industrial	Natural Gas	Reciprocating: Exhaust	0.450549451
20200209	Internal Combustion Engines	Industrial	Natural Gas	Turbine: Exhaust	0.450549451
20200252	Internal Combustion Engines	Industrial	Natural Gas	2-cycle Lean Burn	0.450549451
20200253	Internal Combustion Engines	Industrial	Natural Gas	4-cycle Rich Burn	0.450549451
20200254	Internal Combustion Engines	Industrial	Natural Gas	4-cycle Lean Burn	0.450549451
20200255	Internal Combustion Engines	Industrial	Natural Gas	2-cycle Clean Burn	0.450549451
20200256	Internal Combustion Engines	Industrial	Natural Gas	4-cycle Clean Burn	0.450549451
20200401	Internal Combustion Engines	Industrial	Large Bore Engine	Diesel	0.134380454
20200402	Internal Combustion Engines	Industrial	Large Bore Engine	Dual Fuel (Oil/Gas)	0.134380454
20200403	Internal Combustion Engines	Industrial	Large Bore Engine	Cogeneration: Dual Fuel	0.134380454
20200406	Internal Combustion Engines	Industrial	Large Bore Engine	Evaporative Losses (Fuel Storage and Delivery System)	0
	Internal Combustion Engines	Industrial	Large Bore Engine	Exhaust	0.134199134
20200407	internal Compusiton Engines				
20200407 20200501	Internal Combustion Engines	Industrial	Residual/Crude Oil	Reciprocating	0.08296754

Table B. List of Category Specific Conversion Factors (Developed by CARB and Used in the Imperial County 2018 SIP) to Estimate Condensable PM2.5 from Primary PM2.5

(Continued) Table B. List of Category Specific Conversion Factors (Developed by CARB and Used in the Imperial County 2018 SIP) to Estimate Condensable PM2.5 from Primary PM2.5

SCC	SCC_LEVEL_ONE	SCC_LEVEL_TWO	SCC_LEVEL_THREE	SCC_LEVEL_FOUR	Conversion Factor
20200702	Internal Combustion Engines	Industrial	Process Gas	Reciprocating Engine	0.450549451
20200705	Internal Combustion Engines	Industrial	Process Gas	Refinery Gas: Turbine	0.450549451
20200706	Internal Combustion Engines	Industrial	Process Gas	Refinery Gas:	0.450549451
20200700	Internal Combustion Engines	industriai	1100035 043	Reciprocating Engine	0.450549451
				Reciprocating: Evaporative	
20200711	Internal Combustion Engines	Industrial	Process Gas	Losses (Fuel Delivery	0.450549451
20200712		T 1 / 1	D C	System)	0 450540451
20200712 20200714	Internal Combustion Engines	Industrial Industrial	Process Gas	Reciprocating: Exhaust Turbine: Exhaust	0.450549451
20200714	Internal Combustion Engines	Industrial	Process Gas Kerosene/Naphtha (Jet Fuel)	Turbine	0.022698613
20200901	Internal Combustion Engines	Industrial	Kerosene/Naphtha (Jet Fuel)	Reciprocating	0.022698613
20200902	Internal Combustion Engines	Industrial	Kerosene/Naphtha (Jet Fuel)	Turbine: Exhaust	0.022698613
20201001	Internal Combustion Engines	Industrial	Liquified Petroleum Gas (LPG)	Propane: Reciprocating	0.450549451
20201002	Internal Combustion Engines	Industrial	Liquified Petroleum Gas (LPG)	Butane: Reciprocating	0.450549451
				Reciprocating: Crankcase	
20201005	Internal Combustion Engines	Industrial	Liquified Petroleum Gas (LPG)	Blowby	0.450549451
20201012	Internal Combustion Engines	Industrial	Liquified Petroleum Gas (LPG)	Reciprocating Engine	0.450549451
20201013	Internal Combustion Engines	Industrial	Liquified Petroleum Gas (LPG)	Turbine: Cogeneration	0.450549451
20201602	Internal Combustion Engines	Industrial	Methanol	Reciprocating Engine	0.450549451
20201607	Internal Combustion Engines	Industrial	Methanol	Reciprocating: Exhaust	0.450549451
20201609	Internal Combustion Engines	Industrial	Methanol	Turbine: Exhaust	0.450549451
20201701	Internal Combustion Engines	Industrial	Gasoline	Turbine	0.450549451
20201702	Internal Combustion Engines	Industrial	Gasoline	Reciprocating Engine	0.450549451
20201707	Internal Combustion Engines	Industrial	Gasoline	Reciprocating: Exhaust	0.450549451
20280001	Internal Combustion Engines	Industrial	Equipment Leaks	Equipment Leaks	0.450549451
20282599	Internal Combustion Engines	Industrial	Wastewater, Points of	Specify Point of	C
	, in the second s		Generation	Generation	
20300101	Internal Combustion Engines	Commercial/Institutional	Distillate Oil (Diesel)	Reciprocating	0.022698613
20300102	Internal Combustion Engines	Commercial/Institutional	Distillate Oil (Diesel)	Turbine	0.022698613
20300105	Internal Combustion Engines	Commercial/Institutional	Distillate Oil (Diesel)	Reciprocating: Crankcase Blowby	0.022698613
				Reciprocating: Evaporative	
20300106	Internal Combustion Engines	Commercial/Institutional	Distillate Oil (Diesel)	Losses (Fuel Storage and	0
				Delivery System)	
20300107	Internal Combustion Engines	Commercial/Institutional	Distillate Oil (Diesel)	Reciprocating: Exhaust	0.022698613
				Turbine: Evaporative	
20300108	Internal Combustion Engines	Commercial/Institutional	Distillate Oil (Diesel)	Losses (Fuel Storage and	0
20200100			Distillate Oil (Diesel)	Delivery System)	0.000(12
20300109 20300201	Internal Combustion Engines	Commercial/Institutional Commercial/Institutional	Natural Gas	Turbine: Exhaust	0.022698613 0.450549451
20300201	Internal Combustion Engines	Commercial/Institutional	Natural Gas	Reciprocating Turbine	0.450549451
20300202	Internal Combustion Engines	Commercial/Institutional	Natural Gas	Turbine: Cogeneration	0.450549451
20300203	Internal Combustion Engines	Commercial/institutional	Natural Gas	Reciprocating:	0.450549451
20300204	Internal Combustion Engines	Commercial/Institutional	Natural Gas	Cogeneration	0.450549451
20300207	Internal Combustion Engines	Commercial/Institutional	Natural Gas	Reciprocating: Exhaust	0.450549451
20300301	Internal Combustion Engines	Commercial/Institutional	Gasoline	Reciprocating	0.067164179
20300307	Internal Combustion Engines	Commercial/Institutional	Gasoline	Reciprocating: Exhaust	0.067164179
20300701	Internal Combustion Engines	Commercial/Institutional	Digester Gas	Turbine	0.375
				Reciprocating: POTW	0 4505 40 45 1
20300702	Internal Combustion Engines	Commercial/Institutional	Digester Gas	Digester Gas	0.450549451
				Reciprocating: Evaporative	
20300706	Internal Combustion Engines	Commercial/Institutional	Digester Gas	Losses (Fuel Storage and	0
				Delivery System)	
20300707	Internal Combustion Engines	Commercial/Institutional	Digester Gas	Reciprocating: Exhaust	0.450549451
20300801	Internal Combustion Engines	Commercial/Institutional	Landfill Gas	Turbine	0.450549451
20300802	Internal Combustion Engines	Commercial/Institutional	Landfill Gas	Reciprocating	0.450549451
20300805	Internal Combustion Engines	Commercial/Institutional	Landfill Gas	Reciprocating: Crankcase Blowby	0.450549451
20300809	Internal Combustion Engines	Commercial/Institutional	Landfill Gas	Turbine: Exhaust	0.450549451
			Kerosene/Naphtha (Jet Fuel)	Turbine: JP-4	0.450549451
20300901	Internal Combustion Engines	Commercial/Institutional	Kelosene/Napitina (Jet Fuel)	Turome. J1 -+	0.450549451

(Continued) Table B. List of Category Specific Conversion Factors (Developed by CARB and Used in the Imperial County 2018 SIP) to Estimate Condensable PM2.5 from Primary PM2.5

SCC	SCC_LEVEL_ONE	SCC_LEVEL_TWO	SCC_LEVEL_THREE	SCC_LEVEL_FOUR	Conversion Factor
20301002	Internal Combustion Engines	Commercial/Institutional	Liquified Petroleum Gas (LPG)	Butane: Reciprocating	0.450549451
20301007	Internal Combustion Engines	Commercial/Institutional	Liquified Petroleum Gas (LPG)	Reciprocating: Exhaust	0.450549451
20400101	Internal Combustion Engines	Engine Testing	Aircraft Engine Testing	Turbojet	0.071204135
20400102	Internal Combustion Engines	Engine Testing	Aircraft Engine Testing	Turboshaft	0.450549451
20400111	Internal Combustion Engines	Engine Testing	Aircraft Engine Testing	JP-5 Fuel	0.450549451
20400112	Internal Combustion Engines	Engine Testing	Aircraft Engine Testing	JP-4 Fuel	0.071204135
20400199	Internal Combustion Engines	Engine Testing	Aircraft Engine Testing	Other Not Classified	0
20400201	Internal Combustion Engines	Engine Testing	Rocket Engine Testing	Rocket Motor: Solid Propellant	0.450549451
20400202	Internal Combustion Engines	Engine Testing	Rocket Engine Testing	Liquid Propellant	0.450549451
20400299	Internal Combustion Engines	Engine Testing	Rocket Engine Testing	Other Not Classified	0
20400301	Internal Combustion Engines	Engine Testing	Turbine	Natural Gas	0.450549451
20400302	Internal Combustion Engines	Engine Testing	Turbine	Diesel/Kerosene	0.071204135
20400303	Internal Combustion Engines	Engine Testing	Turbine	Distillate Oil	0.071204135
20400305	Internal Combustion Engines	Engine Testing	Turbine	Kerosene/Naphtha	0.071204135
20400399	Internal Combustion Engines	Engine Testing	Turbine	Other Not Classified	0
20400401	Internal Combustion Engines	Engine Testing	Reciprocating Engine	Gasoline	0.071204135
20400402	Internal Combustion Engines	Engine Testing	Reciprocating Engine	Diesel/Kerosene	0.071204135
20400403	Internal Combustion Engines	Engine Testing	Reciprocating Engine	Distillate Oil	0.071204135
20400404	Internal Combustion Engines	Engine Testing	Reciprocating Engine	Process Gas	0.450549451
20400406	Internal Combustion Engines	Engine Testing	Reciprocating Engine	Kerosene/Naphtha (Jet Fuel)	0.071204135
20400407	Internal Combustion Engines	Engine Testing	Reciprocating Engine	Dual Fuel (Gas/Oil)	0.071204135
20400408	Internal Combustion Engines	Engine Testing	Reciprocating Engine	Residual Oil/Crude Oil	0.071204135
20400409	Internal Combustion Engines	Engine Testing	Reciprocating Engine	Liquified Petroleum Gas (LPG)	0.450549451
20400499	Internal Combustion Engines	Engine Testing	Reciprocating Engine	Other Not Classified	0
26000320	Internal Combustion Engines	Off-highway 2-stroke Gasoline Engines	Industrial Equipment	Industrial Fork Lift: Gasoline Engine (2-stroke)	0.071204135
26500320	Internal Combustion Engines	Off-highway 4-stroke Gasoline Engines	Industrial Equipment	Industrial Fork Lift: Gasoline Engine (4-stroke)	0.071204135
27000320	Internal Combustion Engines	Off-highway Diesel Engines	Industrial Equipment	Industrial Fork Lift: Diesel	0.071204135
27300320	Internal Combustion Engines	Off-highway LPG-fueled Engines	Industrial Equipment	Industrial Fork Lift: Liquified Petroleum Gas (LPG)	0.450549451
28500201	Internal Combustion Engines	Railroad Equipment	Diesel	Yard Locomotives	0.071204135
28888801	Internal Combustion Engines	Fugitive Emissions	Other Not Classified	Specify in Comments	0

CODE		Source Category (tmf0316)	PM2.5 Total	PM2.5 Condensable	PM2.5 Filterable
Fuel Combustion			~ - -	. . .	~
	10	Electric Utilities	0.51	0.24	0.27
	20	Cogeneration	0.01	0.00	0.01
	30	Oil and Gas Production (Combustion)	0.09	0.03	0.06
	40	Petroleum Refining (Combustion)	1.77	1.00	0.77
	50	Manufacturing and Industrial	1.12	0.61	0.51
	52	Food and Agricultural Processing	0.03	0.02	0.01
	60	Service and Commercial	1.16	0.60	0.56
	99	Other (Fuel Combustion)	0.15	0.01	0.13
Total Fuel Combustion			4.84	2.52	2.33
Waste Disposal					
	110	Sewage Treatment	0.00	0.00	0.00
	120	Landfills	0.20	0.02	0.18
	130	Incineration	0.05	0.02	0.03
	140	Soil Remediation	0.00	0.00	0.00
	199	Other (Water Disposal)	0.00	0.00	0.00
Total Waste Disposal			0.25	0.04	0.21
Cleaning and Surface Coatings	,				
cleaning and Surface Coatings	, 210	Laundering	0.00	0.00	0.00
	210	Degreasing	0.02	0.00	0.02
			1.54	0.00	1.54
	230	Coatings and Related Processes	0.00	0.00	0.00
	240	Printing	0.02	0.00	0.02
	250	Adhesives and Sealants	0.02	0.00	0.02
Total Cleaning and Surface (299 Continue	Other (Cleaning and Surface Coatings)	1.60	0.00	1.60
Total Cleaning and Surface (Coatings				
Petroleum Production and Mar	•		0.02	0.00	0.02
	310	Oil and Gas Production	0.88	0.14	0.02
	320	Petroleum Refining			
	330	Petroleum Marketing	0.00	0.00	0.00
	399	Other (Petroleum Production and Marketing)	0.00 0.90	0.00	0.00
Total Petroleum Production	and Ma	rketing	0.90	0.14	0.77
Industrial Processes			0.44	0.01	0.42
	410	Chemical	0.44 0.03	0.01 0.01	0.43 0.02
	420	Food and Agriculture	2.51	0.01	2.49
	430 440	Mineral Processes Metal Processes	0.22	0.02	0.13
	440 450	Wood and Paper	2.70	0.00	2.70
	460	Glass and Related Products	0.00	0.00	0.00
	470	Electronics	0.00	0.00	0.00
	499	Other (Industrial Processes)	0.80	0.04	0.76
Total Industrial Processes			6.70	0.16	6.53
Solvent Evaporation					
	510	Consumer Products	0.00	0.00	0.00
	520	Architectural Coatings and Related Solvent	0.00	0.00	0.00
	530	Pesticides/Fertilizers	0.00	0.00	0.00
	540	Asphalt Paving/Roofing	0.02 0.02	0.00 0.00	0.02 0.02
Total Solvent Evaporation			0.02	0.00	0.02

Table C-1. 2018 Primary, Condensable and Filterable PM2.5 Emissions by Major Source Category (Tons per Day)

(Continued)
Table C-1. 2018 Primary, Condensable and Filterable PM2.5 Emissions by Major Source Category (Tons per Day)

CODE		Source Category (tmf0316)	PM2.5 Total	PM2.5 Condensable	PM2. Filterabl
Miscellaneous Processes					
	610	Residential Fuel Combustion	6.60	0.85	5.7
	620	Farming Operations	0.16	0.00	0.1
	630	Construction and Demolition	2.27	0.00	2.2
	640	Paved Road Dust	8.13	0.00	8.1
	645	Unpaved Road Dust	0.58	0.00	0.5
	650	Fugitive Windblown Dust	0.23	0.00	0.2
	660	Fires	0.41	0.00	0.4
	670	Waste Burning and Disposal	0.63	0.00	0.
	690	Cooking	11.46	11.41	0.
	699	Other (Miscellaneous Processes)	0.00	0.00	0.
Fotal Miscellaneous Proce	sses		30.47	12.27	18.
On-Road Motor Vehicles (E	EMFAC201	7 PC version using SCAG's link data)			
	710	Light Duty Passenger Auto (LDA)	4.85		
	722	Light Duty Trucks 1 (T1)	0.51		
	723	Light Duty Trucks 2 (T2)	1.58		
	724	Medium Duty Trucks (T3)	1.12		
	732	Light Heavy Duty Gas Trucks 1 (T4)	0.17		
	733	Light Heavy Duty Gas Trucks 2 (T5)	0.03		
	734	Medium Heavy Duty Gas Trucks (T6)	0.07		
	736	Heavy Heavy Duty Gas Trucks (HHD)	0.00		
	742	Light Heavy Duty Diesel Trucks 1 (T4)	0.16		
	743	Light Heavy Duty Diesel Trucks 2 (T5)	0.06		
	744	Medium Heavy Duty Diesels Truck (T6)	1.12		
	746	Heavy Heavy Duty Diesel Trucks (HHD)	1.39		
	750	Motorcycles (MCY)	0.02		
	760	Diesel Urban Buses (UB)	0.03		
	760	Gas Urban Buses (UB)	0.01		
	702	Gas School Buses (SB)	0.03		
	771	Diesel School Buses (SB)	0.08		
	772	Gas Other Buses (OB)	0.02		
			0.06		
	778/779	Motor Coaches / Diesel Other Buses (OB)	0.04		
otal On-Road Motor Veh	780 nicles	Motor Homes (MH)	11.35		
Other Mobile Sources					
suice widdle Sources	810	Aircraft	0.66		
	820	Trains	0.30		
	833	Ocean Going Vessels	0.64		
	835	Commercial Harbor Crafts	0.45		
	840	Recreational Boats	1.05		
	850	Off-Road Recreation Vehicles	0.01		
	860	Off-Road Equipment	3.03		
	870	Farm Equipment	0.12		
	890	Fuel Storage and Handling	0.00		
fotal Other Mobile Source		Fuel Storage and Handling	6.25		
Total Stationary and Area S	ources		44.78	15.12	29.
Total On-Road Vehicles			11.35		
Total Other Mobile			6.25		

--

--

62.38

Fuel Combustion 10				
10				
	Electric Utilities	0.51	0.24	0.27
20	Cogeneration	0.01	0.00	0.01
30	Oil and Gas Production (Combustion)	0.09	0.03	0.06
40	Petroleum Refining (Combustion)	1.77	1.00	0.77
50	Manufacturing and Industrial	1.10	0.60	0.50
52	Food and Agricultural Processing	0.04	0.02	0.01
60	Service and Commercial	1.15	0.60	0.56
99	Other (Fuel Combustion)	0.15	0.02	0.12
Total Fuel Combustion		4.82	2.50	2.32
Waste Disposal				
110	Sewage Treatment	0.00	0.00	0.00
120	Landfills	0.20	0.02	0.18
120	Incineration	0.05	0.02	0.03
130	Soil Remediation	0.00	0.00	0.00
140	Other (Water Disposal)	0.00	0.00	0.00
Total Waste Disposal	Other (water Disposal)	0.25	0.04	0.21
Cleaning and Surface Coatings		0.00	0.00	0.00
210	Laundering	0.00	0.00	0.00
220	Degreasing	1.60	0.00	1.60
230	Coatings and Related Processes	0.00		
240	Printing		0.00	0.00
250	Adhesives and Sealants	0.02	0.00	0.02
299	Other (Cleaning and Surface Coatings)	0.02	0.00	0.02
Total Cleaning and Surface Coating	s	1.66	0.00	1.66
Petroleum Production and Marketing				
310	Oil and Gas Production	0.02	0.00	0.02
320	Petroleum Refining	0.88	0.14	0.74
330	Petroleum Marketing	0.00	0.00	0.00
399	Other (Petroleum Production and Marketing)	0.00	0.00	0.00
Total Petroleum Production and Ma		0.91	0.14	0.77
Industrial Processes				
410	Chemical	0.45	0.01	0.45
420	Food and Agriculture	0.03	0.01	0.02
430	Mineral Processes	2.52	0.02	2.50
440	Metal Processes	0.22	0.09	0.13
450	Wood and Paper	2.85	0.00	2.84
460	Glass and Related Products	0.00	0.00	0.00
470		0.00 0.80	0.00 0.04	0.00 0.76
499 Total Industrial Processes	Other (Industrial Processes)	6.87	0.04 0.16	6.71
Solvent Evaporation				

I-19

Total

Appendix I

on	0.10		0.03	0.00	0.03
	540	Asphalt Paving/Roofing	0.03	0.00	0.03
	530	Pesticides/Fertilizers	0.00	0.00	0.00
	520	Architectural Coatings and Related Solvent	0.00	0.00	0.00

Total Solvent Evaporation

(Continued)	
Table C-2. 2020 Primary, Condensable and Filterable PM2.5 Emissions by Major Source Category (Tons pe	r Day)

CODE		Source Category (tmf0316)	PM2.5 Total	PM2.5 Condensable	PM2.5 Filterabl
Miscellaneous Processes					
	610	Residential Fuel Combustion	6.57	0.84	5.7
	620	Farming Operations	0.15	0.00	0.1
	630	Construction and Demolition	2.45	0.00	2.4
	640	Paved Road Dust	8.27	0.00	8.2
	645	Unpaved Road Dust	0.58	0.00	0.5
	650	Fugitive Windblown Dust	0.22	0.00	0.2
	660	Fires	0.41	0.00	0.4
	670	Waste Burning and Disposal	0.63	0.00	0.6
	690	Cooking	11.80	11.75	0.0
	699	Other (Miscellaneous Processes)	0.00	0.00	0.0
Total Miscellaneous Proces	sses		31.08	12.59	18.4
On-Road Motor Vehicles (E	MFAC201	7 PC version using SCAG's link data)			
	710	Light Duty Passenger Auto (LDA)	4.83		
	722	Light Duty Trucks 1 (T1)	0.52		
	723	Light Duty Trucks 2 (T2)	1.58		
	724	Medium Duty Trucks (T3)	1.10		
	732	Light Heavy Duty Gas Trucks 1 (T4)	0.15		
	733	Light Heavy Duty Gas Trucks 2 (T5)	0.03		
	734	Medium Heavy Duty Gas Trucks (T6)	0.07		
	734	Heavy Heavy Duty Gas Trucks (HHD)	0.00		
	730	Light Heavy Duty Diesel Trucks (111D)	0.15		
	742	Light Heavy Duty Diesel Trucks 1 (14)	0.06		
	743	Medium Heavy Duty Diesels Truck (T6)	0.96		
	744	Heavy Duty Diesel Trucks (HHD)	1.16		
	740	Motorcycles (MCY)	0.02		
	760	Diesel Urban Buses (UB)	0.03		
	760	Gas Urban Buses (UB)	0.01		
	702	Gas School Buses (SB)	0.03		
	771	Diesel School Buses (SB)	0.08		
	772		0.02		
		Gas Other Buses (OB)	0.05		
	778/779	Motor Coaches / Diesel Other Buses (OB)	0.04		
Fotal On-Road Motor Veh	780 icles	Motor Homes (MH)	10.88		
Other Mobile Sources			0.69		
	810	Aircraft	0.68		
	820	Trains	0.26		
	833	Ocean Going Vessels	0.67		
	835	Commercial Harbor Crafts	0.42		
	840	Recreational Boats	0.95		
	850	Off-Road Recreation Vehicles	0.01		
	860	Off-Road Equipment	2.75		
	870	Farm Equipment	0.11		
F-4-1 O4h M-1-11- S	890	Fuel Storage and Handling	0.00		
Total Other Mobile Source	28		5.85		
Total Stationary and Area	Sources		45.63	15.44	30.1
Total On-Road Vehicles			10.88		
Total Other Mobile			5.86		
Fotal			62.37		

CODE		Source Category (tmf0316)	PM2.5 Total	PM2.5 Condensable	PM2.5 Filterable
Fuel Combustion			0.55	0.25	0.00
	10	Electric Utilities	0.55 0.01	0.25 0.00	0.29 0.01
	20	Cogeneration	0.10	0.00	0.01
	30	Oil and Gas Production (Combustion)	1.77	1.00	0.00
	40	Petroleum Refining (Combustion)	1.09	0.59	0.50
	50	Manufacturing and Industrial	0.04	0.02	0.01
	52	Food and Agricultural Processing Service and Commercial	1.15	0.59	0.56
	60 00		0.14	0.02	0.12
Total Fuel Combustion	99	Other (Fuel Combustion)	4.85	2.51	2.34
Waste Disposal	110	Sewage Treatment	0.00	0.00	0.00
	120	Landfills	0.21	0.02	0.19
	130	Incineration	0.05	0.02	0.03
	140	Soil Remediation	0.00	0.00	0.00
	199	Other (Water Disposal)	0.00	0.00	0.00
Total Waste Disposal	177	Since (Water Disposal)	0.26	0.04	0.22
Cleaning and Surface Coatings					
8	210	Laundering	0.00	0.00	0.00
	220	Degreasing	0.02	0.00	0.02
	230	Coatings and Related Processes	1.67	0.00	1.66
	240	Printing	0.00	0.00	0.00
	250	Adhesives and Sealants	0.02	0.00	0.02
	299	Other (Cleaning and Surface Coatings)	0.02	0.00	0.02
Total Cleaning and Surface Co	atings		1.73	0.00	1.72
Petroleum Production and Marke	eting				
	310	Oil and Gas Production	0.02	0.00	0.02
	320	Petroleum Refining	0.88	0.14	0.74
	330	Petroleum Marketing	0.00	0.00	0.00
	399	Other (Petroleum Production and Marketing)	0.00	0.00	0.00
Total Petroleum Production ar	nd Mar	keting	0.91	0.14	0.77
Industrial Processes					
	410	Chemical	0.47	0.01	0.47
	420	Food and Agriculture	0.03	0.01	0.02
	430	Mineral Processes	2.53	0.02	2.51
	440	Metal Processes	0.23	0.09	0.14
	450	Wood and Paper	3.02	0.00	3.02
	460	Glass and Related Products	0.00	0.00	0.00
	470	Electronics	0.00	0.00	0.00
	499	Other (Industrial Processes)	0.81	0.04	0.77
Total Industrial Processes			7.09	0.16	6.93
Solvent Evaporation					
	510	Consumer Products	0.00	0.00	0.00
	520	Architectural Coatings and Related Solvent	0.00	0.00	0.00
	530	Pesticides/Fertilizers	0.00	0.00	0.00
	540	Asphalt Paving/Roofing	0.03	0.00	0.03

Table C-3. 2023 Primary, Condensable and Filterable PM2.5 Emissions by Major Source Category (Tons per Day)

Total Solvent Evaporation

0.03

0.03

0.00

(Continued)
Table C-3. 2023 Primary, Condensable and Filterable PM2.5 Emissions by Major Source Category (Tons per Day)

CODE Miscellaneous Processes		Source Category (tmf0316)	PM2.5 Total	PM2.5 Condensable	PM2.5 Filterable
wiscenatieous Processes	610	Residential Fuel Combustion	6.53	0.83	5.70
	620	Farming Operations	0.15	0.00	0.15
	630	Construction and Demolition	2.55	0.00	2.55
	640	Paved Road Dust	8.51	0.00	8.51
	645	Unpaved Road Dust	0.58	0.00	0.58
	650	Fugitive Windblown Dust	0.21	0.00	0.21
	660	Fires	0.41	0.00	0.41
	670	Waste Burning and Disposal	0.63	0.00	0.63
	690	Cooking	12.08	12.03	0.05
	699	Other (Miscellaneous Processes)	0.00	0.00	0.00
Fotal Miscellaneous Processes	5		31.65	12.86	18.79
On-Road Motor Vehicles (EMF	FAC2017	PC version using SCAG's link data)			
	710	Light Duty Passenger Auto (LDA)	4.84		
	722	Light Duty Trucks 1 (T1)	0.53		
	723	Light Duty Trucks 2 (T2)	1.59		
	724	Medium Duty Trucks (T3)	1.07		-
	732	Light Heavy Duty Gas Trucks 1 (T4)	0.13		-
	733	Light Heavy Duty Gas Trucks 2 (T5)	0.02		
	734	Medium Heavy Duty Gas Trucks (T6)	0.07		-
	736	Heavy Heavy Duty Gas Trucks (HHD)	0.00		-
	742	Light Heavy Duty Diesel Trucks 1 (T4)	0.15		-
	743	Light Heavy Duty Diesel Trucks 2 (T5)	0.06		-
	744	Medium Heavy Duty Diesels Truck (T6)	0.49		-
	746	Heavy Heavy Duty Diesel Trucks (HHD)	0.73		-
	750	Motorcycles (MCY)	0.02		-
	760	Diesel Urban Buses (UB)	0.03		-
	762	Gas Urban Buses (UB)	0.01		-
	771	Gas School Buses (SB)	0.04		-
	772	Diesel School Buses (SB)	0.08		-
	777	Gas Other Buses (OB)	0.02		-
7	78/779	Motor Coaches / Diesel Other Buses (OB)	0.02		-
	780	Motor Homes (MH)	0.04		-
Fotal On-Road Motor Vehicle	es		9.94		_
Other Mobile Sources					
		Aircraft	0.71		-
	820	Trains	0.25 0.73		-
	833	Ocean Going Vessels	0.73		-
	835	Commercial Harbor Crafts			-
	840	Recreational Boats	0.81		-
	850	Off-Road Recreation Vehicles	0.01		-
	860	Off-Road Equipment	2.40		-
	870	Farm Equipment	0.10		-
Fotal Other Mobile Sources	890	Fuel Storage and Handling	0.00 5.40		
Total Stationary and Area Source	ces		46.52	15.72	30.80

Total On-Road Vehicles	9.94	
Total Other Mobile	5.40	
Total	61.85	

Table C-4. 2026 Primary, Condensable and Filterable PM2.5 Emissions by Major Source Category (Tons per	Day)

0.56 0.02 0.10 1.77 1.08 0.04 1.15 0.14 4.85 0.00 0.21 0.06 0.00 0.00 0.27 0.00 0.02 1.70	0.26 0.00 0.03 1.00 0.59 0.02 0.59 0.02 2.50 0.00 0.00 0.00 0.00 0.00 0.00 0.00	0.3 0.0 0.0 0.7 0.5 0.1 2.3 0.0 0.1 0.0 0.0 0.2 0.0 0.2 0.0 0.2
0.02 0.10 1.77 1.08 0.04 1.15 0.14 4.85 0.00 0.21 0.06 0.00 0.00 0.27 0.00 0.02	0.00 0.03 1.00 0.59 0.02 0.59 0.02 2.50 0.00 0.02 0.02 0.02 0.02 0.00 0.00 0.	0.0 0.0 0.7 0.5 0.1 2.3 0.0 0.1 0.0 0.1 0.0 0.0 0.0 0.0 0.0 0.0
0.10 1.77 1.08 0.04 1.15 0.14 4.85 0.00 0.21 0.06 0.00 0.00 0.27 0.00 0.00 0.27	0.03 1.00 0.59 0.02 0.59 0.02 2.50 0.00 0.00 0.00 0.00 0.00 0.00 0.00 0.00 0.00 0.00 0.00	0.0 0.7 0.5 0.1 2.3 0.0 0.1 0.0 0.1 0.0 0.0 0.0 0.0 0.0 0.0
 1.77 1.08 0.04 1.15 0.14 4.85 0.00 0.21 0.06 0.00 0.27 0.00 0.02 	1.00 0.59 0.02 0.59 0.02 2.50 0.00 0.02 0.02 0.00 0.00 0.00 0.04	0.7 0.5 0.0 0.5 0.1 2.3 0.1 2.3 0.0 0.1 0.0 0.0 0.0 0.0 0.0 0.0 0.0 0.0
1.08 0.04 1.15 0.14 4.85 0.00 0.21 0.06 0.00 0.00 0.27 0.00 0.02	0.59 0.02 0.59 0.02 2.50 0.00 0.02 0.00 0.00 0.00 0.04	0.5 0.0 0.5 0.1 2.3 0.0 0.1 0.0 0.0 0.0 0.2 0.2 0.0 0.0 0.0 0.0
0.04 1.15 0.14 4.85 0.00 0.21 0.06 0.00 0.00 0.27 0.00 0.02	0.02 0.59 0.02 2.50 0.00 0.02 0.00 0.00 0.00 0.04	0.0 0.5 0.1 2.3 0.0 0.1 0.0 0.0 0.2 0.2 0.0 0.0 0.0 0.0
 1.15 0.14 4.85 0.00 0.21 0.06 0.00 0.00 0.00 0.27 0.00 0.02 	0.59 0.02 2.50 0.00 0.02 0.02 0.00 0.00 0.04	0.5 0.1 2.3 0.0 0.1 0.0 0.0 0.0 0.2 0.2 0.0
0.14 4.85 0.00 0.21 0.06 0.00 0.00 0.27 0.00 0.02	0.02 2.50 0.00 0.02 0.02 0.00 0.00 0.00	0.1 2.3 0.0 0.1 0.0 0.0 0.2 0.2 0.0 0.0 0.0
 4.85 0.00 0.21 0.06 0.00 0.00 0.27 0.00 0.02 	2.50 0.00 0.02 0.00 0.00 0.00 0.04	2.3 0.0 0.1 0.0 0.0 0.2 0.2 0.0 0.0
0.00 0.21 0.06 0.00 0.00 0.27 0.00 0.02	0.00 0.02 0.02 0.00 0.00 0.04 0.00 0.00	0.0 0.1 0.0 0.0 0.2 0.2
0.21 0.06 0.00 0.00 0.27 0.00 0.02	0.02 0.02 0.00 0.00 0.04 0.00 0.00	0.1 0.0 0.0 0.2 0.2
0.21 0.06 0.00 0.00 0.27 0.00 0.02	0.02 0.02 0.00 0.00 0.04 0.00 0.00	0.1 0.0 0.0 0.2 0.2
0.21 0.06 0.00 0.00 0.27 0.00 0.02	0.02 0.02 0.00 0.00 0.04 0.00 0.00	0.1 0.0 0.0 0.2 0.2
0.06 0.00 0.00 0.27 0.00 0.02	0.02 0.00 0.00 0.04 0.00 0.00	0.0 0.0 0.2 0.2
0.00 0.00 0.27 0.00 0.02	0.00 0.00 0.04 0.00 0.00	0.0 0.0 0.2 0.0
0.00 0.27 0.00 0.02	0.00 0.04 0.00 0.00	0.0 0.2 0.0 0.0
0.27 0.00 0.02	0.04 0.00 0.00	0.2 0.0 0.0
0.00 0.02	0.00 0.00	0.0 0.0
0.02	0.00	0.0
0.02	0.00	0.0
0.02	0.00	0.0
1.70	0.00	1.
0.00	0.00	0.0
0.00	0.00	0.0
0.02	0.00	0.0
1.76	0.00	1.1
0.02	0.00	0.0
0.88	0.14	0.7
0.00	0.00	0.0
0.00	0.00	0.0
0.91	0.14	0.7
0.48	0.01	0.4
0.03	0.01	0.0
2.54	0.02	2.:
0.24	0.10	0.
		3.0
		0.0
		0.0
0.81		0. 7.
7.19	V.17	/.
7.19		
	0.03 2.54 0.24 3.10 0.00 0.00 0.81	$\begin{array}{cccc} 0.03 & 0.01 \\ 2.54 & 0.02 \\ 0.24 & 0.10 \\ 3.10 & 0.00 \\ 0.00 & 0.00 \\ 0.00 & 0.00 \\ 0.81 & 0.04 \end{array}$

Appendix I

	520	Architectural Coatings and Related Solvent	0.00	0.00	0.00
	530	Pesticides/Fertilizers	0.00	0.00	0.00
	540	Asphalt Paving/Roofing	0.03	0.00	0.03
ration			0.03	0.00	0.03

Total Solvent Evaporation

(Continued)
Table C-4. 2026 Primary, Condensable and Filterable PM2.5 Emissions by Major Source Category (Tons per Day)

CODE		Source Category (tmf0316)	PM2.5 Total	PM2.5 Condensable	PM2.5 Filterable
Miscellaneous Processes					
	610	Residential Fuel Combustion	6.51	0.82	5.69
	620	Farming Operations	0.14	0.00	0.14
	630	Construction and Demolition	2.65	0.00	2.65
	640	Paved Road Dust	8.61	0.00	8.61
	645	Unpaved Road Dust	0.58	0.00	0.58
	650	Fugitive Windblown Dust	0.20	0.00	0.20
	660	Fires	0.41	0.00	0.41
	670	Waste Burning and Disposal	0.63	0.00	0.63
	690	Cooking	12.37	12.32	0.05
	699	Other (Miscellaneous Processes)	0.00	0.00	0.00
Total Miscellaneous Process	ses		32.10	13.14	18.96
On-Road Motor Vehicles (EM	AFAC2017	PC version using SCAG's link data)			
	710	Light Duty Passenger Auto (LDA)	4.73		
	722	Light Duty Trucks 1 (T1)	0.53		
	723	Light Duty Trucks 2 (T2)	1.57		
	724	Medium Duty Trucks (T3)	1.03		
	732	Light Heavy Duty Gas Trucks 1 (T4)	0.12		
	733	Light Heavy Duty Gas Trucks 2 (T5)	0.02		
	734	Medium Heavy Duty Gas Trucks (T6)	0.07		
	736	Heavy Heavy Duty Gas Trucks (HHD)	0.00		
	742	Light Heavy Duty Diesel Trucks 1 (T4)	0.14		
	743	Light Heavy Duty Diesel Trucks 2 (T5)	0.07		
	744	Medium Heavy Duty Diesels Truck (T6)	0.53		
	746	Heavy Heavy Duty Diesel Trucks (HHD)	0.80		
	750	Motorcycles (MCY)	0.02		
	760	Diesel Urban Buses (UB)	0.03		
	760	Gas Urban Buses (UB)	0.01		
	702	Gas School Buses (SB)	0.04		
	772	Diesel School Buses (SB)	0.08		
	777	Gas Other Buses (OB)	0.01		
	778/779	Motor Coaches / Diesel Other Buses (OB)	0.03		
	780	Motor Homes (MH)	0.04		
Total On-Road Motor Vehic		Wotor Homes (WII)	9.86		
Other Mobile Sources					
	810	Aircraft	0.75		
	820	Trains	0.22		
	833	Ocean Going Vessels	0.80		
	835	Commercial Harbor Crafts	0.37		
	840	Recreational Boats	0.68		
	850	Off-Road Recreation Vehicles	0.01		
	860	Off-Road Equipment	2.16		

870 890 Total Other Mobile Sources	Farm Equipment Fuel Storage and Handling	0.08 0.00 5.07	 	
Total Stationary and Area Sources		47.11	16.00	31.11
Total On-Road Vehicles		9.86		
Total Other Mobile		5.07		
Total		62.04		

Appendix II

South Coast AQMD Existing Rules and Regulations

TABLE II-1

South Coast AQMD Regulation IV (Prohibitions) Rules

Rule Number	Rule Title	Adoption or Amendment Date
Rule 401	Visible Emission	11/09/01
Rule 402	Nuisance	05/07/76
Rule 403	Fugitive Dust	06/03/05
Rule 403.1	Supplemental Fugitive Dust Control Requirements for Coachella Valley Sources	04/02/04
<u>Rule 404</u>	Particulate Matter- Concentration	02/07/86
<u>Rule 405</u>	Solid Particulate Matter- Weight	02/07/86
<u>Rule 407</u>	Liquid and Gaseous Air Contaminants	04/02/82
<u>Rule 408</u>	Circumvention	05/04/18
<u>Rule 409</u>	Combustion Contaminants	08/07/81
Rule 410	Odors from Transfer Stations and Material Recovery Facilities	10/06/06
<u>Rule 415</u>	Odors from Rendering Facilities	11/03/17
Rule 429	Start-Up and Shutdown Exemption Provisions for Oxides of Nitrogen	12/20/90
Rule 430	Breakdown Provisions	07/12/96
Rule 431	Sulfur Content of Fuels	12/02/77
Rule 431.1	Sulfur Content of Gaseous Fuels	06/12/98
Rule 431.2	Sulfur Content of Liquid Fuels	09/15/00
Rule 431.3	Sulfur Content of Fossil Fuels	05/07/76
Rule 432	Gasoline Specifications	07/10/98
Rule 433	Natural Gas Quality	06/05/09
Rule 441	Research Operations	05/07/76
Rule 442 Rule 443	Usage of Solvents Labeling of Solvents	<u>12/15/00</u> 05/07/76
Rule 443	Labeling of Materials Containing Organic Solvents	12/05/86
Rule 445.1 Rule 444	Open Burning	07/12/13
Rule 444	Wood Burning Devices	05/03/13
Rule 445	Gasoline Transfer and Dispensing	03/03/13
Rule 462	Organic Liquid Loading	05/14/99
Rule 463	Organic Liquid Loading	11/04/11
Rule 464	Wastewater Separators	12/07/90
Rule 465	Refinery Vacuum-Producing Devices or Systems	08/13/99
Rule 466	Pumps and Compressors	10/07/83
Rule 466.1	Valves and Flanges	03/16/84
Rule 467	Pressure Relief Devices	03/05/82
Rule 468	Sulfur Recovery Units	10/08/76
Rule 469	Sulfuric Acid Units	02/13/81
Rule 470	Asphalt Air Blowing	05/07/76
Rule 471	Asphalt or Coal Tar Equipment	09/07/79
Rule 472	Reduction of Animal Matter	05/07/76
Rule 473	Disposal of Solid and Liquid Wastes	05/07/76
Rule 474	Fuel Burning Equipment - Oxides of Nitrogen	12/04/81
Rule 475	Electric Power Generating Equipment	08/07/78
Rule 476	Steam Generating Equipment	10/08/76
Rule 477	Coke Ovens	04/03/81
<u>Rule 480</u>	Natural Gas Fired Control Devices	10/07/77
Rule 481	Spray Coating Operations	01/11/02

TABLE II-2

Rule Number	Rule Title	Adoption or Amendment Date
Rule 1100	Implementation Schedule for NOx Facilities	01/10/20
Rule 1101	Secondary Lead Smelters/Sulfur Oxides	10/07/77
Rule 1102	Dry Cleaners Using Solvent Other Than Perchloroethylene	11/17/00
Rule 1103	Pharmaceutical and Cosmetics Manufacturing Operations	03/12/19
Rule 1104	Wood Flat Stock Coating Operations	08/13/99
Rule 1105	Fluid Catalytic Cracking Units- Oxides of Sulfur	09/01/84
Rule 1105.1	Reduction of PM10 and Ammonia Emissions from Fluid Catalytic Cracking Units	11/07/03
Rule 1106	Marine and Pleasure Craft Coatings	05/13/19
Rule 1107	Coating of Metal Parts and Products	02/07/20
<u>Rule 1108</u>	Cutback Asphalt	02/01/85
<u>Rule 1108.1</u>	Emulsified Asphalt	11/04/83
<u>Rule 1109</u>	Emissions of Oxides of Nitrogen from Boilers and Process Heaters in Petroleum Refineries	08/05/88
Rule 1110.2	Emissions from Gaseous - and Liquid-Fueled Engines	11/01/19
<u>Rule 1111</u>	Reduction of NOx Emissions from Natural-Gas-Fired, Fan-Type Central Furnaces	12/06/19
<u>Rule 1112</u>	Emissions of Oxides of Nitrogen from Cement Kilns	06/06/86
<u>Rule 1112.1</u>	Emissions of Particulate Matter and Carbon Monoxide from Cement Kilns	12/04/09
<u>Rule 1113</u>	Architectural Coatings	02/05/16
<u>Rule 1114</u>	Petroleum Refinery Coking Operations	05/03/13
<u>Rule 1115</u>	Motor Vehicle Assembly Line Coating Operations	05/02/95
<u>Rule 1116.1</u>	Lightering Vessel Operations- Sulfur Content of Bunker Fuel	10/20/78
<u>Rule 1117</u>	Emissions of Oxides of Nitrogen from Glass Melting Furnaces	01/06/84
<u>Rule 1118</u>	Control of Emissions from Refinery Flares	07/07/17
Rule 1118.1	Control of Emissions from Non-Refinery Flares	01/04/19
Rule 1119	Petroleum Coke Calcining Operations- Oxides of Sulfur	03/02/79
Rule 1120	Asphalt Pavement Heaters	08/04/78
Rule 1121	Control of Nitrogen Oxides from Residential Type, Natural-Gas-Fired Water Heaters	09/03/04
Rule 1122	Solvent Degreasers	05/01/09
Rule 1123	Refinery Process Turnarounds	12/07/90
Rule 1124	Aerospace Assembly and Component Manufacturing Operations	09/21/01
Rule 1125 Rule 1126	Metal Container, Closure, and Coil Coating Operations Magnet Wire Coating Operations	03/07/08 01/13/95
Rule 1120 Rule 1127	Emission Reductions from Livestock Waste	01/13/93
Rule 1127 Rule 1128	Paper, Fabric, and Film Coating Operations	03/08/96
Rule 1128	Aerosol Coatings	03/08/96
Rule 1129	Graphic Arts	05/02/14
Rule 1130.1	Screen Printing Operations	12/13/96
Rule 1130.1	Food Product Manufacturing and Processing Operations	06/06/03
Rule 1132	Further Control of VOC Emissions from High-Emitting Spray Booth Facilities	05/05/06
Rule 1132	Composting and Related Operations- General Administrative Requirements	01/10/03
Rule 1133.1	Chipping and Grinding Activities	07/08/11
Rule 1133.2	Emission Reductions from Co-Composting Operations	01/10/03
Rule 1133.3	Emission Reductions from Greenwaste Composting Operations	07/08/11
Rule 1134	Emissions of Oxides of Nitrogen from Stationary Gas Turbines	04/05/19
Rule 1135	Emissions of Oxides of Nitrogen from Electricity Generating Facilities	11/02/18
<u>Rule 1135.1</u>	Controlling of Emission of Oxides of Nitrogen from Electric Power Generating Equipment	03/10/82
Rule 1136	Wood Products Coatings	06/14/96
Rule 1130	PM10 Emission Reductions from Woodworking Operations	02/01/02
Rule 1137	Control of Emissions from Restaurant Operations	11/14/97
Rule 1140	Abrasive Blasting	08/02/85
Rule 1141	Control of Volatile Organic Compound Emissions from Resin Manufacturing	11/17/00
Rule 1141.1	Coatings and Ink Manufacturing	11/17/00
Rule 1141.2	Surfactant Manufacturing	01/11/02
Rule 1142	Marine Tank Vessel Operations	07/19/91
Rule 1143	Consumer Paint Thinners and Multi-Purpose Solvents	12/03/10
Rule 1144	Metalworking Fluids and Direct-Contact Lubricants	07/09/10

 TABLE II-2 (Continued)

 South Coast AQMD Existing Regulation XI (Source Specific Standards) Rules

Rule Number	Rule Title	Adoption or
		Amendment Date
Rule 1145	Plastic, Rubber, Leather, and Glass Coatings	12/04/09
<u>Rule 1146</u>	Emissions of Oxides of Nitrogen from Industrial, Institutional and Commercial Boilers, Steam Generators, and Process Heaters	12/07/18
<u>Rule 1146.1</u>	Emissions of Oxides of Nitrogen from Small Industrial, Institutional, and Commercial Boilers, Steam Generators, and Process Heaters	12/07/18
<u>Rule 1146.2</u>	Emissions of Oxides of Nitrogen from Large Water Heaters and Small Boilers and Process Heaters	12/07/18
Rule 1147	NOx Reductions from Miscellaneous Sources	07/07/17
<u>Rule 1148</u>	Thermally Enhanced Oil Recovery Wells	11/05/82
Rule 1148.1	Oil and Gas Production Wells	09/04/15
<u>Rule 1148.2</u>	Notification and Reporting Requirements for Oil and Gas Wells and Chemical Suppliers	09/04/15
<u>Rule 1149</u>	Storage Tank and Pipeline Cleaning and Degassing	05/02/08
<u>Rule 1150</u>	Excavation of Landfill Sites	10/15/82
<u>Rule 1150.1</u>	Control of Gaseous Emissions from Municipal Solid Waste Landfills	04/01/11
<u>Rule 1151</u>	Motor Vehicle and Mobile Equipment Non-Assembly Line Coating Operations	09/05/14
<u>Rule 1153</u>	Commercial Bakery Ovens	01/13/95
<u>Rule 1153.1</u>	Emissions of Oxides of Nitrogen from Commercial Food Ovens	11/07/14
<u>Rule 1155</u>	Particle Matter (PM) Control Devices	05/02/14
<u>Rule 1156</u>	Further Reductions of Particulate Emissions from Cement Manufacturing Facilities	11/06/15
<u>Rule 1157</u>	PM10 Emission Reductions from Aggregate and Related Operations	09/08/06
Rule 1158	Storage, Handling, and Transport of Coke, Coal, and Sulfur	07/11/08
<u>Rule 1159</u>	Nitric Acid Units – Oxides of Nitrogen	12/06/85
Rule 1162	Polyester Resin Operations	07/08/05
<u>Rule 1163</u>	Control of Vinyl Chloride Emissions	06/07/85
<u>Rule 1164</u>	Semiconductor Manufacturing	01/13/95
<u>Rule 1166</u>	Volatile Organic Compound Emissions from Decontamination of Soil	05/11/01
<u>Rule 1168</u>	Adhesive and Sealant Applications	10/06/17
<u>Rule 1170</u>	Methanol Compatible Fuel Storage and Transfer	05/06/88
<u>Rule 1171</u>	Solvent Cleaning Operations	05/01/09
<u>Rule 1173</u>	Control of Volatile Organic Compound Leaks and Releases from Components at Petroleum Facilities and Chemical Plants	02/06/09
<u>Rule 1174</u>	Control of Volatile Organic Compound Emissions from the Ignition of Barbecue Charcoal	10/05/90
Rule 1175	Control of Emissions from the Manufacture of Polymeric Cellular (Foam) Products	11/05/10
Rule 1176	VOC Emissions from Wastewater Systems	09/13/96
Rule 1177	Liquefied Petroleum Gas Transfer and Dispensing	06/01/12
Rule 1178	Further Reductions of VOC Emissions from Storage Tanks at Petroleum Facilities	04/06/18
Rule 1179	Publicly Owned Treatment Works Operations	03/06/92
Rule 1180	Refinery Fenceline and Community Air Monitoring	12/01/17
Rule 1183	Outer Continental Shelf (OCS) Air Regulations	03/12/93
Rule 1185	PM10 Emissions from Paved and Unpaved Roads, and Livestock Operations	
Rule 1186.1	Less-Polluting Sweepers	07/11/08
		01/09/09
<u>Rule 1189</u>	Emission from Hydrogen Plant Process Vents	01/21/00
Rule 1191	Clean On-Road and Light- and Medium-Duty Public Fleet Vehicles	06/16/00
<u>Rule 1192</u>	Clean On-Road Transit Buses	06/16/00
<u>Rule 1193</u>	Clean On-Road Residential and Commercial Refuse Collection Vehicles	07/09/10
Rule 1194	Commercial Airport Ground Access	10/20/00
Rule 1195	Clean On-Road School Buses	05/05/06
Rule 1196	Clean On-Road Heavy-Duty Public Fleet Vehicles	06/06/08

TABLE II-3
South Coast AQMD Regulation XX (REgional CLean Air Incentives Market (RECLAIM))
Rules

Rule Number		Adoption or Amendment Date
Rule 2000	General	05/06/05
Rule 2001	Applicability	07/12/19
Rule 2002	Allocations for Oxides of Nitrogen (NOx) and Oxides of Sulfur (SOx)	10/05/18
<u>Rule 2004</u>	Requirements	04/06/07
<u>Rule 2005</u>	New Source Review for RECLAIM	12/04/15
<u>Rule 2006</u>	Permits	05/11/01
<u>Rule 2007</u>	Trading Requirements	04/06/07
<u>Rule 2008</u>	Mobile Source Credits	10/05/93
<u>Rule 2009</u>	Compliance Plan for Power Producing Facilities	01/07/05
<u>Rule 2009.1</u>	Compliance Plan for Forecast Reports for Non Power Producing Facilities	05/11/01
<u>Rule 2010</u>	Administrative Remedies and Sanctions	04/06/07
<u>Rule 2011</u>	Requirements for Monitoring, Reporting, and Recordkeeping for Oxides of Sulfur (SOx) Emissions	05/06/05
<u>Rule 2012</u>	Requirements for Monitoring, Reporting, and Recordkeeping for Oxides of Nitrogen (NOx) Emissions	05/06/05
Rule 2015	Backstop Provisions	06/04/04
Rule 2020	RECLAIM Reserve	05/11/01

Appendix III

CARB Existing Regulations

Appendix III

CARB Existing Regulations

Board ActionHearingOmnibus Low-NOx Regulation: The Omnibus Regulation establishes new exhaust emission standards, test procedures, and other emission-related requirements for 2024 and subsequent model year California-certified m-road heavy-duty engines.8/27.Control Measure for Ocean-Going Vessels At Berth: The Regulation would take effect in 2021 and is lesigned to achieve further emissions from vessels at berth to reduce adverse health impacts to communities urrounding ports and terminals throughout California. These benefits would be achieved by including new ressel categories (such as vehicle carriers and tanker vessels), new ports, and independent marine terminals.8/27.Procedures for the Exemption of Add-On and Modified Part(s) for On-Road Vehicles/Engines: The pdated aftermarket part procedures incorporate language reflecting current vehicle and engine emissions elated technologies and standards. It also clarifies the requirements to improve review, testing, and approval iming to get products to market sooner.7/23.Advanced Clean Trucks Regulation: The requirements for truck manufacturers sell zero-emission trucks in California and a one time requirement for large entities to report about their facilities, types of truck services sed, and fleet of vehicles.6/25.Updates to the 2019 Architectural Coatings Suggested Control Measure: The amended 20191000000000000000000000000000000000000	7/20 7/20 8/20
m-rocedures, and other emission-related requirements for 2024 and subsequent model year California-certified 8/27. m-road heavy-duty engines. 8/27. Control Measure for Ocean-Going Vessels At Berth: The Regulation would take effect in 2021 and is 8/27. lesigned to achieve further emissions from vessels at berth to reduce adverse health impacts to communities 8/27. urrounding ports and terminals throughout California. These benefits would be achieved by including new 8/27. ressel categories (such as vehicle carriers and tanker vessels), new ports, and independent marine terminals. 8/27. Procedures for the Exemption of Add-On and Modified Part(s) for On-Road Vehicles/Engines: The 8/27. updated aftermarket part procedures incorporate language reflecting current vehicle and engine emissions 7/23. elated technologies and standards. It also clarifies the requirements to improve review, testing, and approval 7/23. iming to get products to market sooner. 7/23. Advanced Clean Trucks Regulation: The requirements for truck manufacturers sell zero-emission trucks in California and a one time requirement for large entities to report about their facilities, types of truck services ised, and fleet of vehicles. 6/25.	7/20 8/20
m-road heavy-duty engines. 2000 model Control Measure for Ocean-Going Vessels At Berth: The Regulation would take effect in 2021 and is lesigned to achieve further emissions from vessels at berth to reduce adverse health impacts to communities urrounding ports and terminals throughout California. These benefits would be achieved by including new ressel categories (such as vehicle carriers and tanker vessels), new ports, and independent marine terminals. 8/27. Procedures for the Exemption of Add-On and Modified Part(s) for On-Road Vehicles/Engines: The pdated aftermarket part procedures incorporate language reflecting current vehicle and engine emissions elated technologies and standards. It also clarifies the requirements to improve review, testing, and approval timing to get products to market sooner. 7/23. Advanced Clean Trucks Regulation: The requirements for truck manufacturers sell zero-emission trucks in California and a one time requirement for large entities to report about their facilities, types of truck services issed, and fleet of vehicles. 6/25.	7/20 8/20
Control Measure for Ocean-Going Vessels At Berth: The Regulation would take effect in 2021 and is 8/27. Resigned to achieve further emissions from vessels at berth to reduce adverse health impacts to communities 8/27. urrounding ports and terminals throughout California. These benefits would be achieved by including new 8/27. ressel categories (such as vehicle carriers and tanker vessels), new ports, and independent marine terminals. 8/27. Procedures for the Exemption of Add-On and Modified Part(s) for On-Road Vehicles/Engines: The 7/23. pdated aftermarket part procedures incorporate language reflecting current vehicle and engine emissions 7/23. elated technologies and standards. It also clarifies the requirements to improve review, testing, and approval 7/23. iming to get products to market sooner. 7/23. Advanced Clean Trucks Regulation: The requirements for truck manufacturers sell zero-emission trucks in California and a one time requirement for large entities to report about their facilities, types of truck services issed, and fleet of vehicles.	<u>3/20</u>
esigned to achieve further emissions from vessels at berth to reduce adverse health impacts to communities urrounding ports and terminals throughout California. These benefits would be achieved by including new ressel categories (such as vehicle carriers and tanker vessels), new ports, and independent marine terminals. 8/27. Procedures for the Exemption of Add-On and Modified Part(s) for On-Road Vehicles/Engines: The pdated aftermarket part procedures incorporate language reflecting current vehicle and engine emissions elated technologies and standards. It also clarifies the requirements to improve review, testing, and approval timing to get products to market sooner. 7/23. Advanced Clean Trucks Regulation: The requirements for truck manufacturers sell zero-emission trucks in California and a one time requirement for large entities to report about their facilities, types of truck services used, and fleet of vehicles. 6/25.	<u>3/20</u>
urrounding ports and terminals throughout California. These benefits would be achieved by including new ressel categories (such as vehicle carriers and tanker vessels), new ports, and independent marine terminals. ^{6/21} Procedures for the Exemption of Add-On and Modified Part(s) for On-Road Vehicles/Engines: The pdated aftermarket part procedures incorporate language reflecting current vehicle and engine emissions elated technologies and standards. It also clarifies the requirements to improve review, testing, and approval iming to get products to market sooner. <u>7/23</u> Advanced Clean Trucks Regulation: The requirements for truck manufacturers sell zero-emission trucks in California and a one time requirement for large entities to report about their facilities, types of truck services issed, and fleet of vehicles. <u>6/25</u>	<u>3/20</u>
essel categories (such as vehicle carriers and tanker vessels), new ports, and independent marine terminals. Procedures for the Exemption of Add-On and Modified Part(s) for On-Road Vehicles/Engines: The pdated aftermarket part procedures incorporate language reflecting current vehicle and engine emissions elated technologies and standards. It also clarifies the requirements to improve review, testing, and approval iming to get products to market sooner. 7/23 Advanced Clean Trucks Regulation: The requirements for truck manufacturers sell zero-emission trucks in California and a one time requirement for large entities to report about their facilities, types of truck services issed, and fleet of vehicles. 6/25	
Procedures for the Exemption of Add-On and Modified Part(s) for On-Road Vehicles/Engines: The pdated aftermarket part procedures incorporate language reflecting current vehicle and engine emissions elated technologies and standards. It also clarifies the requirements to improve review, testing, and approval iming to get products to market sooner. 7/23. Advanced Clean Trucks Regulation: The requirements for truck manufacturers sell zero-emission trucks in California and a one time requirement for large entities to report about their facilities, types of truck services issed, and fleet of vehicles. 6/25.	
pdated aftermarket part procedures incorporate language reflecting current vehicle and engine emissions 7/23 elated technologies and standards. It also clarifies the requirements to improve review, testing, and approval 7/23 iming to get products to market sooner. Advanced Clean Trucks Regulation: The requirements for truck manufacturers sell zero-emission trucks in California and a one time requirement for large entities to report about their facilities, types of truck services issed, and fleet of vehicles. 6/25	
Image: Product standards It also clarifies the requirements to improve review, testing, and approval iming to get products to market sooner. Image: Product standards It also clarifies the requirements to improve review, testing, and approval iming to get products to market sooner. Image: Product standards It also clarifies the requirements for truck manufacturers sell zero-emission trucks in California and a one time requirement for large entities to report about their facilities, types of truck services issed, and fleet of vehicles.	
iming to get products to market sooner. Advanced Clean Trucks Regulation: The requirements for truck manufacturers sell zero-emission trucks in California and a one time requirement for large entities to report about their facilities, types of truck services issed, and fleet of vehicles. 6/25	/20
Advanced Clean Trucks Regulation: The requirements for truck manufacturers sell zero-emission trucks in California and a one time requirement for large entities to report about their facilities, types of truck services issed, and fleet of vehicles.	/20
California and a one time requirement for large entities to report about their facilities, types of truck services $\frac{6/25}{100}$ (5.1)	/20
sed, and fleet of vehicles.	
Indates to the 2019 Architectural Coatings Suggested Control Measure: The amended 2019	
Architectural Coatings Suggested Control Measure to add a new coating category for Photovoltaic Coatings 5/28	3/20
nd establish a limit on the volatile organic content of the coatings.	
Amendments to the Regulation on the Commercialization of Alternative Diesel Fuels: The amendments	
the ADF Regulation to reinforce the emissions certification testing requirements and require biodiesel	
dditives and ADF formulations to be certified according to new certification procedures. The amendments 4/23	/20
einforce the originally intended efficacy of additives or alternative diesel formulations certified to mitigate	
otential oxides of nitrogen (NOx) emissions increases from the use of biodiesel.	
an Joaquin Valley Agricultural Equipment Incentive Measure: The San Joaquin Valley Agricultural	
Equipment Incentive Measure for submission to the United States Environmental Protection Agency as a	2/10
evision to the California State Implementation Plan (SIP). The measure achieves SIP creditable emission $\frac{12/13}{12}$	3/19
eductions from agricultural equipment incentive projects.	
mendments to the Regulation for Limiting Ozone Emissions from Indoor Air Cleaning Devices: The	2/10
$\frac{12/12}{12}$	2/19
Amendments to the Low Carbon Fuel Standard: The amendments to the Low Carbon Fuel Standard (LCFS)	
Regulation, focusing on strengthening the program's cost containment provisions and ensuring that LCFS <u>11/21</u>	1/19
esidential charging credit revenue value benefits disadvantaged and low-income communities.	
Zero-Emission Airport Shuttle Regulation: The regulation will transition combustion powered airport shuttles	
o zero-emission vehicles and will apply to private and public fixed destination shuttles that serve California's <u>6/27</u>	'/19
commercial airports.	
Updates to the Architectural Coatings Suggested Control Measure: The updates to the SCM would reduce	
volatile organic compound (VOC) limits for several coating categories, create two new coatings categories, and	
et limits for colorants (tints) added to architectural coatings at the point of sale. The updated SCM would serve 5/23.	5/19
is a model rule and assist air districts in their efforts to further reduce VOC emissions to meet ambient air quality	
tandards for ozone.	
Amendments to the Regulation for the Certification of Vapor Recovery Systems for Cargo Tanks: The	
mendments to the Certification of Vapor Recovery Systems on Cargo Tanks Regulation that establish a	
egulatory mechanism to periodically evaluate program costs and subsequently adjust the certification fee to	
ecover these costs, per the authority under the Health and Safety Code section 41962. In addition, the $\frac{4/25}{2}$	5/19
mendments will establish: (1) a requirement for a public meeting prior to adjusting fees, (2) an effective date of	
anuary 1 following a fee revision, (3) the cost of replacement decals, and (4) procedures to request a certification	
ee refund.	
Amendments to the Red Sticker Program for Off-Highway Recreational Vehicles: The amendments to the	
Red Sticker Program for Off-Highway Recreation Vehicles (OHRV). OHRV are primarily used in public State	
parks and federally designated lands, as well as on private tracks. The goal of the amendments is to end the	
surrent red sticker program which allows for CARR certification of OHRV that do not meet emissions standards	/10
The amendments include provisions that end the certification of new red sticker vehicles, end riding restrictions $\frac{4/25}{2}$	/19
on public lands for existing red sticker vehicles, establish new OHRV emissions standards, and increase	
ncentives for fleet emissions averaging and zero emission OHRV. The amendments are intended to cause	
missions reductions from OHRV in California while ensuring availability for California dealers and riders.	

Board Action	Hearing Date
Amendments to the On-Road Heavy-Duty Diesel-Fueled Residential and Commercial Solid Waste	
Collection Vehicles Regulation to Include Heavy Cranes: The amendments include two distinct changes to the regulation, (1) to ensure that compliant SWCVs do not experience registration delays at the California Department of Motor Vehicles due to recent changes in California law; (2) to provide a more cost-effective compliance option for specialized heavy cranes.	<u>1/24/19</u>
Innovative Clean Transit Regulation, a Replacement of the Fleet Rule for Transit Agencies: The Innovative Clean Transit (ICT) Regulation that requires California transit agencies to gradually transition their buses to zero- emission technologies. The ICT regulation is structured to allow transit agencies to take advantage of incentive programs by acting early and in a manner to implement plans that are best suited for their own situations.	<u>12/14/18</u>
California Cap on Greenhouse Gas Emissions and Market-Based Compliance Mechanisms Regulation: The Cap-and-Trade Regulation amendments are intended to conform with the requirements in AB 398, respond to Board direction in Resolution 17-21, and enhance program implementation and oversight. The amendments include changes to provisions relating to free allocation for minimizing leakage and transition assistance, offsets usage limits and criteria related to direct environmental benefits in the State, and cost containment.	<u>12/13/18</u>
Amendments to the Regulation for the Mandatory Reporting of Greenhouse Gas Emissions: The Mandatory Reporting of Greenhouse Gas Emissions amendments are targeted revisions to clarify the existing regulation related to how entities report their greenhouse gas emissions to support the Cap-and-Trade Program, and to ensure the data that are collected for CARB's climate change programs are complete and accurate.	<u>12/13/18</u>
Revisions to On Board Diagnostic System Requirements, Including the Introduction of Real Emissions Assessment Logging, for Heavy Duty Engines, Passenger Cars, Light-Duty Trucks, and Medium-Duty Vehicles and Engine: The amendments to the heavy-duty (HD) On Board Diagnostic (OBD) and medium-duty OBD II requirements update the monitoring requirements for gasoline and diesel vehicles, to require more data parameters to be tracked and reported by the engine/vehicle, and to clarify and improve the regulation where necessary.	<u>11/15/18</u>
California Certification Procedures for Light-Duty Engine Packages for Use in New Light-Duty Specially- Produced Motor Vehicles for 2019 and Subsequent Model Years: The California Regulation and Certification Procedures for Light-Duty Engine Packages for Use In New Light-Duty Specially-Produced Motor Vehicles for 2019 And Subsequent Model Years.	<u>10/25/18</u>
Amendments to California Specifications for Fill Pipes and Openings of Motor Vehicle Fuel Tanks: The amendments to Vehicle Fill Pipe Specifications to help ensure new motor vehicle fill pipes are compatible and form a good seal with Phase II recovery nozzles that are certified for use at California gasoline stations as a means to reduce overpressure.	<u>10/25/18</u>
Amendments to Enhanced Vapor Recovery Regulations to Standardize Gas Station Nozzle Spout Dimensions to Help Address Storage Tank Overpressure: The amendments to Enhanced Vapor Recovery Regulations to standardize gas station nozzle spout dimensions to improve compatibility with newer motor vehicle fill pipes. This compatibility is necessary to reduce air ingestion at the nozzle, which will help reduce storage tank overpressure conditions.	<u>10/25/18</u>
Amendments to the Low-Emission Vehicle III Greenhouse Gas Emission Regulation: The amendments to the Low-Emission Vehicle III greenhouse gas emission regulation to clarify that the "deemed to comply" option for model years 2021 through 2025 is applicable only if the currently adopted federal regulations remain in effect.	<u>9/27/18</u>
Amendments to the Low Carbon Fuel Standard Regulation and to the Regulation on Commercialization of Alternative Diesel Fuels: The amendments designed to strengthen the Low Carbon Fuel Standard (LCFS) regulation through 2030 in line with the Senate Bill 32 greenhouse gas reduction goals. The amendments would enhance LCFS credit for zero-emission vehicle fueling infrastructure per Governor Brown's Executive Order B- 48-18, a protocol to enable credit generation for carbon capture and sequestration projects, expand fuel types and vehicle applications to which the LCFS regulation applies (including adding alternative jet fuel), improve crediting for innovative actions at petroleum refineries, and establish an independent third-party verification and verifier accreditation system to ensure accuracy of LCFS reported data. The amendments also include a number of technical changes to improve, simplify, streamline, and clarify the regulation	<u>9/27/18</u>
Amendments to California Emission Control System Warranty Regulations and Maintenance Provisions for 2022 and Subsequent Model Year On-Road Heavy-Duty Diesel Vehicles with Gross Vehicle Weight Rating Greater Than 14,000 Pounds and Heavy-Duty Diesel Engines in Such Vehicles: The amendments to the California warranty and maintenance provisions for on-road heavy-duty (HD) diesel vehicles, and the engines used in such vehicles. Currently, because the warranty mileage period is disproportionate to the actual service lives of many modern HD vehicles and engines, vehicle owners have no incentive to pay for repairs of emissions- related problems that do not adversely affect fuel economy or performance, which results in additional emissions. The amendments lengthen both the existing warranty periods and minimum maintenance intervals so as to reduce emissions by incentivizing vehicle owners to perform required maintenance and to seek more timely repairs, and to encourage manufacturers to design and produce more durable parts.	<u>6/28/18</u>

mendments to the Heavy-Duty Vehicle Inspection Program and Periodic Smoke Inspection Program: the amendments lower the allowable opacity limit for HD vehicles operating in California for both the DVIP and PSIP, establish reporting requirements for the PSIP and smoke tester training requirements, and low 2013 model year and newer engines to report on-board diagnostic data in lieu of performing the annual SIP smoke test.5/25/18mendments to the Consumer Products Regulation and Method 310: The amendments to the consumer roducts regulation established an alternate compliance option for multi-purpose lubricant (MPL) products.5/25/18egulation for Prohibitions on Use of Certain Hydrofluorocarbons in Stationary Refrigeration and Foam nd-Uses: The regulation provides prohibitions on the use of certain high-global warming potential /drofluorocarbons (HFC) in stationary refrigeration and foam end-uses. The objective is to preserve HFC nissions reductions expected from the federal Significant New Alternatives Policy (SNAP) Rules for ertain end-uses for which compliance dates have either already passed or are imminent.3/23/183/23/183/23/18uidelines outline the California Air Resources Board's plans for expending these funds in a manner onsistent with the legislative direction from two bills, existing statutes, and regulations. The Guidelines escribe district funding allocations, eligible project categories and criteria, program implementation details, alifornia Greenhouse Gas Emissions Standards for Medium- and Heavy-Duty Engines and Vehicles, and	Board Action	Hearing Date
he amendments lower the allowable opacity limit for HD vehicles operating in California for both the DVP and SPR establish reporting requirements, and to 213 model year and newer engines to report on-board diagnostic data in lieu of performing the annual SP smoke test. Service of the Consumer Products Regulation and Method 310: The amendments to the consumer foucts regulation for multi-purpose lubricant (MPL) products. Sequation of Prohibitions on Use of Certain Hydrofluorocarbons in Stationary Refrigeration and Form for multi-purpose lubricant (MPL) products. Sequation for Prohibitions on Use of Certain Hydrofluorocarbons (HPC) in stationary refrigeration and foam end-uses. The objective is to preserve HFC missions reductions expected from the federal Significant New Alternatives Policy (SNAP) Rules for train end-uses for which compliance dates have either already passed or are imminent. Minding Agricultural Replacement Measures for Emission Reductions Program Guidelines: The uidelines outline the Califormia Air Resources Board's plans for expending these funds in a manner sustaisent with the legislative direction from two bills, existing statutes, and regulations. The Guidelines scerbe district funding allocations, eligible project categories and criteria, program implementation details, and the uistificant westments. alifornia Greenhouse Gas Emissions Standards are largely harmonize with the federal Phase 2 standards, and oposed amendments to the Tractor-Trailer GRIC regulation to harmonize California Hsc. mendments to 210 for Stard of Stard 23. and the California Hsc. mendments to the Antoren-Trailer GRIC regulation in the Regulation of the Regulation for hose investments to the Arborne Toxic Control Measure For New Alternatives designed for use on alifornia passenger cars and maks to allow them to be used for Low Perfave with law corresponding there for procedines used toor have Regulation Graves and tracks to alary theoremiston scalad prove anternatis Regulation. Evisions to the Carl Moyer Memoria		
10w 2013 model year and newer engines to report on-board diagnostic data in lieu of performing the annual SP smoke test. 525/18 mendments to the Consumer Products Regulation and Method 310: The amendments to the consumer oducts regulation revises provides prohibitions on the use of certain high-reposel ubricant (MPL) products. 5225/18 oducts regulation rovides prohibitions on the use of certain high-regulaton provides prohibition for these investments. 3/23/18 alfornia Freenhouse Gas Emissions Standards are largely harmonize with the federal Phase 2 standards, and oposed amendments to the Tractor-Trailer GHG regulaton with the proposed Phase 2 and or B3 2 and or B	The amendments lower the allowable opacity limit for HD vehicles operating in California for both the	
SIP smoke test. 52/21/18 mendments to the Consumer Products Regulation and Method 310: The amendments to the consumer oducts regulation established an alternate compliance option for multi-purpose lubricant (MPL) products. 52/21/18 regulation for Prohibitions on Use of Certain Hydrofluorcarbos in Stationary Refrigeration and Foam and Uses: The regulation provides prohibitions on the use of certain high-global warming potential advolutors. The objective is to preserve HFC mission steductions expected from the federal Significant New Alternatives Policy (SNAP) Rules for rinin end-uses for which compliance dates have either already passed or are imminent. 3/23/18 media Agricultural Replacement Measures for Emission Reductions Program Guidelines: The duidelines strike direction from two bills, existing statutes, and regulations. The Guidelines strike direction form two bills, existing statutes, and regulation in the reduction for these intractor-Traile GHG regulation in the networks and regulation. The networks, and regulation of these intractor-Traile GHG regulation to harmonize California 'Trateor-Traile GHG guidation with the proposed Phase 2 and rol S2, and the California Phase 2 (SHG standards are needed to earthornae to the Aractor-Traile GHG regulation to barmonize with the federal Phase 2 standards, and rogosed amendments to the Aractor-Traile GHG regulation to the Artor Prate Prate Prate Phase 2 standards, and rogosed mendments to the Aractor-Traile GHG regulation in SC. 2/8/18 guidation reductions, and make other improvements to the Statewide Pratela Equipment Registration rogosed Mether and and the organal mater and othe Statewide Pratela Equipment Registration rogosed mendments to the California's Netal to the roperant by rod 2020, to broaden the ogram through linkage with Ontario	HDVIP and PSIP, establish reporting requirements for the PSIP and smoke tester training requirements, and	5/25/18
mendments to the Consumer Products Regulation and Method 310: The amendments to the consumer oducts regulation established an alternate compliance option for multi-purpose lubricant (MPL) products. 5/25/18 egulation for Prohibitions on Use of Certain Hydrofluorocarbons in Stationary Refrigeration and Foam du-Uses: The regulation provides prohibitions on the use of certain high-global warming potential drofluorocarbons (HPC) in stationary refrigeration and foam end-uses. The objective is to preserve HFC insiston sequeted from the federal Significant New Alternatives Policy (SNAP) Rules for train end-uses for which compliance dates have either already passed or are imminent. 3/23/18 audelines outline the California Air Resources Board's plans for expending these finds in a manner ansistent with the legislative direction from two bills, existing statutes, and regulations. The Guidelines sufficient New Alternatives program implementation details, and regulations. He digited project categories and criteria, program implementation details, and project actagories and criteria, program implementation details, and project actagories and criteria, program implementation details, and passe 2 GHG emission standards are largely harmonize with the federal Phase 2 standards, and colifornia Phase 2 and S 21, and the California Phase 2 CalifG standards are needed to cert the andnets of both AB 32 and of SB 32, and the California Phase 2 CalifG standards are needed to experime memory of SC 0000 Measure For Disele Particulate Matter from Portable regram Regulation: The manements provements to the Program California Phase 2 (SHC standards). The fouries of the weap or provements to the program. 2/8/18 uplation with the proposed targory or provements to the program. 9/28/17 2/8/17 nend	allow 2013 model year and newer engines to report on-board diagnostic data in lieu of performing the annual	
oduets regulation established an alternate compliance option for multi-purpose lubricant (MPL) products. 022/113 option of Prohibitions on Use of Certain Hydrofluorcarbosin is Stationary Refrigeration and Foam and Uses: The regulation provides prohibitions on the use of certain high-global warming potential dydrofluorcarbosis (HPC) in stationary refrigeration and Som end -uses. The objective is to preserve HFC insistons reductions expected from the federal Significant New Alternatives Policy (SNAP) Rules for ratin end-uses for which compliance dates have either already passed or are imminent. 3223/18 mding Agricultural Replacement Measures for Emission Reductions Program Guidelines with the legislative direction from two bills, existing statutes, and regulations. Fig. Biol project categories and criteria, program implementation details, and roposed Amendments to the Trator-Trailer GHG regulation to harmonize California '1 Frator-Trailer GHG guidation with the proposed Phase 2 1 and or S32, and the California Phase 2 1 statadras, and posed amendments to be the Trator-Trailer GHG regulation in the amendments or the Arator-Trailer GHG regulation in the mendments of the Arator-Trailer GHG regulation in the amendments of the analysis and advert and prove after statewide Portable Equipment Registration regulations. The anendments provide more time for cleaner engine replacement while preserving the glines Rated at 50 Horsepower and Graeter – and to the Statewide Portable Equipment Registration or program meduces to the Araborne Toxic Control Measure For Diesel Particulate Matter from Portable guipment reductions, and make other improvements to the Artor-RER will have corresponding mendments to the California's Statadards, to prevent missions standards. 2/28/12 mendments to the California's Evaluation Procedures on the to be most or certai	PSIP smoke test.	
bodies regulation for Prohibitions on Use of Certain Eydroflucor. initial regulate bodies in the second of the secon		5/25/18
ad-Uses: The regulation provides prohibitions on the use of certain high-global warming potential divolluorcarbons (HFC) in stationary refrigeration and foam end-uses. The objective is to preserve HFC missions reductions expected from the federal Significant New Alternatives Policy (SNAP) Rules for ritain end-uses for which compliance dates have either already passed or are imminent. 3/23/18 anding Agricultural Replacement Measures for Emission Reductions Program Guidelines: The udelines outline the California Air Resources Board's plans for expending these funds in a manner missitent with the legislative direction from two bills, existing statutes, and regulations. The Guidelines scribe district funding allocations, eligible project categories and criteria, program implementation details, di the justification for these investments. 3/23/18 alifornia Greenhouse Gas Emissions Standards are largely harmonize with the federal Phase 2 stranders, and posed amendments to the Tractor-Trailer Greenhouse Gas Regulation: The new, more stringent alifornia Phase 2 fundices of both A3 2 and of 58 2, and the California Phase 2 GHG standards are needed to eet the mandates of both A3 2 and of 58 2, and the California Phase. 2/8/18 mendments to the Airborne Toxic Control Measure For Disel Particulate Matter from Portable magines Rated at 50 Horsepwer and Greater – and to the Statevide Portable Caliption at standards. 11/16/17 mendments to California YE valuation Procedures for New Aftermarket Catalytic Converters: Create nendments to the Market-Based Compliance Mechanism Regulation (Cap-and-Trade Regulation). The nendments to the Cap-and-Trade Program cated on approv- gram through linkage with Ontario, Canada, to prevet emission standards. 9/28/17 <	products regulation established an alternate compliance option for multi-purpose lubricant (MPL) products.	<u>J/2J/10</u>
drofuorocarbonis (HFC) in stationary refrigeration and foam end-uses. The objective is to preserve HFC insistons reductions expected from the federal Significant New Alternatives Policy (SNAP) Rules for train end-uses for which compliance dates have either already passed or are imminent. 3/23/18 unding Agricultural Replacement Measures for Emission Reductions Program Guidelines surface train due to the California Y and the egalation from two bills, existing statutes, and regulations. The Guidelines societ district runding allocations, eligible project categories and criteria, program implementation details, and roposed Amendments to the Tractor-Trailer Greenhouse Gas Regulation: The new, more stringent alfornia Oreenhouse Gas Emissions Standards are laregly harmonize with the federal Phase 2 standards, and oposed amendments to the Tractor-Trailer GHG regulation to harmonize California's Tractor-Trailer GHG regulation to harmonize California's Tractor-Trailer GHG regulation to the Arborne Toxic Control Measure For Discel Particulate Matter from Portable guipment Registration from Regulation: The amendments provide more time for cleaner engine replacement while preserving the nerdments to the California's Evaluation Procedures for New Afternarket Catalytic Converters: The mendments to the California's Evaluation Procedures for New Afternarket Catalytic Converters: The mendments to the Regulation for the Mandatory Reporting of Greenhouse Gas Emissions are to ensultion: The amendments, to under the ropa-and Trade Program extend major provisions of the Program Buyond 2020, to broaden the Res ability to runks to allow represent the ropa-and Trade Regulation. The claifornia's need to refere the assest or standards, trainment Program Guidelines: The amendments to the Regulation for the Mandatory Reporting of Greenhouse Gas Emissions are to ensure the ported GHG data are accurate and fully support the California's need to transition to the r		
nissions reductions expected from the federal Significant New Alternatives Policy (SNAP) Rules for rtain end-uses for which compliance dates have either already passed or are imminent. mding Agricultural Replacement Measures for Emission Reductions Program Guidelines: The uddines outline the California Air Resources Board's plans for expending these funds in a manner missient with the legislative direction from two bills, existing statutes, and regulations. The Guidelines scribe district funding allocations, eligible project categories and criteria, program implementation details, dif use instification for these investments. alifornia Greenhouse Gas Emissions Standards are largely harmonize with the federal Phase 2 standards, and goosed amendments to the Tractor-Trailer GHC epulation to harmonize California 15 'Tactor-Traile GHG gulation with the proposed Phase 2 trailer standards. The California Phase 2 GHG standards are needed to eet the mandates of both A3 2 and of SB 2, and the California 18C. mendments to the Airborne Toxic Control Measure For Discel Particulate Matter from Portable mgines Rated at 50 Horspower and Greater – and to the Statevide Dortable Equipment Registration rogram Regulation: The amendments provide more time for cleaner engine replacement while preserving the pacted emission reductions, and make other improvements to the Astrowide Dortable Equipment Registration regram through linkage with Ontario, Canada, to prevet merissions leakage in the most cost-effective manner rough appropriate allocation to entities, to clarify compliance obligations for certain sectors, and to enhance RB shilty to the Regulation for the Mandatory Reporting of Greenhouse Gas Emission standards, mendments to the Regulation for the Mandatory Reporting of Greenhouse Gas Emissions standards, RB shilty to upment and and versee the California A trainment Program 2017 Guidelines: The dated Carl Moyer Memorial Air Quality Standards Attainment Program 2017 Guidelines inplement anges directed by Senal		
rtain end-uses for which compliance dates have either already passed or are imminent.		3/23/18
unding Agricultural Replacement Measures for Emission Reductions Program Guidelines: The uidelines outline the California Air Resources Board's plans for expending these finds in a manner maistent with the legislative direction from two bills, existing statutes, and regulations. The Guidelines sceribe district funding allocations, eligible project categories and criteria, program implementation details, all the justification for these investments. 3/23/18 alifornia Greenhouse Gas Emissions Standards or Medium- and Heavy-Duty Engines and Vehicles, and posed amendments to the Tractor-Trailer GHerenhouse Gas Regulation: The new, more stringent alifornia Phase 2 GHG emission standards are largely harmonize California's Tractor-Trailer GHG guidation to harmonize California's Tractor-Trailer GHG results of the California Phase 2 GHG standards are needed to easter to California's Evaluation Procedures for New Altermarket Catalytic Converters: The nendments to the Airborne Toxic Control Measure For New Altermarket Catalytic Converters: The nendments for the Cap-and-Trade Program Guidelines: The date of prove alternarket catalytic converters: the particulate Mather Program Guidelines: The dated Carl Moyer Memorial Air Quality Stand		
uidelines outline the California Air Resources Board's plans for expending these funds in a manner maistent with the legitalive direction from two bills, existing statutes, and regulations. The Guidelines scribe district funding allocations, eligible project categories and criteria, program implementation details, ald the justification for these investments. 323/18 alifornia Arrenhouse Gas Emissions Standards for Medium- and Heavy-Duty Engines and Vehicles, and roposed Amendments to the Tractor-Trailer Greenhouse Gas Regulation: The new, more stringent alifornia Phase 2 CHG standards, and roposed amendments to the Tractor-Trailer GHG regulation to harmonize california's Tractor-Trailer GHG regulation in Phase 2 CHG standards are needed to exit the madates of both AB 32 and of SB 32, and the California Phase 2 GHG standards are needed to exit the madates of both AB 32 and of SB 32, and the California Phase 2 GHG standards are needed to regines Rated at 50 Horspower and Greater - and to the Statewide Portable Equipment Registration frogram Regulation: The amendments provide more time for cleaner engine replacement while preserving the neudments are for procedures used to evaluate and approve aftermarket catalytic converters responding mendments to the Artick-Based Compliance Mechanism Regulation (Cap-and-Trade Program extend major provisions of the Program beyond 200, to broaden the orgarm torugh appropriate allocation to entities, to clarify compliance Mechanism Regulation (Cap-and-Trade Program Cloregan mechanism to the Regulation): The mendments to the Rapador Reporting of Greenhouse Gas Emissions and ander Madatory Reporting of Greenhouse Gas Emissions and ards, we want and overse the Cap-and-Trade Program 2017 Guidelines: The diated car an Norer Memorial Air Quality Standards Attainment Program Cloredietines: The diated are accurate and fully support the California's need to transition to the try low and zero-emision tealmatery f		
maintent with the legislative direction from two bills, existing statules, and regulations. The Guidelines scribe district funding allocations, eligible project categories and criteria, program implementation details, and the justification for these investments. 3/23/18 alifornia Greenhouse Gas Emissions Standards for Medium- and Heavy-Duty Engines and Vehicles, and posed amendments to the Tractor-Trailer GHG regulation to harmonize California's Tractor-Trailer GHG regulation to harmonize California's Tractor-Trailer GHG guilation to the Tractor-Trailer GHG regulation to harmonize California's Tractor-Trailer GHG guilation with the proposed Phase 2 railer standards. The California Phase 2 GHG standards are needed to ect the mandtates of both AB 32 and of SB 32, and the California HSC. 2/8/18 mendments to the Airborne Toxic Control Measure For Diesel Particulate Matter from Portable fugines Rated at 50 Horsepower and Greater – and to the Statewide Portable Equipment Registration forgram Regulation: The amendments provide more time for cleaner engine replacement while preserving the protected emission reductions, and make other improvements to the ATCM. PERP will have corresponding nendments to the Market-Based Compliance Mechanism Regulation (Cap-and-Trade Regulation): The nendments to the Cap-and-Trade Program extend major provisions of the Program beyond 2020, to broaden the organ through linkage with Ontario, Canada, to prevent emissions leakage in the most cost-effective manner rough hipKage with Ontario, Canada, to prevent emissions for ecritian sectors, and to ensure the ported GHG design the Program Lender California area on the sectors. The fordation for the Mandatory Reporting of Greenhouse Gas Emissions: The fordation and oversee the Cap-and-Trade Program Guidelines: The addition to the Mandatory Reporting of Greenhouse Gas Emissions: The fordation the ported GHG design the P		
scribe district funding allocations, eligible project categories and criteria, program implementation details, alifornia Greenhouse Gas Emissions Standards for Medium- and Heavy-Duty Engines and Vehicles, and oposed Amendments to the Tractor-Trailer Greenhouse Gas Regulation: The new, more stringent alifornia Pase 2 GHG emission standards are largely harmonize with the federal Phase 2 standards, and oposed amendments to the Tractor-Trailer GHG regulation to harmonize California's Tractor-Trailer GHG gulation with the proposed Phase 2 trainadards, and oposed Amendments to the Ariborne Toxic Control Measure For Diesel Particulate Matter from Portable negines Rated at 50 Horsepower and Greater – and to the Statewide Portable Equipment Registration rogram Regulation: The amendments provide more time for cleaner engine replacement while preserving the prected emission reductions, and make other improvements to the ATCM. PEEP will have corresponding mendments to California's Evaluation Procedures for New Aftermarket Catalytic Converters: The mendments are for procedures used to evaluate and approve aftermarket catalytic converters designed for use on alifornia passenger cars and trucks to allow them to be used for Low Emission Vehicle III emission standards. mendments to the Market-Based Compliance Mechanism Regulation (Cap-and-Trade Regulation): The nendments to the Regulation for the Mandatory Reporting of Greenhouse Gas Emissions: The mendments to the Regulation for the Mandatory Reporting of Greenhouse Gas Emissions: The mendments to the Regulation for the Mandatory Reporting of Greenhouse Gas Emissions standards, weil as amendments to stree Rail of the Mandatory Reporting of Greenhouse Gas Emissions are to ensure the ported GHG data are accurate and fully standards Attainment Program Guidelines: The addet Carl Moyer Memorial Air Quality Standards Attainment Program Guidelines inplement anges directed by Senate Bill 513 and redesign the Program to meet California's need to transition to the ry low and zero-emissi		
add to its differing for these investments. 2/8/12 alifornia Greenhouse Gas Emissions Standards for Medium- and Heavy-Duty Engines and Vehicles, and roposed Amendments to the Tractor-Trailer GHG regulation to Immonize California's Tractor-Trailer GHG regrest engines and the California HSC. mendments to the Airborne Toxic Control Measure For Diesel Particulate Matter from Portable guiptions and make other improvements to the AICM. PERP will have corresponding nendments and make other improvements to the AICM. PERP will have corresponding mediments are for procedures used to evaluate and approve aftermarket catalytic Converters: The endments to the California's Evaluation Procedures for New Aftermarket Catalytic Converters: The mendments to the Cap-and-Trade Program Megulation (Cap-and-Trade Regulation): The nendments to the Cap-and-Trade Program meyond 2020, to broaden the organ through linkage with Ontario, Canada, to prevent emissions leakage in the most cost-effective manner trughs a bill y to implement and oversee the Cap-and-Trade Program Guidelines: The endments to the Regulation for the Mandatory Reporting of Greenhouse Gas Emissions are to ensure the forzer-mession fact and ango the forgram 2017 Guidelines implement anges directed by Senate Bill S13 and redesign the Program to med California's need to transition to the ray-out technologies of the future. mendments to the Revaporative Emission Requirements for Small Off-		3/23/18
alifornia Greenhouse Gas Emissions Standards for Medium- and Heavy-Duty Engines and Vehicles, and 2/8/18 alifornia Phase 2 GHG emission standards are largely harmonize with the federal Phase 2 standards, and 2/8/18 oposed Amendments to the Tractor-Trailer GHG regulation: The new, more stringent 2/8/18 gulation with the proposed Phase 2 trailer standards. The California Phase 2 GHG standards are needed to 2 eet the mandates of both AB 32 and of SB 32, and the California Phase 2 GHG standards are needed to 11/16/17 regulation with the proposed Amendments for Oricel Particulate Matter from Portable 11/16/17 nendments to the Airborne Toxic Control Measure For Diseel Particulate Matter from Portable 11/16/17 nendments to the Airborne Toxic Control Measure For Diseel Particulate Matter from Portable 11/16/17 nendments to the Airborne Toxic Control Measure For Diseel Particulate Matter from Portable 11/16/17 nendments to the Market-Based Compliance Mechanism Regulation (Cap-and-Trade Regulation): The 9/28/17 nendments to the Regulation for the Mandatory Reporting of Greenhouse Gas Emissions: The 9/28/17 nortid Bis ability to implement and oversee the Cap-and-Trade Program. 6/29/17 mendments to the Regulation for the Mandatory Reporting of Greenhouse Gas Emissions: The 6/29/17 rotted HS ability to image the Mandatory Reporting of Greenhouse Gas Emissions standards	describe district funding allocations, eligible project categories and criteria, program implementation details,	
roposed Amendments to the Tractor-Trailer Greenhouse Gas Regulation: The new, more stringent alifornia Phase 2 GHG emission standards are largely harmonize with the federal Phase 2 standards, and popsed amendments to the Tractor-Trailer GHG regulation to harmonize California's Tractor-Trailer GHG gulation with the proposed Phase 2 trailer standards. The California HSC. 2/8/18 wendments to the Airborne Toxic Control Measure For Diesel Particulate Matter from Portable negines Rated at 50 Horsepower and Greater - and to the Statewide Portable Equipment Registration forgram Regulation: The amendments provide more time for cleaner engine replacement while preserving the prected emission reductions, and make other improvements to the ATCM. PERP will have corresponding nendments and make other valuate and approve aftermarket catalytic converters: The nendments to the Capand-Trade Program. 11/16/17 mendments to the Carama Charde Program extend major provisions of the Program beyond 2020, to broaden the organ through linkage with Ontario, Canada, to prevent emissions leakage in the most cost-effective manneer rough appropriate allocation for the Mandatory Reporting of Greenhouse Gas Emissions: The nendments to the Regulation for the Mandatory Reporting of Greenhouse Gas Emissions: The ported GHG data are accurate and fully support the California Cap-and-Trade Regulation. 6/29/17 well as amendments to streamline the crification procession standards, bust heavy-duty engines obselling of the frond engines (SORE) with existing evaporative emission standards, bust heavy-duty engines meeting California's optional low oxides of nitrogen emission standards, bust heavy-duty hybrid engines; and high-efficiency heavy-duty engines. mendments to the California's optional low oxides of nitrogen emission standards, bust heavy-duty engines meeting California's	and the justification for these investments.	
alifornia Phase 2 GHG emission standards are largely harmonize with the federal Phase 2 standards, and 2.8/18 oposed amendments to the Tractor-Trailer GHG regulation to harmonize California's Tractor-Trailer GHG 2.8/18 oposed amendments to the Airborne Toxic Control Measure For Diesel Particulate Matter from Portable 11/16/17 mendments to the Airborne Toxic Control Measure For Diesel Particulate Matter from Portable 11/16/17 regulation with the proposed Phase 2 trailer standards. The California Phase 2 GHG standards are needed to eter the mandates of both AB 32 and of SB 32, and the California HSC. 11/16/17 mendments to the Airborne Toxic Control Measure For Diesel Particulate Matter from Portable measures for the california's Staltation Procedures for New Aftermarket Catalytic Converters: The nendments to California's Evaluation Procedures for New Aftermarket Catalytic Converters: The nendments to the Market-Based Compliance Mechanism Regulation, Cruberamission standards. 9/28/17 mendments to the Carket-Based Compliance Mechanism Regulation (Cruberamissions and to enhance Regulation for the Mandatory Reporting of Greenhouse Gas Emissions: The nendments to the Regulation for the Mandatory Reporting of Greenhouse Gas Emissions are to ensure the ported GHG data are accurate and fully support the California Cap-and-Trade Regulation. 6/29/17 versions to the Carl Moyer Memorial Air Quality Standards Attainment Program 2017 Guidelines: The dated Carl Moyer Memorial Air Quality Standards Attainment Program 2017 Guidelines implement anges directed by Senate Bill 513 and redesign the Program to meet California's need to transition to the ry low and zero	California Greenhouse Gas Emissions Standards for Medium- and Heavy-Duty Engines and Vehicles, and	
oposed amendments to the Tractor-Trailer GHG regulation to harmonize California's Tractor-Trailer GHG 22010 gulation with the proposed Phase 2 railer standards. The California Hase 2 GHG standards are needed to cet the mandates of both AB 32 and of SB 32, and the California HSC. 11/16/17 mendments to the Airborne Toxic Control Measure For Diesel Particulate Matter from Portable guipment Registration rogram Regulation: The amendments provide more time for cleaner engine replacement while preserving the procedures to the program. 11/16/17 mendments and make other improvements to the ATCM. PERP will have corresponding nendments to California's Evaluation Procedures for New Aftermarket Catalytic Converters: The nendments to the Market-Based Compliance Mechanism Regulation (Cap-and-Trade Regulation): The nendments to the Cap-and-Trade Program extend major provisions of the Program beyond 2020, to broaden the orgram through linkage with Ontario, Canada, to prevent emissions lakage in the most cost-effective manner rough appropriate allocation to entitics, to clarify compliance obligations for certain sectors, and to enhance RB's ability to implement and oversee the Cap-and-Trade Program. 9/28/17 mendments to the Regulation for the Mandatory Reporting of Greenhouse Gas Emissions: The nendments to the Carl Moyer Memorial Air Quality Standards Attainment Program Guidelines: The dated Carl Moyer Memorial Air Quality Standards Attainment Program Guidelines: The dated Carl Moyer Memorial Air Quality Standards Attainment Program Capinet: The amendments to streamline the certification process by harmonizing where feasible with federal quirements. 9/22/11 weil as amendments to streamline the certification process by harmonizing where feasible with federal	Proposed Amendments to the Tractor-Trailer Greenhouse Gas Regulation: The new, more stringent	
Opbode all relations to the Trailer Stratuber Prailer Stratuber Prailer Stratuber Prailer Stratuber Processes 2 GHG standards are needed to eet the mandates of both AB 32 and of SB 32, and the California HSC. mendments to the Airborne Toxic Control Measure For Disesel Particulate Matter from Portable ngines Rated at 50 Horsepower and Greater – and to the Statewide Portable Equipment Registration rogram Regulation: The amendments provide more time for cleaner engine replacement while preserving the procedures used to the program. 11/16/17 mendments to California's Evaluation Procedures for New Aftermarket Catalytic Converters: The nendments are for procedures used to evaluate and approve aftermarket catalytic converters designed for use on alifornia passenger cars and trucks to allow them to be used for Low Emission Vehicle III emission standards. 9/28/17 mendments to the Market-Based Compliance Mechanism Regulation (Cap-and-Trade Regulation): The nendments to the Carl Moyer Memorial Air Quality Standards Attainment Program Doyond 2020, to broaden the orgram through linkage with Ontario, Canada, to prevent emissions leakage in the most cost-effective manner protegiate allocation to entities, to clarify compliance obligations for certain sectors, and to enhance RB's ability to implement and oversee the Cap-and-Trade Program. 7/27/17 RD addition for the Mandatory Reporting of Greenhouse Gas Emissions: The nendments to the Regulation for the Mandatory Reporting of Greenhouse Gas Emission standards, well as amendments to streamline the certification process by harmonizing where feasible with federal quirements. 4/27/17 mendments to the Carl Moyer Memorial Air Quality Standards Attainment Program Calidelines: The dated Carl Moyer Memorial Air Quality		2/8/18
Cet the mandates of both AB 32 and of SB 32, and the California HSC. IIIII California TSC. mendments to the Airborne Toxic Control Measure For Diesel Particulate Matter from Portable gaipment Registration rogram Regulation: The amendments provide more time for cleaner engine replacement while preserving the pected emission reductions, and make other improvements to the ATCM. PERP will have corresponding nendments and make other improvements to the program. 11/16/17 mendments to California's Evaluation Procedures for New Aftermarket Catalytic Converters: The nendments are for procedures used to evaluate and approve aftermarket catalytic converters designed for use on alifornia passenger cars and trucks to allow them to be used for Low Emission Vehicle III emission standards. 9/28/17 mendments to the Cap-and-Trade Program extend major provisions of the Program beyond 2020, to broaden the orgram through linkage with Ontario, Canada, to prevent emissions leakage in the most cost-effective manner rough appropriate allocation to entities, to clarify compliance obligations for certain sectors, and to enhance RB's ability to implement and oversee the Cap-and-Trade Program. 7/27/17 mendments to the Regulation for the Mandatory Reporting of Greenhouse Gas Emissions: The nendments to the Regulatity Standards Attainment Program 2017 Guidelines: The dotted Cal Moyer Memorial Air Quality Standards Attainment Program Guidelines: The dotted Cal Moyer Memorial Air Quality Standards Attainment Program Guidelines: The dotted cal molecular stand neglines: Sore Medium and Heavy-Duty Vehicle Hybrid Conversion systems: This regulation 's certification flexibility for Innovative Heavy-Duty Engine and California (2)/20/16 11/17/16 type and creater a	proposed amendments to the Tractor-Trailer GHG regulation to harmonize California's Tractor-Trailer GHG	2/0/10
mendments to the Airborne Toxic Control Measure For Diesel Particulate Matter from Portable 11/16/17 ngines Rated at 50 Horsepower and Greater – and to the Statewide Portable Equipment Registration 11/16/17 nogram Regulation: The amendments provide more time for cleaner engine replacement while preserving the 11/16/17 pendments at on make other improvements to the ATCM. PERP will have corresponding 11/16/17 mendments to California's Evaluation Procedures for New Aftermarket Catalytic Converters: The 9/28/17 alifornia passenger cars and trucks to allow them to be used for Low Emission Vehicle III emission standards. 9/28/17 mendments to the Cap-and-Trade Program extend major provisions of the Program beyond 2020, to broaden the 7/27/17 orgam through linkage with Ontario, Canada, to prevent emissions leakage in the most cost-effective manner 7/27/17 mendments to the Regulation for the Mandatory Reporting of Greenhouse Gas Emissions: The 6/29/17 ported GHG data are accurate and fully support the California Cap-and-Trade Regulation. 6/29/17 velsions to the Carl Moyer Memorial Air Quality Standards Attainment Program Guidelines: The 6/29/17 role data core omission technologies of the future. 4/27/17 mendments to the Regulation for the Mandatory Reporting of Greenhouse Gas Emissions standards, support and capsing the Program to meet California's need to transition to the 6/29/17		
ngines Rated at 50 Horsepower and Greater – and to the Statewide Portable Equipment Registration rogram Regulation: The amendments provide more time for cleaner engine replacement while preserving the prected emission reductions, and make other improvements to the ATCM. PERP will have corresponding mendments and make other improvements to the program. 11/16/17 mendments are for procedures used to evaluate and approve aftermarket catalytic Converters: The nendments to the Cap-and-Trade Program extend major provisions of the Program beyond 2020, to broaden the orgam through linkage with Ontario, Canada, to prevent emissions leakage in the most cost-effective manner rough appropriate allocation to entities, to clarify compliance obligations for certain sectors, and to enhance RB's ability to implement and oversee the Cap-and-Trade Program. 2/28/17 mendments to the Regulation for the Mandatory Reporting of Greenhouse Gas Emissions: The nendments to the Regulation for the Mandatory Reporting of Greenhouse Gas Emissions are to ensure the ported GHG data are accurate and fully support the California Cap-and-Trade Regulation. 6/29/17 vibated Carl Moyer Memorial Air Quality Standards Attainment Program 2017 Guidelines: The dated Carl Moyer Memorial Air Quality Standards Attainment Program 2017 Guidelines: The adated Carl Moyer Memorial Air Quality Standards Attainment Program and California's need to transition to the ry low and zero-emission technologies of the future. 11/17/16 mendments to the Evaporative Emission Requirements for Small Off-Road Engines: The amendments, well as amendments to streamline the certification process by harmonizing where feasible with federal quirements. 11/17/16 guitements. 10/20/16 10/20/	meet the mandates of both AB 32 and of SB 32, and the California HSC.	
rögram Regulation: The ämendments provide more time for cleaner engine replacement while preserving the prected emission reductions, and make other improvements to the ATCM. PERP will have corresponding nendments and make other improvements to the program. 11/16/17 mendments and make other improvements to the program. 9/28/17 mendments are for procedures used to evaluate and approve aftermarket Catalytic Converters: The nendments to the Market-Based Compliance Mechanism Regulation (Cap-and-Trade Regulation): The nendments to the Cap-and-Trade Program extend major provisions of the Program beyond 2020, to broaden the rogram through linkage with Ontario, Canada, to prevent emissions leakage in the most cost-effective manner rough appropriate allocation to entities, to clarify compliance obligations for certain sectors, and to enhance 9/28/17 RB's ability to implement and oversee the Cap-and-Trade Program. 7/27/17 mendments to the Regulation for the Mandatory Reporting of Greenhouse Gas Emissions: The nendments to the Carl Moyer Memorial Air Quality Standards Attainment Program Guidelines: The dated Carl Moyer Memorial Air Quality Standards Attainment Program Guidelines: The amendments to the Evaporative Emission Requirements for Small Off-Road Engines: The amendments well as amendments to the Evaporative Emission Requirements for Small Off-Road Engines: The amendments would extend major provisions of the Regulation bey head and, be efficiency heavy-Duty Vehicle Hybrid Conversion retification Flexibility for Innovative Heavy-Duty Vehicle Hybrid Conversion retification flexibility is tailored to encourage development and market launch heavy-duty hybrid engines, and high-efficiency heavy-duty engines. 11/17/16 11/17/16 10/20/16<		
spected emission reductions, and make other improvements to the ATCM. PERP will have corresponding 9/28/17 nendments and make other improvements to the program. 9/28/17 mendments to California's Evaluation Procedures for New Aftermarket Catalytic Converters: The nendments to the larget Compliance Mechanism Regulation (Cap-and-Trade Regulation): The the market-Based Compliance Mechanism Regulation (Cap-and-Trade Regulation): The the mendments to the Cap-and-Trade Program extend major provisions of the Program beyond 2020, to broaden the corgan through linkage with Ontario, Canada, to prevent emissions leakage in the most cost-effective manner rough appropriate allocation to entities, to clarify compliance obligations for certain sectors, and to enhance RB's ability to implement and oversee the Cap-and-Trade Program. 9/28/17 mendments to the Regulation for the Mandatory Reporting of Greenhouse Gas Emissions: The nendments to the Regulation for the Mandatory Reporting of Greenhouse Gas Emissions are to ensure the ported GHG data are accurate and fully support the California Cap-and-Trade Regulation. 6/29/17 evisions to the Carl Moyer Memorial Air Quality Standards Attainment Program Guidelines: The amendments to streamline the certification process by harmonizing where feasible with federal quirements. 4/27/17 well as amendments to the Carlifornia Cap on Greenhouse Gas Emission standards, well as amendments to the Capifornia 's for Medium and Heavy-Duty Vehicle Hybrid Conversion retification flexibility for Innovative Heavy-Duty Engine and California approvements for Medium and Heavy-Duty Vehicle Hybrid Conversion retements: This regulations's certification flexibility for Innovative Heavy-Duty Vehicle Hybrid Conversion retemanismes: This regu		
mendments and make other improvements to the program. 9/28/17 mendments to California's Evaluation Procedures for New Aftermarket Catalytic Converters: The nendments are for procedures used to evaluate and approve aftermarket catalytic converters designed for use on alifornia passenger cars and trucks to allow them to be used for Low Emission Vehicle III emission standards. 9/28/17 mendments to the Market-Based Compliance Mechanism Regulation (Cap-and-Trade Regulation): The nendments to the Cap-and-Trade Program extend major provisions of the Program beyond 2020, to broaden the ogram through linkage with Ontario, Canada, to prevent emissions leakage in the most cost-effective manner rough appropriate allocation to entities, to clarify compliance obligations for certain sectors, and to enhance RB's ability to implement and oversee the Cap-and-Trade Program. 7/27/17 mendments to the Regulation for the Mandatory Reporting of Greenhouse Gas Emissions: The nendments to the Carl Moyer Memorial Air Quality Standards Attainment Program Guidelines: The ddated Carl Moyer Memorial Air Quality Standards Attainment Program 2017 Guidelines implement anges directed by Senate Bill 513 and redesign the Program to meet California's need to transition to the try low and zero-emission technologies of the future. 4/27/17 mendments to the Evaporative Emission Requirements for Small Off-Road Engines: The amendments, during amendments to streamline the certification process by harmonizing where feasible with federal quirements. 1/1/17/16 geulation to Provide Certification Flexibility for Innovative Heavy-Duty Engine and California are scurate and high-efficiency heavy-duty engines. 1//20/16 heavy-duty hybrid engines		<u>11/16/17</u>
mendments to California's Evaluation Procedures for New Aftermarket Catalytic Converters: The 9/28/17 alifornia passenger cars and trucks to allow them to be used for Low Emission Vehicle III emission standards. 9/28/17 mendments to the Market-Based Compliance Mechanism Regulation (Cap-and-Trade Regulation): The 9/28/17 nendments to the Cap-and-Trade Program extend major provisions of the Program beyond 2020, to broaden the 7/27/17 rough appropriate allocation to entities, to clarify compliance obligations for certain sectors, and to enhance 7/27/17 mendments to the Regulation for the Mandatory Reporting of Greenhouse Gas Emissions: The 6/29/17 ported GHG data are accurate and fully support the California Cap-and-Trade Regulation. 6/29/17 watade Carl Moyer Memorial Air Quality Standards Attainment Program Guidelines: The 6/29/17 watade Carl Moyer Memorial Air Quality Standards Attainment Program Guidelines: The 4/27/17 watade carl Moyer Memorial Air Quality Standards Attainment Program Guidelines: The 4/27/17 watade carl Moyer Memorial Air Quality Standards Attainment Program and Cuidelines: The 4/27/17 watages directed by Senate Bill 513 and redesign the Program to meet California's need to transition to the 4/27/17 were meandments to the Evaporative Emission Requirements for Small Off-Road Engines: The amendments 11/17/16 quirements. ecuif		
nendments are for procedures used to evaluate and approve aftermarket catalytic converters designed for use on laifornia passenger cars and trucks to allow them to be used for Low Emission Vehicle III emission standards. 9/28/17 mendments to the Market-Based Compliance Mechanism Regulation (Cap-and-Trade Regulation): The nendments to the Cap-and-Trade Program extend major provisions of the Program beyond 2020, to broaden the orgam through linkage with Ontario, Canada, to prevent emissions leakage in the most cost-effective manner rough appropriate allocation to entities, to clarify compliance obligations for certain sectors, and to enhance RB's ability to implement and oversee the Cap-and-Trade Program. 7/27/17 mendments to the Regulation for the Mandatory Reporting of Greenhouse Gas Emissions are to ensure the ported GHG data are accurate and fully support the California Cap-and-Trade Regulation. 6/29/17 weisions to the Carl Moyer Memorial Air Quality Standards Attainment Program 2017 Guidelines: The dated Carl Moyer Memorial Air Quality Standards Attainment Program 2017 Guidelines implement anges directed by Senate Bill 513 and redesign the Program to meet California's need to transition to the ry low and zero-emission technologies of the future. 4/27/17 mendments to the Evaporative Emission Requirements for Small Off-Road Engines: The amendments, well as amendments to streamline the certification process by harmonizing where feasible with federal quirements. 11/17/16 egulation to Provide Certification Flexibility for Innovative Heavy-Duty Engine and California so the charge of an ingenerification provisions of the Regulation beyond 2020; he the Regulation with Ontario, Canada; continue cost-effective prevention of emission leakage throug		
alifornia passenger cars and trucks to allow them to be used for Low Emission Vehicle III emission standards. mendments to the Market-Based Compliance Mechanism Regulation (Cap-and-Trade Regulation): The nendments to the Cap-and-Trade Program extend major provisions of the Program beyond 2020, to broaden the 'orgram through linkage with Ontario, Canada, to prevent emissions leakage in the most cost-effective manner rough appropriate allocation to entities, to clarify compliance obligations for certain sectors, and to enhance RB's ability to implement and oversee the Cap-and-Trade Program. 7/27/17 mendments to the Regulation for the Mandatory Reporting of Greenhouse Gas Emissions are to ensure the ported GHG data are accurate and fully support the California Cap-and-Trade Regulation. 6/29/17 evisions to the Carl Moyer Memorial Air Quality Standards Attainment Program Guidelines: The odated Carl Moyer Memorial Air Quality Standards Attainment Program 2017 Guidelines implement anges directed by Senate Bill 513 and redesign the Program to meet California's need to transition to the rry low and zero-emission technologies of the future. 4/27/17 mendments to the Caruboyer Memorial Air Quality Standards Attainment Program 2017 Guidelines implement anges directed by Senate Bill 513 and redesign the Program to meet California's need to transition to the rry low and zero-emission technologies of the future. 4/27/17 guitements. 11/17/16 11/17/16 egulation to Provide Certification Flexibility for Innovative Heavy-Duty Engine and California retification flexibility is tailored to encourage development and market launch heavy-duty engines. 10/20/16 heavy-duty		0.00.45
mendments to the Market-Based Compliance Mechanism Regulation (Cap-and-Trade Regulation): The nendments to the Cap-and-Trade Program extend major provisions of the Program beyond 2020, to broaden the ogram through linkage with Ontario, Canada, to prevent emissions leakage in the most cost-effective manner rough appropriate allocation to entities, to clarify compliance obligations for certain sectors, and to enhance RB's ability to implement and oversee the Cap-and-Trade Program. 7/27/17 mendments to the Regulation for the Mandatory Reporting of Greenhouse Gas Emissions are to ensure the ported GHG data are accurate and fully support the California Cap-and-Trade Regulation. 6/29/17 evisions to the Carl Moyer Memorial Air Quality Standards Attainment Program 2017 Guidelines implement anages directed by Senate Bill 51 and redesign the Program to meet California's need to transition to the rry low and zero-emission technologies of the future. 4/27/17 mendments to the Evaporative Emission Requirements for Small Off-Road Engines: The amendments dress to non-compliance of small off-road engines (SORE) with existing evaporative emission standards, well as amendments to streamline the certification process by harmonizing where feasible with federal quirements. 11/17/16 egulation to Provide Certification Flexibility for Innovative Heavy-Duty Engine and California ertification and Installation Procedures for Medium and Heavy-Duty Vehicle Hybrid Conversion stems: This regulations: The amendments would extend major provisions of the Regulation beyond 2020; k the Regulation with Ontario, Canada; continue cost-effective prevention of emission leakage through lowance allocations to entities; and enhance Program implementation and oversight. 9/22/16 9/22/16		9/28/17
nendments to the Cap-and-Trade Program extend major provisions of the Program beyond 2020, to broaden the orgram through linkage with Ontario, Canada, to prevent emissions leakage in the most cost-effective manner rough appropriate allocation to entities, to clarify compliance obligations for certain sectors, and to enhance RB's ability to implement and oversee the Cap-and-Trade Program. 7/27/17 mendments to the Regulation for the Mandatory Reporting of Greenhouse Gas Emissions: The mendments to the Regulation for the Mandatory Reporting of Greenhouse Gas Emissions are to ensure the ported GHG data are accurate and fully support the California Cap-and-Trade Regulation. 6/29/17 evisions to the Carl Moyer Memorial Air Quality Standards Attainment Program Guidelines: The dated Carl Moyer Memorial Air Quality Standards Attainment Program Guidelines implement anges directed by Senate Bill 513 and redesign the Program to meet California's need to transition to the ray low and zero-emission technologies of the future. 4/27/17 mendments to the Evaporative Emission Requirements for Small Off-Road Engines: The amendments dures to streamline the certification process by harmonizing where feasible with federal quirements. 1/1/17/16 egulation to Provide Certification Flexibility for Innovative Heavy-Duty Vehicle Hybrid Conversion retification and Installation Procedures for Medium and Heavy-Duty Vehicle Hybrid Conversion standards, bust heavy-duty hybrid engines, and high-efficiency heavy-duty engines. 1//20/16 heavy-duty hybrid engines. The amendments would extend major provisions of the Regulation beyond 2020; k the Regulation with Ontario, Canada; continue cost-effective prevention of emission leakage through low ance allocations to entities; and enh		
ogram through linkage with Ontario, Canada, to prevent emissions leakage in the most cost-effective manner rough appropriate allocation to entities, to clarify compliance obligations for certain sectors, and to enhance 7/27/17 RB's ability to implement and oversee the Cap-and-Trade Program. 6/29/17 mendments to the Regulation for the Mandatory Reporting of Greenhouse Gas Emissions: The ported GHG data are accurate and fully support the California Cap-and-Trade Regulation. 6/29/17 evisions to the Carl Moyer Memorial Air Quality Standards Attainment Program Guidelines: The dated Carl Moyer Memorial Air Quality Standards Attainment Program 2017 Guidelines implement anges directed by Senate Bill 513 and redesign the Program to meet California's need to transition to the ray low and zero-emission technologies of the future. 4/27/17 mendments to the Evaporative Emission Requirements for Small Off-Road Engines: The amendments diress to non-compliance of small off-road engines (SORE) with existing evaporative emission standards, well as amendments to streamline the certification process by harmonizing where feasible with federal quirements. 11/17/16 egulation to Provide Certification Flexibility for Innovative Heavy-Duty Vehicle Hybrid Conversion restems: This regulation's certification flexibility is tailored to encourage development and market launch heavy-duty hybrid engines, and high-efficiency heavy-duty engines. 10/20/16 mendments to the California Cap on Greenhouse Gas Emissions and Market-Based Compliance heavel and high-efficiency heavy-duty engines. 9/22/16 10/20/16 9/22/16 <td></td> <td></td>		
rough appropriate allocation to entities, to clarify compliance obligations for certain sectors, and to enhance 88's ability to implement and oversee the Cap-and-Trade Program. mendments to the Regulation for the Mandatory Reporting of Greenhouse Gas Emissions are to ensure the ported GHG data are accurate and fully support the California Cap-and-Trade Regulation. 6/29/17 evisions to the Carl Moyer Memorial Air Quality Standards Attainment Program Guidelines: The dated Carl Moyer Memorial Air Quality Standards Attainment Program Guidelines implement anges directed by Senate Bill 513 and redesign the Program to meet California's need to transition to the mendments to the Evaporative Emission Requirements for Small Off-Road Engines: The amendments to the Evaporative Emission Requirements for Small Off-Road Engines: The amendments dures to the Carlifornia's optional low oxides of nitrogen emission standards, bust heavy-duty engines, and high-efficiency heavy-duty engines. 11/17/16 mendments to the California Cap on Greenhouse Gas Emissions and Market-Based Compliance (echanisms Regulations: The amendments would extend major provisions of the Regulation beyond 2020; k the Regulation with Ontario, Canada; continue cost-effective prevention of emission leakage through lowance allocations to entities; and enhance Program implementation and oversight. 9/22/16	amendments to the Cap-and-Trade Program extend major provisions of the Program beyond 2020, to broaden the	
RB's ability to implement and oversee the Cap-and-Trade Program. immedments to the Regulation for the Mandatory Reporting of Greenhouse Gas Emissions: The nendments to the Regulation for the Mandatory Reporting of Greenhouse Gas Emissions: The ported GHG data are accurate and fully support the California Cap-and-Trade Regulation. 6/29/17 evisions to the Carl Moyer Memorial Air Quality Standards Attainment Program Guidelines: The dated Carl Moyer Memorial Air Quality Standards Attainment Program Guidelines: The dated Carl Moyer Memorial Air Quality Standards Attainment Program Guidelines: The dated Carl Moyer Memorial Air Quality Standards Attainment Program Guidelines: The dated Carl Moyer Memorial Air Quality Standards Mutainment Program Guidelines: The dated Carl Moyer Memorial Air Quality Standards Attainment Program Guidelines: The dated Carl Moyer Memorial Air Quality Standards Attainment Program California's need to transition to the ry low and zero-emission technologies of the future. 4/27/17 mendments to the Evaporative Emission Requirements for Small Off-Road Engines: The amendments dates to non-compliance of small off-road engines (SORE) with existing evaporative emission standards, well as amendments to streamline the certification process by harmonizing where feasible with federal quirements. 11/17/16 eruffication and Installation Procedures for Medium and Heavy-Duty Vehicle Hybrid Conversion resting california's optional low oxides of oxides of nitrogen emission standards, bust heavy-duty hybrid engines, and high-efficiency heavy-duty engines. 10/20/16 heavy-duty hybrid engines. The amendments would extend major provisions of the Regulation beyond 2020; he the Regulation with Ontario, Canada; continue cost-effective prevention of emission leakage through lowanc	Program through linkage with Ontario, Canada, to prevent emissions leakage in the most cost-effective manner	7/27/17
mendments to the Regulation for the Mandatory Reporting of Greenhouse Gas Emissions: The 6/29/17 mendments to the Regulation for the Mandatory Reporting of Greenhouse Gas Emissions are to ensure the 6/29/17 ported GHG data are accurate and fully support the California Cap-and-Trade Regulation. 6/29/17 evisions to the Carl Moyer Memorial Air Quality Standards Attainment Program Guidelines: The 4/27/17 added Carl Moyer Memorial Air Quality Standards Attainment Program Guidelines implement 4/27/17 anges directed by Senate Bill 513 and redesign the Program to meet California's need to transition to the 4/27/17 mendments to the Evaporative Emission Requirements for Small Off-Road Engines: The amendments 11/17/16 well as amendments to streamline the certification process by harmonizing where feasible with federal 11/17/16 quirements. 11/17/16 egulation to Provide Certification Flexibility for Innovative Heavy-Duty Engine and California 10/20/16 'heavy-duty engines meeting California's optional low oxides of oxides of nitrogen emission standards, bust heavy-duty hybrid engines, and high-efficiency heavy-duty engines. 9/22/16 mendments to the California Cap on Greenhouse Gas Emissions and Market-Based Compliance 9/22/16 icknames, he Regulation with Ontario, Canada; continue cost-effective prevention of emission leakage through 9/22/16		
nendments to the Regulation for the Mandatory Reporting of Greenhouse Gas Emissions are to ensure the ported GHG data are accurate and fully support the California Cap-and-Trade Regulation. 6/29/17 evisions to the Carl Moyer Memorial Air Quality Standards Attainment Program Guidelines: The dated Carl Moyer Memorial Air Quality Standards Attainment Program 2017 Guidelines implement anges directed by Senate Bill 513 and redesign the Program to meet California's need to transition to the regulation technologies of the future. 4/27/17 mendments to the Evaporative Emission Requirements for Small Off-Road Engines: The amendments lares to streamline the certification process by harmonizing where feasible with federal quirements. 11/17/16 egulation to Provide Certification Flexibility for Innovative Heavy-Duty Engine and California ertification and Installation Procedures for Medium and Heavy-Duty Vehicle Hybrid Conversion standards, bust heavy-duty engines meeting California's optional low oxides of oxides of nitrogen emission standards, bust heavy-duty hybrid engines, and high-efficiency heavy-duty engines. 10/20/16 9/22/16 9/22/16	ARB's ability to implement and oversee the Cap-and-Trade Program.	
ported GHG data are accurate and fully support the California Cap-and-Trade Regulation. 4/27/17 evisions to the Carl Moyer Memorial Air Quality Standards Attainment Program Guidelines: The dated Carl Moyer Memorial Air Quality Standards Attainment Program 2017 Guidelines implement anges directed by Senate Bill 513 and redesign the Program to meet California's need to transition to the ry low and zero-emission technologies of the future. 4/27/17 mendments to the Evaporative Emission Requirements for Small Off-Road Engines: The amendments lotes to non-compliance of small off-road engines (SORE) with existing evaporative emission standards, well as amendments to streamline the certification process by harmonizing where feasible with federal quirements. 11/17/16 egulation to Provide Certification Flexibility for Innovative Heavy-Duty Vehicle Hybrid Conversion stems: This regulation's certification flexibility is tailored to encourage development and market launch heavy-duty engines, and high-efficiency heavy-duty engines. 10/20/16 mendments to the California Cap on Greenhouse Gas Emissions and Market-Based Compliance lechanisms Regulations: The amendments would extend major provisions of the Regulation beyond 2020; ht the Regulation with Ontario, Canada; continue cost-effective prevention of emission leakage through lowance allocations to entities; and enhance Program implementation and oversight. 9/22/16 9/22/16 9/22/16	Amendments to the Regulation for the Mandatory Reporting of Greenhouse Gas Emissions: The	
evisions to the Carl Moyer Memorial Air Quality Standards Attainment Program Guidelines: The badated Carl Moyer Memorial Air Quality Standards Attainment Program 2017 Guidelines implement anges directed by Senate Bill 513 and redesign the Program to meet California's need to transition to the ery low and zero-emission technologies of the future.4/27/17mendments to the Evaporative Emission Requirements for Small Off-Road Engines: The amendments dress to non-compliance of small off-road engines (SORE) with existing evaporative emission standards, well as amendments to streamline the certification process by harmonizing where feasible with federal quirements.11/17/16egulation to Provide Certification Flexibility for Innovative Heavy-Duty Engine and California ertification and Installation Procedures for Medium and Heavy-Duty Vehicle Hybrid Conversion rstems: This regulation's certification flexibility is tailored to encourage development and market launch heavy-duty engines meeting California's optional low oxides of oxides of nitrogen emission standards, bust heavy-duty hybrid engines, and high-efficiency heavy-duty engines.10/20/16mendments to the California Cap on Greenhouse Gas Emissions and Market-Based Compliance (echanisms Regulations: The amendments would extend major provisions of the Regulation beyond 2020); hk the Regulation with Ontario, Canada; continue cost-effective prevention of emission leakage through lowance allocations to entities; and enhance Program implementation and oversight.9/22/169/22/16		6/29/17
adated Carl Moyer Memorial Air Quality Standards Attainment Program 2017 Guidelines implement langes directed by Senate Bill 513 and redesign the Program to meet California's need to transition to the rry low and zero-emission technologies of the future. 4/27/17 mendments to the Evaporative Emission Requirements for Small Off-Road Engines: The amendments ldress to non-compliance of small off-road engines (SORE) with existing evaporative emission standards, well as amendments to streamline the certification process by harmonizing where feasible with federal quirements. 11/17/16 egulation to Provide Certification Flexibility for Innovative Heavy-Duty Engine and California ertification and Installation Procedures for Medium and Heavy-Duty Vehicle Hybrid Conversion restems: This regulation's certification flexibility is tailored to encourage development and market launch heavy-duty engines meeting California's optional low oxides of oxides of nitrogen emission standards, bust heavy-duty hybrid engines, and high-efficiency heavy-duty engines. 10/20/16 Mechanisms Regulations: The amendments would extend major provisions of the Regulation beyond 2020; hk the Regulation with Ontario, Canada; continue cost-effective prevention of emission leakage through lowance allocations to entities; and enhance Program implementation and oversight. 9/22/16 9/22/16 9/22/16		
anges directed by Senate Bill 513 and redesign the Program to meet California's need to transition to the 4/2//11 anges directed by Senate Bill 513 and redesign the Program to meet California's need to transition to the 4/2//11 anges directed by Senate Bill 513 and redesign the Program to meet California's need to transition to the 4/2//11 mendments to the Evaporative Emission Requirements for Small Off-Road Engines: The amendments 11/17/16 idress to non-compliance of small off-road engines (SORE) with existing evaporative emission standards, well as amendments to streamline the certification process by harmonizing where feasible with federal quirements. 11/17/16 egulation to Provide Certification Flexibility for Innovative Heavy-Duty Engine and California cap on Greenhouse for Medium and Heavy-Duty Vehicle Hybrid Conversion restems: This regulation's certification flexibility is tailored to encourage development and market launch heavy-duty engines, and high-efficiency heavy-duty engines. 10/20/16 mendments to the California Cap on Greenhouse Gas Emissions and Market-Based Compliance techanisms Regulations: The amendments would extend major provisions of the Regulation beyond 2020; k the Regulation with Ontario, Canada; continue cost-effective prevention of emission leakage through lowance allocations to entities; and enhance Program implementation and oversight. 9/22/16 mendments to the Mandatory Reporting of Greenhouse Gas Emissions: The amendments are to ensure ported GHG data are accurate and fully support the California Cap on Greenhouse Gas Emissions and 9/22/16		
Images directed by Senate Bin 513 and redesign the Program to meet Camornia's need to transition to the pry low and zero-emission technologies of the future. Images directed by Senate Bin 513 and redesign the Program to meet Camornia's need to transition to the pry low and zero-emission technologies of the future. mendments to the Evaporative Emission Requirements for Small Off-Road Engines: The amendments large to the compliance of small off-road engines (SORE) with existing evaporative emission standards, well as amendments to streamline the certification process by harmonizing where feasible with federal quirements. 11/17/16 egulation to Provide Certification Flexibility for Innovative Heavy-Duty Engine and California ertification and Installation Procedures for Medium and Heavy-Duty Vehicle Hybrid Conversion /stems: This regulation's certification flexibility is tailored to encourage development and market launch heavy-duty engines meeting California's optional low oxides of oxides of nitrogen emission standards, bust heavy-duty hybrid engines, and high-efficiency heavy-duty engines. 10/20/16 mendments to the California Cap on Greenhouse Gas Emissions and Market-Based Compliance (echanisms Regulations: The amendments would extend major provisions of the Regulation beyond 2020; hk the Regulation with Ontario, Canada; continue cost-effective prevention of emission leakage through lowance allocations to entities; and enhance Program implementation and oversight. 9/22/16 mendments to the Mandatory Reporting of Greenhouse Gas Emissions: The amendments are to ensure ported GHG data are accurate and fully support the California Cap on Greenhouse Gas Emissions and 9/22/16	updated Carl Moyer Memorial Air Quality Standards Attainment Program 2017 Guidelines implement	4/27/17
mendments to the Evaporative Emission Requirements for Small Off-Road Engines: The amendments 11/17/16 idress to non-compliance of small off-road engines (SORE) with existing evaporative emission standards, well as amendments to streamline the certification process by harmonizing where feasible with federal quirements. 11/17/16 egulation to Provide Certification Flexibility for Innovative Heavy-Duty Engine and California ertification and Installation Procedures for Medium and Heavy-Duty Vehicle Hybrid Conversion restems: This regulation's certification flexibility is tailored to encourage development and market launch heavy-duty engines meeting California's optional low oxides of oxides of nitrogen emission standards, bust heavy-duty hybrid engines, and high-efficiency heavy-duty engines. 10/20/16 mendments to the California Cap on Greenhouse Gas Emissions and Market-Based Compliance techanisms Regulations: The amendments would extend major provisions of the Regulation beyond 2020; he the Regulation with Ontario, Canada; continue cost-effective prevention of emission leakage through lowance allocations to entities; and enhance Program implementation and oversight. 9/22/16 mendments to the Mandatory Reporting of Greenhouse Gas Emissions: The amendments are to ensure ported GHG data are accurate and fully support the California Cap on Greenhouse Gas Emissions and 9/22/16		<u></u>
Idress to non-compliance of small off-road engines (SORE) with existing evaporative emission standards, well as amendments to streamline the certification process by harmonizing where feasible with federal quirements.11/17/16egulation to Provide Certification Flexibility for Innovative Heavy-Duty Engine and California ertification and Installation Procedures for Medium and Heavy-Duty Vehicle Hybrid Conversion rstems: This regulation's certification flexibility is tailored to encourage development and market launch heavy-duty engines meeting California's optional low oxides of oxides of nitrogen emission standards, bust heavy-duty hybrid engines, and high-efficiency heavy-duty engines.10/20/16Indext Herein California Cap on Greenhouse Gas Emissions and Market-Based Compliance (echanisms Regulations: The amendments would extend major provisions of the Regulation beyond 2020; hk the Regulation with Ontario, Canada; continue cost-effective prevention of emission leakage through lowance allocations to entities; and enhance Program implementation and oversight.9/22/169/22/169/22/16		
well as amendments to streamline the certification process by harmonizing where feasible with federal quirements. 11/1//10 egulation to Provide Certification Flexibility for Innovative Heavy-Duty Engine and California ertification and Installation Procedures for Medium and Heavy-Duty Vehicle Hybrid Conversion ystems: This regulation's certification flexibility is tailored to encourage development and market launch heavy-duty engines meeting California's optional low oxides of oxides of nitrogen emission standards, bust heavy-duty hybrid engines, and high-efficiency heavy-duty engines. 10/20/16 mendments to the California Cap on Greenhouse Gas Emissions and Market-Based Compliance fechanisms Regulations: The amendments would extend major provisions of the Regulation beyond 2020; hk the Regulation with Ontario, Canada; continue cost-effective prevention of emission leakage through lowance allocations to entities; and enhance Program implementation and oversight. 9/22/16 mendments to the Mandatory Reporting of Greenhouse Gas Emissions: The amendments are to ensure ported GHG data are accurate and fully support the California Cap on Greenhouse Gas Emissions and 9/22/16		
wein as amendments to subamine the certification process by namionizing where reasible with rederation quirements. egulation to Provide Certification Flexibility for Innovative Heavy-Duty Engine and California ertification and Installation Procedures for Medium and Heavy-Duty Vehicle Hybrid Conversion restems: This regulation's certification flexibility is tailored to encourage development and market launch theavy-duty engines meeting California's optional low oxides of oxides of nitrogen emission standards, bust heavy-duty hybrid engines, and high-efficiency heavy-duty engines. mendments to the California Cap on Greenhouse Gas Emissions and Market-Based Compliance (echanisms Regulations: The amendments would extend major provisions of the Regulation beyond 2020; hk the Regulation with Ontario, Canada; continue cost-effective prevention of emission leakage through lowance allocations to entities; and enhance Program implementation and oversight. 9/22/16 9/22/16 9/22/16	address to non-compliance of small off-road engines (SORE) with existing evaporative emission standards,	11/17/16
egulation to Provide Certification Flexibility for Innovative Heavy-Duty Engine and California 10/20/16 ertification and Installation Procedures for Medium and Heavy-Duty Vehicle Hybrid Conversion 10/20/16 ystems: This regulation's certification flexibility is tailored to encourage development and market launch 10/20/16 heavy-duty engines meeting California's optional low oxides of oxides of nitrogen emission standards, 10/20/16 bust heavy-duty hybrid engines, and high-efficiency heavy-duty engines. 10/20/16 mendments to the California Cap on Greenhouse Gas Emissions and Market-Based Compliance 9/22/16 techanisms Regulations: The amendments would extend major provisions of the Regulation beyond 2020; 9/22/16 he the Regulation with Ontario, Canada; continue cost-effective prevention of emission leakage through 9/22/16 lowance allocations to entities; and enhance Program implementation and oversight. 9/22/16 mendments to the Mandatory Reporting of Greenhouse Gas Emissions: The amendments are to ensure 9/22/16		<u></u>
ertification and Installation Procedures for Medium and Heavy-Duty Vehicle Hybrid Conversion (stems: This regulation's certification flexibility is tailored to encourage development and market launch (heavy-duty engines meeting California's optional low oxides of oxides of nitrogen emission standards, bust heavy-duty hybrid engines, and high-efficiency heavy-duty engines. 10/20/16 mendments to the California Cap on Greenhouse Gas Emissions and Market-Based Compliance (echanisms Regulations: The amendments would extend major provisions of the Regulation beyond 2020; hk the Regulation with Ontario, Canada; continue cost-effective prevention of emission leakage through lowance allocations to entities; and enhance Program implementation and oversight. 9/22/16 mendments to the Mandatory Reporting of Greenhouse Gas Emissions: The amendments are to ensure ported GHG data are accurate and fully support the California Cap on Greenhouse Gas Emissions and 9/22/16		
ystems: This regulation's certification flexibility is tailored to encourage development and market launch heavy-duty engines meeting California's optional low oxides of oxides of nitrogen emission standards, bust heavy-duty hybrid engines, and high-efficiency heavy-duty engines. 10/20/16 mendments to the California Cap on Greenhouse Gas Emissions and Market-Based Compliance (echanisms Regulations: The amendments would extend major provisions of the Regulation beyond 2020; hk the Regulation with Ontario, Canada; continue cost-effective prevention of emission leakage through lowance allocations to entities; and enhance Program implementation and oversight. 9/22/16 mendments to the Mandatory Reporting of Greenhouse Gas Emissions: The amendments are to ensure ported GHG data are accurate and fully support the California Cap on Greenhouse Gas Emissions and 9/22/16		
The avy-duty engines meeting California's optional low oxides of oxides of nitrogen emission standards, bust heavy-duty hybrid engines, and high-efficiency heavy-duty engines. 9/22/16 mendments to the California Cap on Greenhouse Gas Emissions and Market-Based Compliance (echanisms Regulations: The amendments would extend major provisions of the Regulation beyond 2020; hk the Regulation with Ontario, Canada; continue cost-effective prevention of emission leakage through lowance allocations to entities; and enhance Program implementation and oversight. 9/22/16 mendments to the Mandatory Reporting of Greenhouse Gas Emissions: The amendments are to ensure ported GHG data are accurate and fully support the California Cap on Greenhouse Gas Emissions and 9/22/16		10/20/16
bust heavy-duty hybrid engines, and high-efficiency heavy-duty engines. 9/22/16 mendments to the California Cap on Greenhouse Gas Emissions and Market-Based Compliance 9/22/16 techanisms Regulations: The amendments would extend major provisions of the Regulation beyond 2020; 9/22/16 hk the Regulation with Ontario, Canada; continue cost-effective prevention of emission leakage through 9/22/16 lowance allocations to entities; and enhance Program implementation and oversight. 9/22/16 mendments to the Mandatory Reporting of Greenhouse Gas Emissions: The amendments are to ensure 9/22/16 ported GHG data are accurate and fully support the California Cap on Greenhouse Gas Emissions and 9/22/16	systems: This regulation's certification flexibility is tailored to encourage development and market launch	10/20/16
mendments to the California Cap on Greenhouse Gas Emissions and Market-Based Compliance (achanisms Regulations: The amendments would extend major provisions of the Regulation beyond 2020; hk the Regulation with Ontario, Canada; continue cost-effective prevention of emission leakage through lowance allocations to entities; and enhance Program implementation and oversight.9/22/16mendments to the Mandatory Reporting of Greenhouse Gas Emissions: The amendments are to ensure ported GHG data are accurate and fully support the California Cap on Greenhouse Gas Emissions and9/22/16		
Acchanisms Regulations: The amendments would extend major provisions of the Regulation beyond 2020; hk the Regulation with Ontario, Canada; continue cost-effective prevention of emission leakage through lowance allocations to entities; and enhance Program implementation and oversight.9/22/16mendments to the Mandatory Reporting of Greenhouse Gas Emissions: The amendments are to ensure ported GHG data are accurate and fully support the California Cap on Greenhouse Gas Emissions and9/22/16		ļ
which the Regulation with Ontario, Canada; continue cost-effective prevention of emission leakage through lowance allocations to entities; and enhance Program implementation and oversight. 9/22/10 mendments to the Mandatory Reporting of Greenhouse Gas Emissions: The amendments are to ensure ported GHG data are accurate and fully support the California Cap on Greenhouse Gas Emissions and 9/22/16		
In the Regulation with Ontario, Canada, continue cost-effective prevention of emission reakage through Iowance allocations to entities; and enhance Program implementation and oversight. mendments to the Mandatory Reporting of Greenhouse Gas Emissions: The amendments are to ensure ported GHG data are accurate and fully support the California Cap on Greenhouse Gas Emissions and 9/22/16		9/22/16
mendments to the Mandatory Reporting of Greenhouse Gas Emissions: The amendments are to ensure ported GHG data are accurate and fully support the California Cap on Greenhouse Gas Emissions and 9/22/16		<u> </u>
ported GHG data are accurate and fully support the California Cap on Greenhouse Gas Emissions and <u>9/22/16</u>		ļ
arket Based Compliance Mechanisms and comply with the U.S. EPA Clean Power Plan.		<u>9/22/16</u>
	Market Based Compliance Mechanisms and comply with the U.S. EPA Clean Power Plan.	

Board Action	Hearing Date
Amendments to the Large Spark-Ignition Engine Fleet Requirements Regulation: The amendment	Theating Dute
establish new reporting and labeling requirements and extend existing recordkeeping requirements. The	7/21/16
regulatory amendments are expected to improve the reliability of the emission reductions projected for the	<u>7/21/16</u>
existing LSI Fleet Regulation by increasing enforcement effectiveness and compliance rates.	
Evaluation Procedure for New Aftermarket Diesel Particulate Filters Intended as Modified Parts for	
2007 through 2009 Model Year On-Road Heavy-Duty Diesel Engines: The amendment would establish a	
path for exempting aftermarket modified part DPFs intended for 2007 through 2009 on-road heavy-duty	4/22/16
diesel engines from the prohibitions of the current vehicle code. Also, incorporate a new procedure for the	
evaluation of such DPFs.	
Amendments to the Regulation for Small Containers of Automotive Refrigerant: The amendments to	
the Regulation for Small Containers of Automotive Refrigerant clarify any existing requirement that retailers	
must transfer the unclaimed consumer deposits to the manufacturers, clarify how the manufacturers spend	<u>4/22/16</u>
the money, set the refundable consumer deposit at \$10, and require additional language on the container	
label.	
Amendments to the Portable Fuel Container Regulation: Amendments to the Portable Fuel Container	
(PFC) regulation, which include requiring certification fuel to contain 10 percent ethanol, harmonizing	
aspects of the Board's PFC certification and test procedures with those of the U.S. EPA, revising the ARB's	<u>2/18/16</u>
certification process, and streamlining, clarifying, and increasing the robustness of ARB's certification and	
test procedures.	
Technical Status and Proposed Revisions to On-Board Diagnostic System Requirements and	
Associated Enforcement Provisions for Passenger Cars, Light-Duty Trucks, and Medium-Duty	
Vehicles and Engines (OBD II): Amendments to the OBD II regulations that update requirements to	
account for LEV III applications and monitoring requirements for gasoline and diesel vehicles, and clarify	9/25/15
and improve the regulation; also, updates to the associated OBD II enforcement regulation to align it with the	
proposed amendments to the OBD II regulations and a minor amendment to the definition of "emissions-	
related part" in title 13, CCR section 1900.	
2015 Low Carbon Fuel Standard (LCFS) Amendments (2 of 2): The Low Carbon Fuel Standard, which	
includes updates and revisions to the regulation now in effect. The regulation was first presented to the Board	9/24/15
at its February 2015 public hearing, at which the Board directed staff to make modifications to the proposal.	
Regulation on the Commercialization of Alternative Diesel Fuels (2 of 2): Regulation governing the	0 10 4 11 5
introduction of alternative diesel fuels into the California commercial market, including special provisions for	9/24/15
biodiesel.	
CA Cap on GHG Emissions and Market-Based Compliance Mechanisms (2 of 2): Amendments to the	
Cap and Trade Regulation to include a new Rice Cultivation Compliance Offset Protocol and an update to the	6/25/15
United States Forest Compliance Offset Protocol that would include project eligibility in parts of Alaska.	
Intermediate Volume Manufacturer Amendments to the Zero Emission Vehicle Regulation (2 of 2):	5/01/15
Amendments regarding intermediate volume manufacturer compliance obligations under the Zero Emission	5/21/15
Vehicle regulation.	
2015 Amendments to Certification Procedures for Vapor Recovery Systems at Gasoline Dispensing	
Facilities—Aboveground Storage Tanks and Enhanced Conventional Nozzles: Amendments would	
establish new performance standards and specifications for nozzles used at fleet facilities that exclusively	4/23/15
refuel vehicles equipped with onboard vapor recovery systems, would provide regulatory relief for owners of	
certain existing aboveground storage tanks, and would ensure that mass-produced vapor recovery equipment	
matches the specifications of equipment evaluated during the ARB certification process.	
Proposed Regulation for the Commercialization of Alternative Diesel Fuels (1 of 2): Regulation	
governing the introduction of alternative diesel fuels into the California commercial market, including	2/19/15
special provisions for biodiesel. This is the first of two hearings on the item, and the Board will not take	
action to approve the proposed regulation.	
Evaporative Emission Control Requirements for Spark-Ignition Marine Watercraft: Regulation for controlling evaporative emissions from spark ignition marine watercraft. The proposed regulation will	
controlling evaporative emissions from spark-ignition marine watercraft. The proposed regulation will	2/19/15
harmonize, to the extent feasible, with similar federal requirements, while adding specific provisions needed	
to support California's air quality needs.	
2015 Low Carbon Fuel Standard (LCFS) Amendments (1 of 2): The amendments for the Low Carbon Fuel Standard includes a re-adaption of the original Low Carbon Fuel Standard with underes and revisions	
Fuel Standard includes a re-adoption of the existing Low Carbon Fuel Standard with updates and revisions.	2/19/15
This is the first of two hearings on the item, and the Board will not take action to approve the proposed	
regulation. CA Cap on CHC Emissions and Market Passed Compliance Machanisms to Add the Diss Cultivation	
CA Cap on GHG Emissions and Market-Based Compliance Mechanisms to Add the Rice Cultivation Projects and Undeted U.S. Forest Projects Protocols (1 of 2): Undetes to the Cap and Trade Pegulation to	
Projects and Updated U.S. Forest Projects Protocols (1 of 2): Updates to the Cap and Trade Regulation to include a new Pice Cultivation Compliance Offset Protocol and an undate to the United States Forest	12/18/14
include a new Rice Cultivation Compliance Offset Protocol and an update to the United States Forest	
Compliance Offset Protocol that would include project eligibility in parts of Alaska.	
2014 Amendments to ZEV Regulation: Additional compliance flexibility to ZEV manufacturers working to bring advanced technologies to market.	10/23/14
	1

Board Action	Hearing Date
LEV III Criteria Pollutant Requirements for Light- and Medium-Duty Vehicles the Hybrid Electric	
Vehicle Test Procedures, and the HD Otto-Cycle and HD Diesel Test Procedures: Applies to the 2017	10/23/14
and subsequent model years.	
Amendments to Mandatory Reporting Regulation for Greenhouse Gases: Further align reporting methods with USEPA methods and factors, and modify reporting requirements to fully support implementation of	0/10/14
California's Cap and Trade program.	9/19/14
Amendments to the California Cap on Greenhouse Gas Emissions and Market Based Compliance	
Mechanisms: Technical revisions to Mandatory Reporting of Greenhouse Gas Emissions Regulation to	0/10/14
further align reporting methods with U.S.EPA update methods and factors, and modify reporting requirements	9/18/14
to fully support implementation of California's Cap and Trade program.	
Amendments to the AB 32 Cost of Implementation Fee Regulation: Amendments to the regulation to	
make it consistent with the revised mandatory reporting regulation, to add potential reporting requirements,	9/18/14
and to incorporate requirements within the mandatory reporting regulation to streamline reporting.	
Revisions to the Carl Moyer Memorial Air Quality Standards Attainment Program Guidelines for On-	
Road Heavy-Duty Trucks: Revisions to 1) reduce surplus emission reduction period, 2) reduce minimum	7/24/14
CA usage requirement, 3) prioritize on-road funding to small fleets, 4) include light HD vehicles 14000-19500	
libs, and 5) clarify program specifications. Amendments to Enhanced Fleet Modernization (Car Scrap) Program: Amendments consistent with SB	
459 which requires ARB to increase benefits for low-income California residents, promote cleaner	6/26/14
replacement vehicles, and enhance emissions reductions.	0/20/14
Proposed Approval of Amendments to CA Cap on GHG Emissions and Market-Based Compliance	
Mechanisms : Second hearing of two, continued from October 2013.	4/24/14
Truck and Bus Rule Update: Amendments to the Regulation to Reduce Emissions of Diesel Particulate	
Matter, Oxides of Nitrogen, and Other Criteria Pollutants From In-Use On-Road Diesel-Fueled Vehicles:	
increasing low-use vehicle thresholds, allowing owners to newly opt-in to existing flexibility provisions,	4/24/14
adjusting "NOx exempt" vehicle provisions, and granting additional time for fleets in certain areas to meet	
PM filter requirements.	
Heavy-Duty GHG Phase I: On-Road Heavy-Duty GHG Emissions Rule, Tractor-Trailer Rule,	
Commercial Motor Vehicle Idling Rule, Optional Reduced Emission Standards, Heavy-Duty Hybrid-	12/12/13
Electric Vehicles Certification Procedure: New GHG standards for MD and HD engines and vehicles identical to those adopted by the USEPA in 2011 for MYs 2014-18.	
Agricultural equipment SIP credit rule: Incentive-funded projects must be implemented using Carl	
Moyer Program Guidelines; must be surplus, quantifiable, enforceable, and permanent, and result in	10/25/13
emission reductions that are eligible for SIP credit.	10/20/10
Mandatory Report of Greenhouse Gas Emissions: Approved a regulation that establishes detailed	
specifications for emissions calculations, reporting, and verification of GHG emission estimates from	
significant sources.	10/25/13
CA Cap on Greenhouse Gas Emissions and Market-Based Compliance Mechanisms: Technical	
revisions to the Mandatory Reporting of Greenhouse Gas Emissions Regulation to further align reporting	
methods with U.S.EPA, update factors, and modify definitions to maintain consistency with the Cap and	10/25/13
Trade program.	
Zero emission vehicle test procedures: Existing certification test procedures for plug-in hybrid vehicles need	
to be updated to reflect technology developments. The ZEV regulation will require minor modifications to	10/24/13
address clarity and implementation issues. Consumer Products: Antiperspirants, Deodorants, Test Method 310, Aerosol Coatings, Proposed	
Repeal of Hairspray Credit): Amendments to require various consumer products to reformulate to reduce	
VOC or reactivity content to meet specified limits, and to clarify various regulatory provisions, improve	9/26/13
enforcement, and add analytical procedures.	
Alternative fuel certification procedures: Amendments to current alternative fuel conversion	
certification procedures for motor vehicles and engines that will allow small volume conversion	0/06/10
manufacturers to reduce the upfront demonstration requirements and allow systems to be sold sooner with	9/26/13
lower certification costs than with the current process, beginning with MY 2018.	
Vapor Recovery for Gasoline Dispensing Facilities: Amendments to certification and test procedures for	7/25/13
vapor recovery equipment used on cargo tanks and at gasoline dispensing facilities.	1/23/13
Off-highway recreational vehicle evaporative emission control: Set evaporative emission standards to	
control hydrocarbon emissions from Off-Highway Recreational Vehicles. The running loss, hot soak, and	7/25/13
diurnal performance standards can be met by using proven automobile type control technology.	
Gasoline and diesel fuel test standards: The amendments add test standards for the measurement of	1/25/13
prohibited oxygenates at trace levels specified in existing regulations.	
LEV III and ZEV Programs for Federal Compliance Option: The amendments deem compliance with	11/15/10
national GHG new vehicle standards in 2017-2025 as compliance with California GHG standards for the same	
model years.	12/6/12 EO

Board Action	Hearing Date
Consumer products (automotive windshield washing fluid): The amendments add portions of 14 California	
counties to the list of areas with freezing temperatures where 25% VOC content windshield washing fluid	10/18/2012
could be sold.	EO 03/15/13
GHG mandatory reporting, Fee Regulation, and Cap and Trade 2012: The amendments eliminate	
emission verification for facilities emitting less than 25,000 MTCO2e and make minor changes in definitions	9/20/12
	11/2/12 EO
and requirements.	
Amendments to Verification Procedure, Warranty and In-Use Compliance Requirements for	
In-Use Strategies to Control Emissions from Diesel Engines: Approved amendments to the	8/23/2012
verification procedure used to evaluate diesel retrofits through emissions, durability, and field	EO 07/02/13
testing. Amendments will lower costs associated with required in-use compliance testing, streamline	
the in-use compliance process, and will extend time allowed to complete verifications.	0/20/2010
Amendments to On-Board Diagnostics (OBD I and II) Regulations: Approved amendments to the light-	8/23/2012
and medium-duty vehicle and heavy-duty engine OBD regulations.	EO 06/26/13
Cap and Trade: Amendments to CA Cap on GHG Emissions and Market-Based Compliance	
Mechanisms, and Amendments Allowing Use of Compliance Instruments Issued by Linked	6/28/12
Jurisdictions : Amends Cap-and-Trade and compliance mechanisms to add security to the market	7/31/12 EO
system and to aid in implementation. Amendments include first auction rules, offset registry, market	//JI/12 LO
monitoring provisions, and information gathering necessary for the financial services operator.	
Vapor recovery defect list: The amendments add defects and verification procedures for equipment approved	
since 2004, and make minor changes to provide clarity	6/11/12 EO
Tractor-Trailer GHG Regulation: Emergency Amendment: The emergency amendment to correct a	2/29/2012
drafting error and delay the registration date for participation in the phased compliance option	2/29/12 EO
Advanced Clean Cars (ACC) Regulation: Low-Emission Vehicles and GHG: The more stringent criteria	80
emission standards for MY 2015-2025 light and medium duty vehicles (LEV III), amended GHG emission	
standards for model year 2017-2025 light and medium duty vehicles (LEV GHG), amended ZEV Regulation	1 10 5 11 0
to ensure the successful market penetration of ZEVs in commercial volumes, amended hydrogen fueling	1/26/12
infrastructure mandate of the Clean Fuels Outlet regulation, and amended cert fuel for light duty vehicles from	
an MTBE-containing fuel to an E10 certification fuel.	
Zero Emission Vehicle (ZEV) : The amendments increase compliance flexibility, add two new vehicle categories	
credits, increase credits for 300 mile FCVs, increase requirements for ZEVs and TZEVs, eliminate credit for PZ	
expand applicability to smaller manufacturers, base ZEV credits on range, and make other minor changes in cr	
Amendments to Low Carbon Fuel Standard Regulation: The amendments address several aspects of the	
regulation, including: reporting requirements, credit trading, regulated parties, opt-in and opt-out provisions,	12/16/11
	10/10/12 EO
definitions, and other clarifying language. Amendments to Small Off-Road Engine and Tier 4 Off-Road Compression-Ignition Engine	10/10/12 EO
Regulations And Test Procedures; also "Recreational Marine" Spark-Ignition Marine Engine	12/16/2011
Amendments (Recreational Boats): Aligns California test procedures with U.S. EPA test procedures	10/25/12 EO
and requires off-road CI engine manufacturers to conduct in-use testing of their entire product lines to	
confirm compliance with previously established Not-To-Exceed emission thresholds.	
Regulations and Certification Procedures for Engine Packages used in Light-Duty Specially	11/17/11
Constructed Vehicles (Kit Cars): Ensures that certified engine packages, when placed into any Kit Car,	9/21/12 EO
would meet new vehicle emission standards, and be able to meet Smog Check requirements.	
Amendments to the California Reformulated Gasoline Regulations: Corrects drafting errors in the	10/21/11
predictive model, deletes outdated regulatory provisions, updates the notification requirements, and changes	8/24/12 EO
the restrictions on blending CARBOB with other liquids.	
Amendments to the In-Use Diesel Transport Refrigeration Units (TRU) ATCM: Mechanisms to improve	10/21/11
compliance rates and enforceability.	8/31/12 EO
Amendments to the AB 32 Cost of Implementation Fee Regulation: Clarifies requirements and regulatory	10/20/11
language, revises definitions.	8/21/12 EO
Cap on Greenhouse Gas Emissions and Market-Based Compliance Mechanisms Regulation,	
Including Compliance Offset Protocols: Greenhouse Gas Emissions Cap-and-Trade Program, including	10/21/11
compliance offset protocols and multiple pathways for compliance.	8/21/12 EO
Amendments to the Regulation for Cargo Handling Equipment (CHE) at Ports and Intermodal Rail	0/00/111
Yards (Port Yard Trucks Regulation): Provides additional compliance flexibility, and maintains	9/22/11
anticipated emissions reductions. As applicable to yard trucks and two-engine sweepers.	8/2/12 EO
Amendments to the Enhanced Vapor Recovery Regulation for Gasoline Dispensing Facilities: New	9/22/11
requirement for low permeation hoses at gasoline dispensing facilities.	7/26/12 EO
Amendments to Cleaner Main Ship Engines and Fuel for Ocean-Going Vessels: Adjusts the offshore	6/23/11
regulatory boundary. Aligns very low sulfur fuel implementation deadlines with new federal requirements.	9/13/12 EO
	7/13/12 EU
Particulate Matter Emissions Measurement Allowance For Heavy-Duty Diesel In-Use Compliance	6/22/11
Regulation : Emission measurement allowances provide for variability associated with the field testing	6/23/11
required in the regulation.	

Board Action	Hearing Date
Low Carbon Fuel Standard Carbon Intensity Lookup Table Amendments: Adds new pathways for vegetation-based fuels	2/24/11
Amendments to Cleaner In-Use Heavy-Duty On-Road Diesel Trucks and LSI Fleets Regulations:	
Amends five regulations to provide relief to fleets adversely affected by the economy, and take into account	12/16/10
the fact that emissions are lower than previously predicted.	9/19/11 EO
Tractor-Trailer GHG Regulation Amendment : Enacts administrative changes to increase compliance flexibility and reduce costs	12/16/10
Amendments to Cleaner In-Use Off-Road Diesel-Fueled Fleets Regulation: Amendments provide relief to	12/16/10
fleets adversely affected by the economy, and take into account the fact that emissions are lower than previously predicted.	10/28/11 EO
In-Use On-Road Diesel-Fueled Heavy-Duty Drayage Trucks at Ports and Rail Yard Facilities:	12/16/10
Amendments add flexibility to fleets' compliance schedules, mitigate the use of noncompliant trucks outside	9/19/11 EO
port and rail properties, and provide transition to the Truck and Bus regulation.	
Amendments to the Regulation for Mandatory Reporting of Greenhouse Gas Emissions: Changes requirements to align with federal greenhouse gas reporting requirements adopted by US EPA.	12/16/10 10/28/11 EO
Cap on Greenhouse Gas Emissions and Market-Based Compliance Mechanisms Regulation : Establishes	
framework and requirements for Greenhouse Gas Emissions Cap-and-Trade Program, including compliance	12/16/10
offset protocols.	10/26/11 EO
Amendments to the Consumer Products Regulation: The amendments set new or lower VOC limits for	11/10/10
some categories, prohibit certain toxic air contaminants, high GWP compounds, and surfactants toxic to	11/18/10 9/29/11 EO
aquatic species. Also changes Method 310, used to determine aromatic content of certain products.	
Amendment of the ATCM for Diesel Transportation Refrigeration Units (TRU): Amendments expand	11/18/10
the compliance options and clarify the operational life of various types of TRUs.	2/2/11 EO
Amendments to the ATCM for Stationary Compression Ignition Engines: The amendments closely align	10/21/10
the emission limits for new emergency standby engines in the ATCM with the emission standards required by	3/25/11 EO
the federal Standards of Performance.	10/21/10
Diesel Vehicle Periodic Smoke Inspection Program : The amendments exempt medium duty diesel vehicles from smoke inspection requirements if complying with Smog Check requirements.	8/23/11 EO
Renewable Electricity Standard Regulation : The regulation requires electricity providers to obtain at least	
33% of their retail electricity sales from renewable energy resources by 2020.	9/23/10
Energy Efficiency at Industrial Facilities : The standards for the reporting of GHG emissions and the	7/22/10
feasibility of emissions controls by the largest GHG-emitting stationary sources.	5/9/11 EO
Amendments to Commercial Harbor Craft Regulation: The amendments require the use of cleaner engines	6/24/10
in diesel-fueled crew and supply, barge, and dredge vessels.	4/11/11 EO
Accelerated Introduction of Cleaner Line-Haul Locomotives: Agreement with railroads sets prescribed	6/24/10
reductions in diesel risk and target years through 2020 at four major railyards.	0/21/10
Amendments to New Passenger Motor Vehicle Greenhouse Gas Emission Standards: The amendments	2/25/2010
deeming compliance with EPA's GHG standards as compliance with California's standards in 2012 through 2016 model years.	03/29/10
Sulfur Hexafluoride (SF6) Regulation: The regulation reduces emissions of sulfur hexafluoride (SF6), a	2/25/10
high-GWP GHG, from high-voltage gas-insulated electrical switchgear.	12/15/10 EO
Amendments to the Statewide Portable Equipment Registration Regulation and Portable Engine	1/28/10
ATCM: The amendments extend the deadline for removal of certain uncertified portable engines for one year.	8/27/10 EO
	12/8/10 EO
Diesel Engine Retrofit Control Verification, Warranty, and Compliance Regulation Amendments: The	1/28/10
amendments require per-installation compatibility assessment, performance data collection, and reporting of	12/6/10 EO
additional information, and enhance enforceability. Stationary Equipment High-GWP Refrigerant Regulation: The regulation reduces emissions of high-	12/1/09
GWP refrigerants from stationary non-residential equipment.	9/14/10 EO
Amendments to Limit Ozone Emissions from Indoor Air Cleaning Devices: The amendments delay the	
labeling compliance deadlines by one to two years and to make minor changes in testing protocols.	12/9/09
Emission Warranty Information Reporting Regulation Amendments: Repealed the 2007 regulation and	11/19/09
readopted the 1988 regulation with amendments to implement adverse court decision.	9/27/10 EO
Amendments to Maximum Incremental Reactivity Tables: Added many new compounds and modified	11/3/09
reactivity values for many existing compounds in the tables to reflect new research data.	7/23/10 EO
AB 32 Cost of Implementation Fee Regulation: AB 32 authorizes ARB to adopt by regulation a schedule of	9/24/2009
fees to be paid by sources of greenhouse gas emissions regulated pursuant to AB 32. Also, a fee regulation to	05/06/10 EO
support the administrative costs of AB 32 implementation.	
Passenger Motor Vehicle Greenhouse Gas Limits Amendments : The amendments grant credits to manufacturers for compliant vahicles sold in other states that have adopted California regulations	9/24/09 2/22/10 EQ
manufacturers for compliant vehicles sold in other states that have adopted California regulations. Consumer Products Amendments: The amendments set new VOC limits for multi-purpose solvent and	2/22/10 EO 9/24/09
paint thinner products and lower the existing VOC limit for double phase aerosol air fresheners.	8/6/10 EO
paint unitier products and lower the existing voce multifol double phase acrossi an residences.	0/0/10 EO

Board Action	Hearing Date
Amendments to In-Use Off-Road Diesel-Fueled Fleets Regulation: The amendments implement	7/23/09
legislatively directed changes and provide additional incentives for early action.	12/2/09 EO
	6/3/10 EO
Methane Emissions from Municipal Solid Waste Landfills: The regulation requires smaller and other	C 105 100
uncontrolled landfills to install gas collection and control systems, and also requires existing and newly	6/25/09
installed systems to operate optimally.	5/5/10 EO
Cool Car Standards: The regulation requires the use of solar management window glass in vehicles up to	6/25/09
10,000 lb GVWR.	
Enhanced Fleet Modernization (Car Scrap) : The guidelines for a program to scrap up to 15,000 light duty vehicles statewide.	6/25/09 7/30/10 EO
Amendments to Heavy-Duty On-Board Diagnostics Regulations: The amendments to the light and	5/28/2009
medium-duty vehicle and heavy duty engine OBD regulations.	4/6/10 EO
Smog Check Improvements: The amendments implement changes in state law and SIP commitments	5/7/09
adopted by ARB between 1996 and 2007.	by BAR
I I I I I I I I I I I I I I I I I I I	6/9/09 EO
AB 118 Air Quality Improvement Program Guidelines: The Air Quality Improvement Program provides	
for up to \$50 million per year for seven years beginning in 2009-10 for vehicle and equipment projects that	0.4/00/000
reduce criteria pollutants, air quality research, and advanced technology workforce training. The AQIP	04/23/09
Guidelines describe minimum administrative, reporting, and oversight requirements for the program, and	08/28/09 EO
provide general criteria for how the program shall be implemented.	
Pesticide Element: Reduce volatile organic compound (VOC) emissions from the application of agricultural	4/20/09
field fumigants in the South Coast, Southeast Desert, Ventura County, San Joaquin Valley, and Sacramento	10/12/09 EO
Metro federal ozone nonattainment areas.	(2)
Metro rederar ozone nonattalmient areas.	8/2/11 EO
Low Carbon Fuel Standard: Approved new standards to lower the carbon content of fuels.	4/20/09
Low Carbon Fuel Standard. Approved new standards to lower the carbon content of fuels.	11/25/09 EO
Pesticide Element for San Joaquin Valley: DPR Director approved pesticide ROG emission limit of 18.1	11/2J/07 LO
tpd and committed to implement restrictions on non-fumigant pesticide use by 2014 in the San Joaquin	4/7/09 DPR
Valley.	4/ //09 DFK
Tire Pressure Inflation Regulation : The regulation requires automotive service providers to perform tire	2/26/00
	3/26/09
pressure checks as part of every service.	2/4/10 EO
Sulfur Hexafluoride from Non-Utility and Non-Semiconductor Applications : The regulation phases out use of Sulfur Hexafluoride over the next several years.	2/26/09 11/12/09 EO
Semiconductor Operations: The regulation to set standards to reduce fluorinated gas emissions from the	2/26/09
semiconductor and related devices industry.	10/23/09 EO
Plug-In Hybrid Electric Vehicles Test Procedure Amendments: Amendments to test procedures to address	
plug-in-hybrid electric vehicles.	12/2/09 EO
In-Use Off-Road Diesel-Fueled Fleets Amendments: Makes administrative changes to recognize delays in	1/22/09
the supply of retrofit control devices.	1/22/09
Small Containers of Automotive Refrigerant: The regulation reduces leakage from small containers, a	1/22/09
container deposit and return program, and require additional container labeling and consumer education	1/5/10 EO
requirements.	
Aftermarket Critical Emission Parts on Highway Motorcycles: Allows for the sale of certified critical	1/22/09
emission parts by aftermarket manufacturers.	6/19/09 EO
Heavy-Duty Tractor-Trailer Greenhouse Gas (GHG) Reduction: The regulation reduces greenhouse gas	12/11/00
emissions by improving long haul tractor and trailer efficiency through use of aerodynamic fairings and low	12/11/08
rolling resistance tires.	10/23/09 EO
Cleaner In-Use Heavy-Duty Diesel Trucks (Truck and Bus Regulation): The regulation reduces diesel	12/11/08
particulate matter and oxides of nitrogen through fleet modernization and exhaust retrofits. Makes	10/19/09 EO
enforceability changes to public fleet, off-road equipment, and portable equipment regulations.	10/23/09 EO
Large Spark-Ignition Engine Amendments: The amendments reduce evaporative, permeation, and exhaust	11/1/08
emissions from large spark-ignition (LSI) engines equal to or below 1 liter in displacement.	3/12/09 EO
Small Off-Road Engine (SORE) Amendments: The amendments address the excessive accumulation of	11/21/08
emission credits.	2/24/10 EO
Proposed AB 118 Air Quality Guidelines for the Air Quality Improvement Program and the	
Alternative and Renewable Fuel and Vehicle and Technology Program: The California Alternative and	
Renewable Fuel, Vehicle Technology, Clean Air, and Carbon Reduction Act of 2007 (AB 118) requires ARB	09/25/08
to develop guidelines for both the Alternative and Renewable Fuel and Vehicle Technology Program and the	EO 05/20/09
Air Quality Improvement Program to ensure that both programs do not adversely impact air quality.	
Portable Outboard Marine Tanks and Components (part of Additional Evaporative Emission	
Standards): The regulation establishes permeation and emission standards for new portable outboard marine	9/25/08
tanks and components.	7/20/09 EO
	l

Board Action	Hearing Date
Cleaner Fuel in Ocean Going Vessels: The regulation requires use of low sulfur fuel in ocean-going ship	7/24/08
main engines, and auxiliary engines and boilers.	4/16/09 EO
Spark-Ignition Marine Engine and Boat Amendments : Provides optional compliance path for > 500 hp sterndrive/inboard marine engines.	7/24/08 6/5/09 EO
Consumer Products Amendments: The amendments add volatile organic compound (VOC) limits for seven	6/26/08
additional categories and lower limits for twelve previously regulated categories.	5/5/09 EO
Zero emission vehicles: Updated California's ZEV requirements to provide greater flexibility with respect to	
fuels, technologies, and simplifying compliance pathways. Amendments give manufacturers increased	3/27/08
flexibility to comply with ZEV requirements by giving credit to plug-in hybrid electric vehicles and	12/17/08 EO
establishing additional ZEV categories in recognition of new developments in fuel cell vehicles and battery electric vehicles.	
Amendments to the Verification Procedure, Warranty, and In-Use Compliance Requirements for In-	
Use Strategies to Control Emissions from Diesel Engines: Adds verification requirements for control	1/24/08
technologies that only reduce NOx emissions, new reduction classifications for NOx reducing technologies,	12/4/08 EO
new testing requirements, and conditional extensions for verified technologies.	
Mandatory Report of Greenhouse Gas Emissions: The regulation establishes detailed specifications for	12/6/07
emissions calculations, reporting, and verification of GHG emission estimates from significant sources.	10/12/08 EO
Gaseous Pollutant Measurement Allowances for In-Use Heavy-Duty Diesel Compliance: Measurement	12/6/07
accuracy margins are to be determined through an ongoing comprehensive testing program performed by an	10/14/08 EO
independent contractor. Amendments include these measurement accuracy margins into the regulation.	
Ocean-Going Vessels While at Berth (aka Ship Hoteling) - Auxiliary Engine Cold Ironing and Clean	12/6/07
Technology : The regulation reduces emissions from auxiliary engines on ocean-going ships while at-berth. In-Use On-Road Diesel-Fueled Heavy-Duty Drayage Trucks at Ports and Rail Yard Facilities : The	10/16/08 EO
regulation establishes emission standards for in-use, heavy-duty diesel-fueled vehicles that transport cargo to	12/6/07
and from California's ports and intermodal rail facilities.	10/12/08 EO
Commercial Harbor Craft: The regulation establishes in-use and new engine emission limits for both	11/15/07
auxiliary and propulsion diesel engines on ferries, excursion vessels, tugboats, and towboats.	9/2/08 EO
Suggested Control Measure for Architectural Coatings Amendments: The amendments reduce the	10/26/07
recommended VOC content of 19 categories of architectural coatings.	
Aftermarket Catalytic Converter Requirements: The amendments establish more stringent emission	10/25/07
performance and durability requirements for used and new aftermarket catalytic converters offered for sale in California.	2/21/08 NOD
Limiting Ozone Emissions from Indoor Air Cleaning Devices: The ozone emission limit of 0.050 ppm for	9/27/07
portable indoor air cleaning devices in response to requirements of AB 2276 (2006).	8/7/08 EO
Pesticide Commitment for Ventura County in 1994 SIP: The substitution of excess ROG emission	
reductions from state motor vehicle program for 1994 SIP reduction commitment from pesticide application	9/27/07 11/30/07 EO
in Ventura County.	
In-Use Off-Road Diesel Equipment: The regulation requires off-road diesel fleet owners to modernize their	7/26/07
fleets and install exhaust retrofits. Emission Control and Environmental Performance Label Regulations: The amendments add a Global	4/4/08 EO 6/21/07
Index Label and modify the formal of the Smog Index Label on new cars.	5/2/08 EO
Vapor Recovery from Aboveground Storage Tanks: The regulation establish new performance standards	6/21/07
and specifications for the vapor recovery systems and components used with aboveground storage tanks.	5/2/08 EO
CaRFG Phase 3 amendments: The amendments mitigate the increases in evaporative emissions from on-	6/14/07
road motor vehicles resulting from the addition of ethanol to gasoline.	4/25/08 EO
	8/7/08 EO
Formaldehyde from Composite Wood Products: The ATCM limit formaldehyde emissions from hardwood	4/26/07
plywood, particleboard, and medium density fiberboard to the maximum amount feasible.	3/5/08 EO
Portable equipment registration program (PERP) and airborne toxic control measure for diesel-	3/22/07
fueled portable engines: The amendment allow permitting of Tier 0 portable equipment engines used in emergency or low use duty and to extend permitting of certain Tier 1 and 2 "resident" engines to 1/1/10.	7/31/07 EO
Perchloroethylene Control Measure Amendments: The amendments to the Perchloroethylene ATCM to	1/25/07
prohibit new Perc dry cleaning machines beginning 2008 and phase out all Perc machines by 2023.	11/7/07 EO
Amendments to Emission Warranty Information Reporting & Recall Regulations: The amendments	12/7/06
tighten the provisions for recalling vehicles for emissions-related failures, helping ensure that corrective	3/22/07
action is taken to vehicles with defective emission control devices or systems.	10/17/07 EO
Voluntary accelerated vehicle retirement regulations: The amendments authorize the use of remote sensing	
to identify light-duty high emitters and that establish protocols for quantifying emissions reductions from high	12/7/06
emitters proposed for retirement.	
Emergency regulation for portable equipment registration program (PERP), airborne toxic control	12/7/06
measures for portable and stationary diesel-fueled engines	

Board Action	Hearing Date
Amendments to the Hexavalent Chromium ATCM : The amendments require use of best available control technology on all chrome plating and anodizing facilities.	12/7/06
Consumer Products Regulation Amendments : The amendments set lower emission limits in 15 product categories.	11/17/06 9/25/07 EO
Requirements for Stationary Diesel In-Use Agricultural Engines : The amendments to the stationary diesel engine ATCM which set emissions standards for in-use diesel agricultural engines.	11/16/06 7/3/07 NOD
Ships - Onboard Incineration : The amendments to cruise ship incineration ATCM to include all oceangoing ships of 300 gross registered tons or more.	11/16/06 9/11/07 EO
Zero Emission Bus : The amendments postpone the 15 percent purchase requirement three years for transit agencies in the diesel path and one to two years for transit agencies in the alternative fuel path, in order to keep pace with developments in zero emission bus technology, and adding an Advanced Demonstration requirement to offset emission losses.	10/19/06 8/27/07 EO
Distributed generation certification: The amendments improve the emissions durability and testing requirements, adding waste gas emission standards, and eliminating a redundant PM standard in the current 2007 emission standards.	10/19/06 5/17/07 NOD
Heavy-Duty Diesel In-Use Compliance Regulation: The amendments to the heavy-duty diesel engine	0/00/00
regulations and test procedures create a new in-use compliance program conducted by engine manufacturers. The amendments would help ensure compliance with applicable certification standards throughout an engine's useful life.	9/28/06 7/19/07 NOD
Revisions to OBD II and the Emission Warranty Regulations: The amendments to the OBD II regulation provide for improved emission control monitoring including air-fuel cylinder imbalance monitoring, oxygen sensor monitoring, catalyst monitoring, permanent fault codes for gasoline vehicles and new thresholds for diesel vehicles.	9/28/06 8/9/07 EO
Off-Highway Recreational Vehicle Amendments: The amendments to the Off-Highway Recreational Vehicle Regulations including harmonizing evaporative emission standards with federal regulations, expanding the definition of ATVs, modifying labeling requirements, and adjusting riding seasons.	7/20/06 6/1/07 EO
Portable Equipment Registration Program (PERP) Amendments: The amendments to the Statewide Portable Equipment Registration program include installation of hour meters on equipment, and revisions to recordkeeping, reporting, and fees.	6/22/06 11/13/06 NOD
Heavy Duty Vehicle Service Information: The amendments to the Service Information Rule require manufacturers to make available diagnostic equipment and information for sale to the aftermarket.	6/22/06 5/3/07 EO
LEV II technical amendments: The amendments to evaporative emission test procedures, four-wheel drive	6/22/06
dynamometer provisions, and vehicle label requirements. Dry Cleaning ATCM Amendments: The amendments to the Dry Cleaning ATCM limit siting of new dry cleaners, phase out use of Perc at co-residential facilities, phase out higher emitting Perc sources at other facilities, and require enhanced ventilation at existing and new Perc facilities.	9/27/06 NOD 5/25/06
Forklifts and other Large Spark Ignition (LSI) Equipment: The regulation reduces emissions from forklifts and other off-road spark-ignition equipment by establishing more stringent standards for new equipment, and requiring retrofits or engine replacement on existing equipment. Aligns EPA's standards for 2007 and more stringent standards for 2010.	5/25/06 3/2/07 EO
Enhanced Vapor Recovery Amendments: The amendments to the vapor recovery system regulation and revised test procedures.	5/25/06
Diesel Retrofit Technology Verification Procedure: The amendments to the Diesel Emission In-use Control Strategy Verification Procedure to substitute a 30% increase limit in NOx concentration for an 80% reduction requirement from PM retrofit devices.	12/21/06 NOD
Heavy duty vehicle smoke inspection program amendments: The amendments impose a fine on trucks not displaying a current compliance certification sticker.	1/26/06 12/4/06 EO
Ocean-going Ship Auxiliary Engine Fuel: The regulation requires ships to use cleaner marine gas oil or diesel to power auxiliary engines within 24 nautical miles of the California coast.	12/8/05 10/20/06 EO
Diesel Cargo Handling Equipment: The regulation requires new and in-use cargo handling equipment at ports and intermodal rail yards to reduce emissions by utilizing best available control technology.	12/8/05 6/2/06 EO
Public and Utility Diesel Truck Fleets: The regulation reduces diesel particulate matter emissions from heavy duty diesel trucks in government and private utility fleets.	12/8/05 10/4/06 EO
Cruise ships – Onboard Incineration: The Air Toxic Control Measure prohibits cruise ships from conducting onboard incineration within three nautical miles of the California coast.	11/17/05 2/1/06 NOD
Inboard Marine Engine Rule Amendments: The amendments to the 2001 regulation include additional compliance options for manufacturers.	11/17/05 9/26/06 EO
Heavy-Duty Diesel Truck Idling Technology: The regulation limits sleeper truck idling to 5 minutes. Allows alternate technologies to provide cab heating/cooling and power.	10/20/05 9/1/06 EO
Automotive Coating Suggested Control Measure: The SCM for automotive coatings for adoption by air districts. The measure will reduce the VOC content of 11 categories of surface protective coatings.	10/20/05

	Hearing Date
2007-09 Model-year heavy duty urban bus engines and the fleet rule for transit agencies: The	10/20/05
amendments to align urban bus emission limits with on-road heavy duty truck emission limits and allow for	10/27/05
the purchase of non- complying buses under the condition that bus turnover increase to offset NOx increases.	7/28/06 EO
Portable fuel containers (part 2 of 2): The amendments revise spout and automatic shutoff design.	9/15/05
	7/28/06 EO
Portable Fuel Containers (part 1 of 2): The amendments include kerosene containers in the definition of	9/15/05
portable fuel containers.	11/9/05 NOD
2007-09 Model-year heavy duty urban bus engines and the fleet rule for transit agencies: The	9/15/05
	Superceded by
unionalients require an transit agencies in Ser Quib to parentase only alternate raci versions of new ouses.	10/20/05
Reid vapor pressure limit emergency rule : The amendments relax Reid vapor pressure limit to accelerate	9/8/05
fuel production for Hurricane Katrina victims.	Operative for
	September and
	October 2005
	only
Heavy-Duty Truck OBD: The regulation requires on-board diagnostic (OBD) systems for new gas and	7/21/05
diesel trucks, similar to the systems on passenger cars.	12/28/05 EO
Definition of Large Confined Animal Facility: The regulation defines the size of a large CAF for the	6/23/05
purposes of air quality permitting and reduction of ROG emissions to the extent feasible.	4/13/06 EO
ATCM for stationary compression ignition engines: The emergency amendments (3/17/05) and permanent	3/17/05
amendments (5/26/05) relax the diesel PM emission limits on new stationary diesel engines to current off-	5/26/05
road engine standards to respond to the lack of availability of engines meeting the original ATCM standard.	7/29/05 EO
Transit Fleet Rule: The amendments add emission limits for non-urban bus transit agency vehicles, require	2/24/05
lower bus and truck fleet-average NOx and PM emission limits, and clarify emission limits for CO, NMHC,	2/24/05
and formaldehyde.	10/19/05 NOD
Thermal Spraying ATCM: The regulation reduces emissions of hexavalent chromium and nickel from	12/9/04
thermal spraying operations.	7/20/05 EO
Tier 4 Standards for Small Off-Road Diesel Engines (SORE): The new emission standards for off-road	12/9/04
diesel engines are phased in between 2008 and 2015.	10/21/05 EO
Emergency Regulatory Amendment Delaying the January 1, 2005 Implementation Date for the Diesel	
Fuel Lubricity Standard: The emergency regulation delays the lubricity standard compliance deadline by	11/24/04
five months to respond to fuel pipeline contamination problems.	12/10/04 EO
Enhanced vapor recovery compliance extension: The amendments to the EVR regulation extend the	11/18/04
compliance date for onboard refueling vapor recovery compatibility to the date of EVR compliance.	2/11/05 EO
CaRFG Phase 3 amendments: The amendments correcting errors and streamlining requirements for	11/18/04
compliance and enforcement of CaRFG Phase 3 regulations from 1999.	
Clean diesel fuel for harbor craft and intrastate locomotives: The regulation requires harbor craft and	11/18/04
locomotives operating solely within California to use clean diesel fuel.	3/16/05 EO
Nonvehicular Source, Consumer Product, and Architectural Coating Fee Regulation Amendment: The	11/18/04
amendments to fee regulations to collect supplemental fees when authorized by the Legislature.	11/10/04
Greenhouse gas limits for motor vehicles: The regulation sets the first ever greenhouse gas emission	9/24/04
standards on light and medium duty vehicles starting with the 2009 model year.	8/4/05 EO
Gasoline vapor recovery system equipment defects list: The addition of defects to the VRED list for use by	8/24/04
compliance inspectors.	6/22/05 EO
Unihose gasoline vapor recovery systems: The emergency regulation and an amendment delay the	7/22/04
Childse Gusonne vapor recovery systems. The energency regulation and an amendment delay the	11/24/04 EO
compliance date for unihose installation to the date of dispenser replacement.	
compliance date for unihose installation to the date of dispenser replacement. General Idling Limits for Diesel Trucks: The regulation limits idling of heavy-duty diesel trucks operating	7/22/04
compliance date for unihose installation to the date of dispenser replacement. General Idling Limits for Diesel Trucks: The regulation limits idling of heavy-duty diesel trucks operating in California to five minutes, with exceptions for sleeper cabs.	7/22/04
compliance date for unihose installation to the date of dispenser replacement. General Idling Limits for Diesel Trucks: The regulation limits idling of heavy-duty diesel trucks operating in California to five minutes, with exceptions for sleeper cabs. Consumer Products: The regulation reduces ROG emissions from 15 consumer products categories, prohibit	6/24/04
compliance date for unihose installation to the date of dispenser replacement. General Idling Limits for Diesel Trucks: The regulation limits idling of heavy-duty diesel trucks operating in California to five minutes, with exceptions for sleeper cabs. Consumer Products: The regulation reduces ROG emissions from 15 consumer products categories, prohibit the use of 3 toxic compounds in consumer products, ban the use of PDCB in certain products, allow for the	6/24/04
compliance date for unihose installation to the date of dispenser replacement. General Idling Limits for Diesel Trucks: The regulation limits idling of heavy-duty diesel trucks operating in California to five minutes, with exceptions for sleeper cabs. Consumer Products: The regulation reduces ROG emissions from 15 consumer products categories, prohibit the use of 3 toxic compounds in consumer products, ban the use of PDCB in certain products, allow for the use of Alternative Control Plans, and revise Test Method 310.	
 compliance date for unihose installation to the date of dispenser replacement. General Idling Limits for Diesel Trucks: The regulation limits idling of heavy-duty diesel trucks operating in California to five minutes, with exceptions for sleeper cabs. Consumer Products: The regulation reduces ROG emissions from 15 consumer products categories, prohibit the use of 3 toxic compounds in consumer products, ban the use of PDCB in certain products, allow for the use of Alternative Control Plans, and revise Test Method 310. Urban bus engines/fleet rule for transit agencies: The amendments allow for the purchase of hybrid diesel 	6/24/04 5/6/05 EO
 compliance date for unihose installation to the date of dispenser replacement. General Idling Limits for Diesel Trucks: The regulation limits idling of heavy-duty diesel trucks operating in California to five minutes, with exceptions for sleeper cabs. Consumer Products: The regulation reduces ROG emissions from 15 consumer products categories, prohibit the use of 3 toxic compounds in consumer products, ban the use of PDCB in certain products, allow for the use of Alternative Control Plans, and revise Test Method 310. Urban bus engines/fleet rule for transit agencies: The amendments allow for the purchase of hybrid diesel buses and revise the zero emission bus demonstration and purchase timelines. 	6/24/04
 compliance date for unihose installation to the date of dispenser replacement. General Idling Limits for Diesel Trucks: The regulation limits idling of heavy-duty diesel trucks operating in California to five minutes, with exceptions for sleeper cabs. Consumer Products: The regulation reduces ROG emissions from 15 consumer products categories, prohibit the use of 3 toxic compounds in consumer products, ban the use of PDCB in certain products, allow for the use of Alternative Control Plans, and revise Test Method 310. Urban bus engines/fleet rule for transit agencies: The amendments allow for the purchase of hybrid diesel buses and revise the zero emission bus demonstration and purchase timelines. Engine Manufacturer Diagnostics: The regulation would require model year 2007 and later heavy duty 	6/24/04 5/6/05 EO 6/24/04
 compliance date for unihose installation to the date of dispenser replacement. General Idling Limits for Diesel Trucks: The regulation limits idling of heavy-duty diesel trucks operating in California to five minutes, with exceptions for sleeper cabs. Consumer Products: The regulation reduces ROG emissions from 15 consumer products categories, prohibit the use of 3 toxic compounds in consumer products, ban the use of PDCB in certain products, allow for the use of Alternative Control Plans, and revise Test Method 310. Urban bus engines/fleet rule for transit agencies: The amendments allow for the purchase of hybrid diesel buses and revise the zero emission bus demonstration and purchase timelines. 	6/24/04 5/6/05 EO
 compliance date for unihose installation to the date of dispenser replacement. General Idling Limits for Diesel Trucks: The regulation limits idling of heavy-duty diesel trucks operating in California to five minutes, with exceptions for sleeper cabs. Consumer Products: The regulation reduces ROG emissions from 15 consumer products categories, prohibit the use of 3 toxic compounds in consumer products, ban the use of PDCB in certain products, allow for the use of Alternative Control Plans, and revise Test Method 310. Urban bus engines/fleet rule for transit agencies: The amendments allow for the purchase of hybrid diesel buses and revise the zero emission bus demonstration and purchase timelines. Engine Manufacturer Diagnostics: The regulation would require model year 2007 and later heavy duty truck engines to be equipped with engine diagnostic systems to detect malfunctions of the emission control 	6/24/04 5/6/05 EO 6/24/04
 compliance date for unihose installation to the date of dispenser replacement. General Idling Limits for Diesel Trucks: The regulation limits idling of heavy-duty diesel trucks operating in California to five minutes, with exceptions for sleeper cabs. Consumer Products: The regulation reduces ROG emissions from 15 consumer products categories, prohibit the use of 3 toxic compounds in consumer products, ban the use of PDCB in certain products, allow for the use of Alternative Control Plans, and revise Test Method 310. Urban bus engines/fleet rule for transit agencies: The amendments allow for the purchase of hybrid diesel buses and revise the zero emission bus demonstration and purchase timelines. Engine Manufacturer Diagnostics: The regulation would require model year 2007 and later heavy duty truck engines to be equipped with engine diagnostic systems to detect malfunctions of the emission control system. 	6/24/04 5/6/05 EO 6/24/04 5/20/04
 compliance date for unihose installation to the date of dispenser replacement. General Idling Limits for Diesel Trucks: The regulation limits idling of heavy-duty diesel trucks operating in California to five minutes, with exceptions for sleeper cabs. Consumer Products: The regulation reduces ROG emissions from 15 consumer products categories, prohibit the use of 3 toxic compounds in consumer products, ban the use of PDCB in certain products, allow for the use of Alternative Control Plans, and revise Test Method 310. Urban bus engines/fleet rule for transit agencies: The amendments allow for the purchase of hybrid diesel buses and revise the zero emission bus demonstration and purchase timelines. Engine Manufacturer Diagnostics: The regulation would require model year 2007 and later heavy duty truck engines to be equipped with engine diagnostic systems to detect malfunctions of the emission control system. Chip Reflash: The voluntary program and a backstop regulation reduce heavy duty truck NOx emissions 	6/24/04 5/6/05 EO 6/24/04 5/20/04 3/25/04
 compliance date for unihose installation to the date of dispenser replacement. General Idling Limits for Diesel Trucks: The regulation limits idling of heavy-duty diesel trucks operating in California to five minutes, with exceptions for sleeper cabs. Consumer Products: The regulation reduces ROG emissions from 15 consumer products categories, prohibit the use of 3 toxic compounds in consumer products, ban the use of PDCB in certain products, allow for the use of Alternative Control Plans, and revise Test Method 310. Urban bus engines/fleet rule for transit agencies: The amendments allow for the purchase of hybrid diesel buses and revise the zero emission bus demonstration and purchase timelines. Engine Manufacturer Diagnostics: The regulation would require model year 2007 and later heavy duty truck engines to be equipped with engine diagnostic systems to detect malfunctions of the emission control system. Chip Reflash: The voluntary program and a backstop regulation reduce heavy duty truck NOx emissions through the installation of new software in the engine's electronic control module. 	6/24/04 5/6/05 EO 6/24/04 5/20/04 3/25/04 3/21/05 EO
 compliance date for unihose installation to the date of dispenser replacement. General Idling Limits for Diesel Trucks: The regulation limits idling of heavy-duty diesel trucks operating in California to five minutes, with exceptions for sleeper cabs. Consumer Products: The regulation reduces ROG emissions from 15 consumer products categories, prohibit the use of 3 toxic compounds in consumer products, ban the use of PDCB in certain products, allow for the use of Alternative Control Plans, and revise Test Method 310. Urban bus engines/fleet rule for transit agencies: The amendments allow for the purchase of hybrid diesel buses and revise the zero emission bus demonstration and purchase timelines. Engine Manufacturer Diagnostics: The regulation would require model year 2007 and later heavy duty truck engines to be equipped with engine diagnostic systems to detect malfunctions of the emission control system. Chip Reflash: The voluntary program and a backstop regulation reduce heavy duty truck NOx emissions 	6/24/04 5/6/05 EO 6/24/04 5/20/04 3/25/04

Board Action	Hearing Date
Portable Diesel Engine ATCM: The regulation reduces diesel PM emissions from portable engines through a series of emission standards that increase in stringency through 2020.	2/26/04 1/4/05 EO
California motor vehicle service information rule: The amendments allow for the purchase of heavy duty engine emission-related service information and diagnostic tools by independent service facilities and aftermarket parts manufacturers.	1/22/04 5/20/04
Transportation Refrigeration Unit ATCM: The regulation reduces diesel PM emissions from transport refrigeration units by establishing emission standards and facility reporting requirements to streamline inspections.	12/11/03 2/26/04 11/10/04 EO
Diesel engine verification procedures: The amendments reduced warranty coverage to the engine only, delayed the NOx reduction compliance date to 2007, added requirements for proof-of-concept testing for new technology, and harmonized durability requirements with those of U.S. EPA.	12/11/03 2/26/04 10/17/04
Chip Reflash: The voluntary program and a backstop regulation reduce heavy duty truck NOx emissions through the installation of new software in the engine's electronic control module.	12/11/03 3/27/04 3/21/05 EO
Revised tables of maximum incremental reactivity values: The addition of 102 more chemicals with associated maximum incremental reactivity values to existing regulation allowing these chemicals to be used in aerosol coating formulations.	12/3/03
Stationary Diesel Engines ATCM: The regulation reduces diesel PM emissions from stationary diesel engines through the use of clean fuel, lower emission standards, operational practices.	11/20/03 12/11/03 2/26/2004 9/27/04 EO
Solid waste collection vehicles: The regulation reduces toxic diesel particulate emissions from solid waste collection vehicles by over 80 percent by 2010. This measure is part of ARB's plan to reduce the risk from a wide range of diesel engines throughout California.	9/25/03 5/17/04 EO
Small off-road engines (SORE): The more stringent emission standards for the engines used in lawn and garden and industrial equipment, such as string trimmers, leaf blowers, walk-behind lawn mowers, generators, and lawn tractors.	//20/04 EO
Off-highway recreational vehicles: Changes to riding season restrictions.	7/24/03
Clean diesel fuel: The regulation reduces sulfur levels and set a minimum lubricity standard in diesel fuel used in vehicles and off-road equipment in California, beginning in 2006.	7/24/03 5/28/04 EO
Ozone Transport Mitigation Amendments: The amendments require upwind districts to (1) have the same no-net-increase permitting thresholds as downwind districts, and (2) Implement "all feasible measures."	5/22/03 10/2/03 NOD
Zero emission vehicles: The Updated California's ZEV requirements support the fuel cell car development and expand sales of advanced technology partial ZEVs (like gasoline-electric hybrids) in the near-term, while retaining a role for battery electric vehicles.	3/27/03 12/19/03 EO
Heavy duty gasoline truck standards: Aligned its existing rules with new, lower federal emission standards for gasoline-powered heavy-duty vehicles starting in 2008.	12/12/02 9/23/03 EO
Low emission vehicles II: Minor administrative changes.	12/12/02 9/24/03 EO
Gasoline vapor recovery systems test procedures: The amendments add advanced vapor recovery technology certification and testing standards.	12/12/02 7/1/03 EO 10/21/03 EO
CaRFG Phase 3 amendments: The amendments allow for small residual levels of MTBE in gasoline while MTBE is being phased out and replaced by ethanol.	12/12/02 3/20/03 EO
School bus Idling: The measure requires school bus drivers to turn off the bus or vehicle engine upon arriving at a school and restart it no more than 30 seconds before departure in order to limit children's exposure to toxic diesel particulate exhaust.	12/12/02 5/15/03 EO
California Interim Certification Procedures for 2004 and Subsequent Model Year Hybrid-Electric Vehicles in the Urban Transit Bus and Heavy-Duty Vehicle Classes Regulation Amendment: The amendments allow diesel-path transit agencies to purchase alternate fuel buses with higher NOx limits, establish certification procedures for hybrid buses, and require lower fleet-average PM emission limits.	10/24/02 9/2/03 EO
CaRFG Phase 3 amendments: The amendments delay removal of MTBE from gasoline by one year to 12/31/03.	7/25/02 11/8/02 EO
Diesel retrofit verification procedures, warranty, and in-use compliance requirements : The regulations specify test procedures, warranty, and in-use compliance of diesel engine PM retrofit control devices.	5/16/02 3/28/03 EO
On-board diagnostics for cars: The changes to the On-Board Diagnostic Systems (OBD II) regulation to improve the effectiveness of OBD II systems in detecting motor vehicle emission-related problems.	4/25/02 3/7/03 EO
Voluntary accelerated light duty vehicle retirement regulations: Establishes standards for a voluntary accelerated retirement program.	2/21/02 11/18/02 EO

Board Action	Hearing Date
Residential burning: The measure reduces emissions of toxic air contaminants from outdoor residential waste burning by eliminating the use of burn barrels and the outdoor burning of residential waste materials	2/21/02 12/18/02 EO
other than natural vegetation. California motor vehicle service information rule: The regulation requires light- and medium-duty vehicle	
manufacturers to offer for sale emission-related service information and diagnostic tools to independent service facilities and aftermarket parts manufacturers.	12/13/01 7/31/02 EO
Vapor recovery regulation amendments: The amendments expand the list of specified defects requiring equipment to be removed from service.	11/15/01 9/27/02 EO
Distributed generation guidelines and regulations: The regulations require the permitting by ARB of	11/15/01
distributed generation sources that are exempt from air district permitting and approved guidelines for use by air districts in permitting non-exempt units.	7/23/02 EO
Low emission vehicle regulations (LEV II): The amendments apply PM emission limits to all new gasoline vehicles, extend gasoline PZEV emission limits to all fuel types, and streamline the manufacturer certification process.	11/15/01 8/6/02 EO
Gasoline vapor recovery systems test methods and compliance procedures: The amendments add test	10/25/01
methods for new technology components, streamline test methods for liquid removal equipment, and***.	7/9/02 EO
Heavy-duty diesel trucks: The amendments to emissions standards harmonize with EPA regulations for 2007 and subsequent model year new heavy-duty diesel engines.	10/25/01
Automotive coatings: The Air Toxic Control Measure which prohibits the sale and use in California of automotive coatings containing hexavalent chromium or cadmium.	9/20/01 9/2/02 EO
Inboard and sterndrive marine engines: The lower emission standards for 2003 and subsequent model year	7/26/01
inboard and sterndrive gasoline-powered engines in recreational marine vessels.	6/6/02 EO
Asbestos from construction, grading, quarrying, and surface mining: The Airborne Toxic Control	
Measure for construction, grading, quarrying, and surface mining operations requiring dust mitigation for	7/26/01
construction and grading operations, road construction and maintenance activities, and quarries and surface mines to minimize emissions of asbestos-laden dust.	6/7/02 EO
Zero emission vehicle infrastructure and standardization of electric vehicle charging equipment: The	C /00 /01
amendments to the ZEV regulation alter the method of quantifying production volumes at joint-owned	6/28/01 5/10/02 EO
facilities and to add specifications for standardized charging equipment.	J/10/02 EO
Pollutant transport designation: The amendments add two transport couples to the list of air basins in which upwind areas are required to permit thresholds no less stringent than those in downwind areas.	4/26/01
Zero emission vehicle regulation amendments: The amendments reduce the numbers of ZEVs required in	1/25/01
future years, add a PZEV category and grant partial ZEV credit, modify the ZEV range credit, allow hybrid-	12/7/01 EO
electric vehicles partial ZEV credit, grant ZEV credit to advanced technology vehicles, and grant partial ZEV	4/12/02 EO
credit for several other minor new programs. Heavy duty diesel engines supplemental test procedures: The amendments extend "Not-To-Exceed" and	
EURO III supplemental test procedure requirements through 2007 when federal requirements will include these tests.	12/7/00
Light and medium duty low emission vehicle alignment with federal standards: The amendments require	12/7/00
light and medium duty vehicles sold in California to meet the more restrictive of state or federal emission standards.	12/7/00 12/27/00 EO
Exhaust emission standards for heavy duty gas engines: The amendments establish 2005 emission limits	12/7/00
for heavy duty gas engines that are equivalent to federal limits. CaRFG Phase 3 amendments: The amendments regulate the replacement of MTBE in gasoline with ethanol.	12/27/00 EO 11/16/00
	4/25/01 EO
CaRFG Phase 3 test methods: The amendments to gasoline test procedures quantify the olefin content and	11/16/00
gasoline distillation temperatures.	7/11/01 EO 8/28/01 EO
Antiperspirant and deodorant regulations: The amendments relax a 0% VOC limit to 40% VOC limit for aerosol antiperspirants.	10/26/00
Diesel risk reduction plan: The plan to reduce toxic particulate from diesel engines through retrofits on existing engines, tighter standards for new engines, and cleaner diesel fuel.	9/28/00
Conditional rice straw burning regulations: The regulations limit rice straw burning to fields with demonstrated disease rates reducing production by more than 5 percent.	9/28/00
Asbestos from unpaved roads: Tightened an existing Air Toxic Control Measure to prohibit the use of rock containing more than 0.25% asbestos on unsurfaced roads.	7/20/00
Aerosol Coatings: The amendments replace mass-based VOC limits with reactivity-based limits, add a table of Maximum Incremental Reactivity values, add limits for polyolefin adhesion promoters, prohibit use of	6/22/00 5/1/01 EO
certain toxic solvents, and make other minor changes. Consumer products aerosol adhesives: The amendments delete a 25% VOC limit by 2002, add new VOC limits for six categories of adhesives, prohibit the use of toxic solvents, and add new labeling and reporting	5/25/00
requirements.	3/14/01 EO

Automotive care products: The Air Toxic Control Measure eliminate use of perchlorochylene, methyles, 427.00 Enhanced vapor recovery: The automotive products such as brake cleaners and degreasers. 522.01 EO Enhanced vapor recovery: The amendments require the addition of components to reduce spills and 522.00 EO Agricultural burning smoke management: The amendments add marginal burn day designations, require 323.00 Agricultural burning smoke management: The amendments add marginal burn day designations, require 323.00 Agricultural burning smoke management: The amendments add marginal burn day designations, require 323.00 Part at site in the second structure of the analysis on structure and engine power-specific mension busis in future years. 323.00 Sinall Off-Road (diese) Equipment (SORE): The amendments conform with new federal requirements for more structure emission busis in future years. 128.00 CaRFG Phase 3 MTBE phalo out: The regulations enable refiners to produce gasoline without MTBE with 616.00 EO Domestrik production requiring the two products applications in mission limits for 1 5 upgriss of comming in 2001. 72.239 Dirat transit Dires regulation controls emissions from spark-ignition marine engines, specifically, 2012. 72.299 Dirat transit buses: The amendments rescinding requirement for wintertime oxygenate in gasoline. 72.299 Care The regulation controls	Board Action	Hearing Date
Alboride, and trichforcethylene in automotive products such as brake cleaners and degressies. 22801 EO Enhanced vapor recovery engrency regulations: A four-veal term for equipment certifications. 52201 EO Enhanced vapor recovery: The amendments require the addition of components to reduce spills and gradinal term in the addition of components to reduce spills and provide term in the addition of components to reduce spills and gradinal term in the addition of components to reduce spills and a report recovery systems, and continuously monitor system operation and report recovery recovery systems, and continuously monitor system operation of the adverage provember of the leaverage NOX emission limits. PM retrofits, lower sulfur fuel use, and purchase of the provember of the environment terms in this, and for the averaging, banking, and frading of emissions transmost SORE manufacturers. 1/27:00 Small Off-Road (dicsel) Equipment (SORE): The amendments conform with new federal requirements for sum ong SORE manufacturers. 1/28:00 Starker Phase out: The regulations enable refiners to produce gasoline without MTBE while discussion limits for 15 categories of consumer products. 1/28:00 Operatible fuel exercise ATTBE phase out: The regulation and lest methods. 6/24:99 7/20:10 Claren text as tricks attains rescinding requirement applicable to SCAB in 1994-1995, notifying the formula for triggering requirements rescinding requirements applicable to SCAB in 1994-1995, 1/22:09 6/24:99 Claren text as tricks attains and requirements allowing the Executive Officer to make adjustments to adjusthe requirements of wintertime oxygenate in gasoline vap	Automotive care products: The Air Toxic Control Measure eliminate use of perchloroethylene, methylene	
Enhanced vapor recovery: mergency regulation: A four-year term for equipment certifications. 522.01 EO Enhanced vapor recovery: The amendments require the addition of components to reduce spills and cakage, adapt to onboard vapor recovery: systems, and continuously monitor system operation and report v25.01 EO 323.00 Agricultural burning smoke management: The amendments add marginal burn day designations, require tall system authorizations by districts, and smoke management plans for larger prescribed burn projects. 323.00 Probat transit buses: The public transit bus fleet rule and emissions standards for new urban buses that nandates a lower fleet-average NOX emission limits, and for the averaging, banking, and trading of emissions mong SORE manufacturers. 322.00 CaRFG Phase 3 MTBE phase out: The regulations enable refiners to produce gasoline without MTBE while 616:00 EO 128.00 Cargories and tighens emission limits, and for the averaging, banking, and trading of emissions mong SORE manufacturers. 1028.99 Portable fuel cans: The regulation requiring that new portable fuel containers, used to refuel lawn and gruterraft. 92.399 Portable fuel cans: The regulation courting in durit methods. 62.499 Reformulated gasoline oxygenate: The amendments rescind the requirement for wintertime oxygenate in asolms required to provide clean fuels. 62.499 Casoline xapor recovery: The amendments rescind the requirement for wintertime oxygenate in asolms of methors, and andrequiring the statewide labeling or pumps dispensing asoline engine	chloride, and trichloroethylene in automotive products such as brake cleaners and degreasers.	2/28/01 EO
 cakage, adapt to onboard vapor recovery systems, and continuously monitor system operation and report yzstori Eog agriopment leaks immediately. Agricultural burning smoke management: The amendments add marginal burn day designations, require daysepecific burn authorizations by districts, and smoke management plans for larger prescribed burn troigets. Phan transit buses: The public transit bus fleet rule and emissions standards for new urban buses that pacified percentages of zero emission busins in future years. small Off-Road (dieset) Equipment (SORE): The amendments conform with new federal requirements for ower and engine power-specific emission limits on alfor the averaging, banking, and trading of emissions or reserving the emissions benchist of Phase 2 cleaner burning gasoline. CaRFG Phase 3 MTBE phase out: The regulation enable refiners to produce gasoline without MTBE while 616/00 EO consumer products - mid-term measures II: The regulation which adds emission limits for 2 new atogories and ightens emission limits of 12 categories of consumer products. Portable fuel cans: The regulation requiring that new portable fuel containers, used to refuel lawn and garden 92/33/99 Portable fuel cans: The amendments rescinding requirements applicable to SCAB in 1994-11995, nodflying the formula for triggering requirements, and allowing the Executive Officer to make adjustments in asoline apprecing requirements, and allowing the Executive Officer to make adjustments in 22/409 Reformulated gasoline oxygenate: The amendments rescind the requirement for wintertime oxygenate in asoline and personal watercraft. Marine pleasureraft: The regulation controls emissions from spark-ignition marine engines, specifically, 12/10/98 Ordabard marine engines and personal watercraft. Portabard marine engines and personal watercraft. Portabard	Enhanced vapor recovery emergency regulation: A four-year term for equipment certifications.	5/22/01 EO
 catage, adapt to onboart vapor recovery systems, and commoduly monitor system operation and report gericultural burning smoke management. The amendments add marginal burn day designations, require the projects. digricultural burning smoke management [and and marginal burn day designations, require projects. digricultural burning smoke management [and marginal burn day designations, require projects. digricultural burning smoke management [and marginal burn day designations, require projects. digricultural burning smoke management [and marginal burn day designations, require mandates a lower fleet-average NO semission limit, PM retrofits, lower sulfur fuel use, and purchase of prefired pre-remission been in future years. digricultural burning south manufactures. carRef Phase 3 MTBE phase out: The regulations enable refiners to produce gasoline without MTBE while digtors and lightes entission limits of Phase 2 cleaner burning gasoline. carRef Phase 3 MTBE phase out: The regulation which adds emission limits for 2 new ategories and lightes entission limits of 2 factegories of consumer products. for addition and a stervice stations: The amendments rescinding requirements applicable to SCAB in 1994-11995, notdriving the formula for triggering requirements, and allowing the Executive Office to make adjustments to asoline solprerecover; The amendments rescinding requirement for wintertime oxygenate in asoline solprerecover; The amendments rescind the requirement for wintertime oxygenate in asoline solpres and personal watercraft. digting the statison and requiring the statiwoid helded NSPS and NOO rook crusters, equire SCR emission limits and onstore; lerginations from spark-ignition marine engines, specifically, uthoard marine engines and personal watercraft. digting the statison operation and the exert of the amendment secting for diving equipment operating in OCS areas and e		3/23/00
equipment leaks immediately. 3/23/00 lay-specific burn authorizations by districts, and smoke management plans for larger prescribed burn rojects. 3/23/00 Drban transit buses: The public transit bus fleet rule and emissions standards for new urban buses that mandates a lower fleet-average NOs emission limit. PM retrofits, lower sulfur fuel use, and purchase of pecified percentages of zero emission buses in future years. 1/27/00 Signal Off-Road (diesel) Equipment (SORE): The amendments conform with new federal requirements for over and engine power-specific emission limits, and for the averaging, banking, and trading of emissions imong SORE manufacturers. 1/28/00 CaRKG Phase 3 MTBE phase out: The regulations enable refiners to produce gasoline without MTBE while reserving the emission limits for 15 categories of consumer products. 1/28/00 Orsumer products – mid-term measures II: The regulation which adds emission limits for 2 new ategories and tightens envices tations: The amendments rescinding requirements, subclication to activing that we portable fuel containers, used to refuel lawa and garden equipment, motorcycles, and watercraft, be spill-proof beginning in 2001. 6/24/99 Casaline vapor recovery: The amendments rescinding requirements applicable to SCAB in 1994-1995, modifying the formula for triggering requirements rescinding requirement for wintertime oxygenate in gasoline sold in the Lake Taboe Air Basin and requiring the statewide labeling of pumps dispensing gasoline ontating MTBE. 6/24/99 Marine pleasurecraft: The regulation controls emissions from spark-ignititon marine engines, specifically, 2/17/00 EO		
Jay-specific burn authorizations by districts, and smoke management pfans for larger prescribed burn projects. 322,001 20,001 20,0		1725/01 EO
Jay-Specific burn autorizations by districts, and smoke management plans for larger prescribed hum 1/22.01 EO Jrban transit buses: The public transit bus fleet rule and emissions standards for new urban buses that nandates a lower Rect-average NOs emission limit, PM retrofits, lower sulfur fuel use, and purchase of pecified percentages of zero emission buses in future years. 1/22.00 EO Signal Off-Road (diesel) Equipment (SORE): The amendments conform with new federal requirements for ower and engine power-specific emission limits, and for the averaging, banking, and trading of emissions mong SORE manufacturers. 1/28.00 CaRKG Phase 3 MITBE phase out: The regulations enable refiners to produce gasoline without MTBE while reserving the emissions benefits of Phase 2 cleaner burning gasoline. 1/28.00 Consumer products - mid-term measures II: The regulation which adds emission limits for 2 new atagories and tightens envices ations: The amendments rescinding requirements, pilcable to SCAB in 1994-1995. 1/22.99 Clean fuels at service stations: The amendments rescinding requirements applicable to SCAB in 1994-1995. 7/22.99 Roformulated gasoline oxygenate: The amendments rescinding requirements provide clean fuels. 624.99 Casoline vapor recovery: The amendments certification and test methods. 624.99 Roformulated gasoline: oxygenate: The aregulation sets standards for voluntary tortarium (MTEE). 1/21.098 Outantar accelerated light duty vehicle retirement: The regulation sets standards for voluntary tortarium (MEE). <td< td=""><td></td><td>3/23/00</td></td<>		3/23/00
Propertion transit buses: The public transit bus fleet rule and emissions standards for new urban buses that anadates a lower fleet-average NOX emission limit, PM retrofits, lower sulfur fuel use, and purchase of pecified percentages of zero emission busiss in future years. 1/27/00 Simal Off-Road (diesel) Equipment (SORE): The amendments conform with new federal requirements for ower and engine power-specific emission limits, and for the averaging, banking, and trading of emissions inong SORE manufacturers. 1/28/00 CaRFG Phase 3 MTBE phase out: The regulations enable refiners to produce gasoline without MTBE while ategories and tightens emissions lomitis for 15 categories of consumer products. 1/28/00 Consumer products - mid-term measures II: The regulation which adds emission limits for 2 new ategories and tightens emissions leming in 2001. 1/28/00 Clean fuels at service stations: The amendments rescinding requirements applicable to SCAB in 1994-1995, nodifying the formula for riggering requirements, and allowing the Executive Officer to make adjustments to assoline vapor recovery: The amendments rescind the requirement for wintertime oxygenate in gasoline vapor recovery: The amendments rescind the requirement for wintertime oxygenate in gasoline oxygenate: The regulation controls emissions from spark-ignition marine engines, specifically, 1/2/108 1/2/108 Valuboard marine engines and personal watercraft. 6/24/99 1/2/108 Voluntary accelerated tight duty vehicle retirement: The regulation sets standards for voluntary toccelerated retirement program. 1/2/108 Dri-road motorycyles: Amendmedo n-road motorycyle regulations, to lower th		
anadates a lower fleet-average NOX emission limit, PM retrofits, lower sulfur fuel use, and purchase of pecified percentages of zero emission buses in future years. 222400 Small Off-Road (diese) Equipment (SORE): The amendments conform with new federal requirements for over and engine power-specific emission limits, and for the averaging, banking, and trading of emissions conform with new federal requirements for another the memory of the set o		
pecified percentages of zero emission buses in future years. 11/22/00 E0 Small Off-Road (diese) Equipment (SORE): The amendments conform with new federal requirements for over and engine power-specific emission limits and for the averaging, banking, and trading of emissions 1/28/00 CaRFG Phase 3 MTBE phase out: The regulations cnable refiners to produce gasoline without MTBE while 1/28/09 CarRG Phase 3 MTBE phase out: The regulations cnable refiners to produce gasoline without MTBE while 1/28/09 Consumer products - mid-term measures II: The regulation which adds emission limits for 2 new 9/23/99 Portable fuel cans: The regulation requiring that new portable fuel containers, used to refuel lawn and garden 9/23/99 Portable fuel cans: The amendments rescinding requirements applicable to SCAB in 1994-1995 7/22/99 Reformulated gasoline oxygenate: The amendments rescind the requirement of wintertime oxygenate in agaoline soil in the Lake Taboe Air Basin and requiring the statewide labeling of pumps dispensing gasoline 6/24/99 Reformulated gasoline oxygenate: The amendments rescind the requirement for voluntary inceleration ORV-designated areas. 1/2/1098 Durboard marine engines and personal watercraft. 6/24/99 Voluntary accelerated light duty vehicle retirement: The regulation narine engines, specifically, ult/100 E0 1/2/1098 OPT-bigiway recreational vehicles and engines: The amendments sculud on non-complying vehicles to o		
Solution 529/01 EO Small Off-Road (diese) Equipment (SORE): The amendments conform with new federal requirements for ower and engine power-specific emission limits, and for the averaging, banking, and trading of emissions mong SORE manufacturers. 1/28/00 CaRFG Phase 3 MTBE phase out: The regulations enable refiners to produce gasoline without MTBE while of 16/00 EO 1/28/00 Consumer products - mid-term measures II: The regulation which adds emission limits for 2 new ategories and tightens emission limits for 15 categories of consumer products. 10/28/99 Portable fuel containers, used to refuel lawn and garden protects multice ans: The argumentents rescinding requirements applicable to SCAB in 1994-1995, modifying the formula for triggering requirements, and allowing the Executive Officer to make adjustments to assoline vapor recovery: The amendments rescind the requirement for wintertime oxygenate in gasoline sold in the Lake Tahoe Air Basin and requiring the statewide labeling of pumps dispensing gasoline forthal mark gasoline oxygenate: The amendments rescind the requirement for wintertime oxygenate in gasoline sold in the Lake Tahoe Air Basin and requiring the statewide labeling of pumps dispensing gasoline forthal mark engines and personal watercraft. 12/10/8 Volumary accelerated light duty vehicle retirement: The regulation sets standards for voluntary ceclerated retirement program. 12/10/8 Orbids equipment registration program (PERP): The amendments sculde non-dredging equipment or eartin seasons and in certain QRV-designet dareas. 12/10/98 Orbids equipment registretinton program (PERP): The amendment seculds Sw propene		
Small Off-Road (dised) Equipment (SORE): The amendments conform with new federal requirements for user and engine power-specific emission limits, and for the averaging, banking, and trading of emissions in the second state of the averaging banking, and trading of emissions in the second state of the averaging banking, and trading of emissions in the second state of the averaging banking, and trading of emissions in the second state of the averaging banking, and trading of emissions in the second state of the averaging banking, and trading of emissions in the second state of the second state of the averaging banking and the averaveraging banking and the averaging banking and the av	specified percentages of zero emission buses in future years.	
ower and engine power-specific emission limits, and for the averaging, banking, and trading of emissions 1/28/00 nong SORE manufacturers. 1/20/99 crafted Phace 3 MTBE phase out: The regulation enable refiners to produce gasoline without MTBE while 6/16/00 EO Consumer products – mid-term measures II: The regulation which adds emission limits for 2 new 10/28/99 Portable fuel cans: The regulation requiring that new portable fuel containers, used to refuel lawn and garden 7/6/00 EO Clean fuels a service stations: The amendments rescinding requirements applicable to SCAB in 1994-1995. 7/6/00 EO nodifying the formula for triggering requirements, and allowing the Executive Officer to make adjustments to service stations required to provide clean fuels. 6/24/99 Reformulated gasoline oxygenate: The amendments rescind the requirement for wintertime oxygenate in agoin esold in the Lake Tabea Air Basin and requiring the statewide labeling of pumps dispensing gasoline 6/24/99 Voluntary accelerated light duty vehicle retirement: The regulation sets standards for voluntary 1/21/098 10/22/99 EO 1/21/098 1/21/098 0.022/99 EO	Small Off-Road (diesel) Fauinment (SORF): The amendments conform with new federal requirements for	J/29/01 LO
among SORE anotic turers. 129/99 CARFC Phase out: The regulations enable refiners to produce gasoline without MTBE while 6/16/00 EO Ornsumer products – mid-term measures II: The regulation which adds emission limits for 2 new attegories and tightens emission limits for 15 categories of consumer products. 10/28/99 Outside fuel cans: The regulation requiring that new portable fuel containers, used to refuel lawn and garden 9/23/99 Ortable fuel cans: The regulation requiring that new portable fuel containers, used to refuel lawn and garden 9/23/99 Ortable fuel cans: The regulation requiring that new portable fuel containers, used to refuel lawn and garden 9/23/99 The state service stations: The amendments rescinding requirements applicable to SCAB in 1994-1995, 7/22/99 Reformulated gasoline oxygenate: The amendments rescind the requirement for wintertime oxygenate in gasoline oxygenate: The amendments rescind the requirement for wintertime oxygenate in gasoline oxygenate: The amendments rescind the requirement for wintertime oxygenate in gasoline on the take Tabe Air Basin and requiring the statewide labeling of pumps dispensing gasoline 6/24/99 Valuboard marine engines and personal watercraft. 12/10/98 12/10/98 Orbinating MTBE. 12/10/98 10/22/99 EO 10/22/99 EO Ontrain engines and reginers: The amendments scillation statadards for voluntary theides and engineers: The amendments incloue no-dredging equipme		1/28/00
CaRFG Phase 3 MTRE phase out: The regulations enable erfiners to produce gasoline without MTBE while 12.9/99 reserving the emissions benefits of Phase 2 cleare torming gasoline. 6/16/00 EO Consumer products – mid-term measures II: The regulation which adds emission limits for 2 new 10/28.99 Portable fuel cans: The regulation requirem portable fuel containers, used to refuel lawn and garden 9/23.99 Optrable fuel cans: The regulation requirements, and allowing the Executive Officer to make adjustments to he numbers of service stations required to provide clean fuels. 6/24.99 Casoline vapor recovery: The amendments rescind the requirement for wintertime oxygenate in gasoline oxygenate: The amendments rescind the requirement for wintertime oxygenate in gasoline oxygenate: The amendments rescind the requirement for wintertime oxygenate in gasoline oxygenate: The regulation controls emissions from spark-ignition marine engines, specifically, 11/11/98 12/11/98 Valurine pleasurecraft: The regulation controls emissions from spark-ignition marine engines, specifically, 12/11/98 12/10/98 Orthighway recreational vehicles and engines: The amendments allow non-complying vehicles to operate to retain seasons and in certain ORV-designated areas. 10/22/99 EO Orthighway recreational whicles and engines: The amendments exclude non-dredging equipment operating in OCS areas, equire SCR emission limits for gasoline engines, and relieve certain retrofitted engines from periodic source esting. 12/10/98 Ortable Gupiment registration program (PER		1/20/00
reserving the emissions benefits of Phase 2 cleaner burning gasoline. 6/16/00 EO Consumer products – mid-term measures II: The regulation which adds emission limits for 2 new 10/28/99 Portable fuel cans: The regulation requiring that new portable fuel containers, used to refuel lawn and garden 9/23/39 Portable fuel cans: The regulation which adds emission limits for 2 new 10/28/99 Portable fuel cans: The regulation requiring that new portable fuel containers, used to refuel lawn and garden 9/23/39 Ondifying the domaward of the spiill-proof beginning in 2001. 7/26/00 EO Clean fuels at service stations: The amendments rescinding requirements applicable to SCAB in 1994-1995, nondifying the amendments certification and test methods. 6/24/99 Reformulated gasoline oxygenate: The amendments rescind the requirement for wintertime oxygenate in gasoline sold in the Lake Tahoe Air Basin and requiring the statewide labeling of pumps dispensing gasoline 6/24/99 Voluntary accelerated light duty vehicle retirement: The regulation sets standards for voluntary cocelerated retirement program. 11/11/98 Dif-highway recreational vehicles and engines: The amendments allow non-complying vehicles to operating in OCS areas, and equipment emission fibres from dredging equipment operating in OCS areas and equipment emission offsets from dredging equipment operating in OCS areas and equipment emission fibres from dredging equipment operating in OCS areas and equipment ensecting the X-beignment ensiston standards. 12/10/98 Owrad	CaRCC Phase 3 MTRF phase out: The regulations enable refiners to produce gasoline without MTRF while	12/9/99
Consumer products – mid-term measures II: The regulation which adds emission limits for 2 new aregories and tightens emission limits for 15 categories of consumer products. 10/28/99 Portable fuel cans: The regulation requiring that new portable fuel containers, used to refuel lawn and garden grazing and watercraft, be spill-proof beginning in 2001. 9/23.399 Cans fuels at service stations: The amendments rescinding requirements applicable to SCAB in 1994-1995, codifying the formula for triggering requirements, and allowing the Executive Officer to make adjustments to react the amendments rescind the requirement for wintertime oxygenate in gasoline vapor recovery: The amendments rescind the requirement for wintertime oxygenate in the mendments rescind the requirement for wintertime oxygenate in gasoline sold in the Lake Tahoe Air Basin and requiring the statewide labeling of pumps dispensing gasoline for 21/10/88 6/24/99 Marine pleasurecraft: The regulation controls emissions from spark-ignition marine engines, specifically, ulticate mend porgram. 10/22/99 EO Off-highway recreational vehicles and engines: The amendments exclude non-complying vehicles to operate neission limits for gasoline engines, and relieve certain retrofitted engine sfrom periodic source esting. 12/10/98 Oratable equipment registration program (PERP): The amendment rescinds 5% propene limit and extending day of water of a maxing and on the rescind the RVP exemption for fuel with 10% ethanol and allow for oxygen contents up to 3.7% if the Predictive Model weighted emission standards for most excel acrosol cource esting. 12/10/98 Oratable equipment registration program (PERP): The amendment rescinds 5% propene		
ategories and tightens emission limits for 15 categories of consumer products. 10/20/97 Portable fuel cans: The regulation requiring that new portable fuel containers, used to refuel lawn and garden years and allowing the Executive Officer to make adjustments to triggering requirements, and allowing the Executive Officer to make adjustments to for a service stations: required to provide clean fuels. 9/23/99 Casoline vapor recovery: The amendments rescind the requirements for wintertime oxygenate in gasoline sold in the Lake Tahoe Air Basin and requiring the statewide labeling of pumps dispensing gasoline ortaning MTBE. 6/24/99 Valuational marine engines and personal watercraft. 6/24/99 Voluntary accelerated light duty vehicle retirement: The regulation sets standards for voluntary accelerated light duty vehicle retirement: The regulations to lower the tailpipe emission standards for 21/10/98 12/10/98 Ord and Nox. 12/10/98 12/20/99 EO On-road motorcycles: Amended on-road motorcycle regulations, to lower the tailpipe emission standards for 22/99 EO 12/10/98 Or and Nox. 12/10/98 12/10/98 Cortable equipment registration program (PERP): The amendments exclude non-dredging equipment periodic source esting. 12/10/98 Cortable equipment registration program (PERP): The amendment seclude non-dredging equipment periodic source esting. 12/10/98 Cortable equipment registration program (PERP): The amendment seclude non-dredging equipment peroducts: The amendments rescind the RVP exemp	Consumer products – mid-term measures II: The regulation which adds emission limits for 2 new	
Portable fuel cans: The regulation requiring that new portable fuel containers, used to refuel lawn and garden 9/23/99 orguipment, motorcycles, and watercraft, be spill-proof beginning in 2001. 7/6/00 E0 Clean fuels at service stations: The amendments rescinding requirements applicable to SCAB in 1994-1995, nodifying the formula for triggering requirements, and allowing the Executive Officer to make adjustments to revice stations required to provide clean fuels. 6/24/99 Reformulated gasoline vapor recovery: The amendments certification and test methods. 6/24/99 Reformulated gasoline oxygenate: The amendments rescind the requirement for wintertime oxygenate in gasoline sold in the Lake Tahoe Air Basin and requiring the statewide labeling of pumps dispensing gasoline for (21/10/0 EO) 12/11/98 Marine pleasurecraft: The regulation controls emissions from spark-ignition marine engines, specifically, outboard marine engines and personal watercraft. 12/11/98 Voluntary accelerated light duty vehicle retirement: The regulation sets standards for voluntary accelerated network with the tail program. 12/10/98 On-road motorcycles: Amended on-road motorcycle regulations, include NSPS Part OO rock crushers, equire SCR emission limits for gasoline engines, and relieve certain retrofitted engines from periodic source esting. 12/10/98 Liquid petroleum gas motor fuel specifications: The amendment rescinds 5% propene limit and extending to vapor rescue VOC (LVP-VOC) constituents, and to exempt LVP-VOC from VOC content limits or consumer products: The amendments extend the 1999 VOC compliance		10/28/99
squipment, motorcycles, and watercraft, be spill-proof beginning in 2001. 7/6/00 EO Clean fuels at service stations: The amendments rescinding requirements applicable to SCAB in 1994-1995, notifying the formula for triggering requirements, and allowing the Executive Officer to make adjustments to the numbers of service stations required to provide clean fuels. 7/2/99 Gasoline vapor recovery: The amendments certification and test methods. 6/24/99 Reformulated gasoline oxygenate: The amendments rescind the requirement for wintertime oxygenate in gasoline sold in the Lake Tahoe Air Basin and requiring the statewide labeling of pumps dispensing gasoline ontaining MTBE. 6/24/99 Valuary accelerated light duty vehicle retirement: The regulation sets standards for voluntary incertation and vehicles and engines: The amendments allow non-complying vehicles to operate n certain oRV-designated areas. 1/2/10/98 Dn-road motorcycles: Amended on-road motorcycle regulations, to lower the tailpipe emission standards for volver esting. 1/2/10/98 Orthelight of yasoline emission offsets from dredging equipment operating in OCS areas and equipment emitting hazardous pollutants, include NSPS Part OOO rock crushers, equire SCR emission limits for gasoline emission. The amendment secrifications on texceed original standards. 1/2/10/98 Consumer products: The amendments exicli the RVP exemption for fuel with 10% ethanol and allow or oxygen contents up to 3.7% if the Predictive Model weighted emission ston tot exceed original standards. 1/2/11/98 Consumer products: The amendments exicli the RVP OC co	Portable fuel cans: The regulation requiring that new portable fuel containers, used to refuel lawn and garden	9/23/99
Chean fuels at service stations: The amendments rescinding requirements applicable to SCAB in 1994-1995, modifying the formula for triggering requirements, and allowing the Executive Officer to make adjustments to he numbers of service stations: required to provide clean fuels. 7/22/99 Gasoline vapor recovery: The amendments certification and test methods. 624/99 Reformulated gasoline oxygenate: The amendments rescind the requirement for wintertime oxygenate in gasoline sold in the Lake Tahoe Air Basin and requiring the statewide labeling of pumps dispensing gasoline in containing MTBE. 12/11/98 Marine pleasurecraft: The regulation controls emissions from spark-ignition marine engines, specifically, ubtoard marine engines and personal watercraft. 12/11/98 Voluntary accelerated light duty vehicle retirement: The regulation sets standards for voluntary in certain seasons and in certain ORV-designated areas. 12/10/98 On-road motorcycles: Amended on-road motorcycle regulations, to lower the tailpipe emission standards for parating in OCS areas, and equipment emitting hazardous pollutants, include NSPS Part OOO rock crushers, equire SCR emission limits for gasoline engines, and relieve certain retrofitted engines from periodic source esting. 12/10/98 Liquid petroleum gas motor fuel specifications: The amendment rescinds 5% propene limit and extending in orxy and or orkets up to 3.7% if the Predictive Model weighted emissions to not exceed original standards. 12/11/98 Liquid petroleum gas motor fuel specifications: The amendment count in the for united for oaxygen contents up to 3.7% if the Predictive Model weighted emissions to not exceed original s		
nodifying the formula for triggering requirements, and allowing the Executive Officer to make adjustments to he numbers of service stations required to provide clean fuels. 7/22/99 Gasoline vapor recovery: The amendments certification and test methods. 6/24/99 Reformulated gasoline oxygenate: The amendments rescind the requirement for wintertime oxygenate in goaline soil in the Lake Tahoe Air Basin and requiring the statewide labeling of pumps dispensing gasoline ontaining MTBE. 6/24/99 Marine pleasurecraft: The regulation controls emissions from spark-ignition marine engines, specifically, utboard marine engines and personal watercraft. 12/11/98 Voluntary accelerated light duty vehicle retirement: The regulation sets standards for voluntary uccelerated retirement program. 12/10/98 Df-highway recreational vehicles and engines: The amendments allow non-complying vehicles to operate n certain oscons and in certain ORV-designated areas. 10/22/99 EO Dn-road motorcycles: Amended on-road motorcycle regulations, to lower the tailpipe emission standards for VOG and NOX. 12/10/98 Orarbad equipment registration program (PERP): The amendments exclude non-dredging equipment operating in OCS areas and equipment emiting hazardous pollutants, include NSPS Part OOO rock crushers, equire SCR emission limits and onshore emission offsets from dredging equipment operating in OCS areas, and eculary termission limits and onshore emission at the exemption for fuel with 10% ethanol and allow for oxygen contents up to 3.7% if the Predictive Model weighted emissions to not exceed original standards. 12/11/98 Consumer prod		
he numbers of service stations required to provide clean fuels. Casoline vapor recovery: The amendments certification and test methods. Casoline vapor recovery: The amendments rescind the requirement for wintertime oxygenate in gasoline sold in the Lake Tahoe Air Basin and requiring the statewide labeling of pumps dispensing gasoline containing MTBE. Marine pleasurecraft: The regulation controls emissions from spark-ignition marine engines, specifically, July and marine engines and personal watercraft. Morine pleasurecraft the regulation controls emissions from spark-ignition marine engines, specifically, July 21/17/00 EO 6/14/00 EO 6/14/00 EO Moluntary accelerated light duty vehicle retirement: The regulation sets standards for voluntary Incretain seasons and in certain ORV-designated areas. Dif-highway recreational vehicles and engines: The amendments allow non-complying vehicles to operate n certain seasons and in certain ORV-designated areas. Dir-road motorcycles: Amended on-road motorcycle regulations, to lower the tailpipe emission standards for 12/10/98 21		7/22/99
Gasoline vapor recovery: The amendments certification and test methods. 6/24/99 Reformulated gasoline oxygenate: The amendments rescind the requirement for wintertime oxygenate in gasoline sold in the Lake Tahoe Air Basin and requiring the statewide labeling of pumps dispensing gasoline for the regulation controls emissions from spark-ignition marine engines, specifically, 12/11/98 6/24/99 Marine pleasurecraft: The regulation controls emissions from spark-ignition marine engines, specifically, 21/10/08 E0 12/11/98 Natrine pleasurecraft: The regulation controls emissions from spark-ignition marine engines, specifically, 21/21/09 12/10/98 Notoard marine engines and personal watercraft. 12/10/98 Voluntary accelerated light duty vehicle retirement: The regulation sets standards for voluntary accelerated retirement program. 12/10/98 Off-highway recreational vehicles and engines: The amendments allow non-complying vehicles to operate requires CR emission limits and onshore emission offsets from dredging equipment operating in OCS areas, and equipment emitting hazardous pollutants, include NSPS Part OOC rock crushers, equire SCR emission limits and onshore emission offsets from dredging equipment operating in OCS areas, and equipment engines, and relieve certain retrofitted engines from periodic source esting. 12/11/98 Liquid petroleum gas motor fuel specifications: The amendment rescinds 5% propene limit and extending row pressure VOC (LVP-VOC) constituents, and to exempt LVP-VOC from VOC content limits 12/11/98 Consumer products: The amendments exclude demissions to not exceed original standards.		
gasoline sold in the Lake Taĥoe Air Basin and requiring the statewide labeling of pumps dispensing gasoline source aft: The regulation controls emissions from spark-ignition marine engines, specifically, butboard marine engines and personal watercraft. 6/24/99 Marine pleasurecraft: The regulation controls emissions from spark-ignition marine engines, specifically, butboard marine engines and personal watercraft. 12/11/98 Voluntary accelerated light duty vehicle retirement: The regulation sets standards for voluntary accelerated retirement program. 12/10/98 Off-highway recreational vehicles and engines: The amendments allow non-complying vehicles to operate recreating in OCS areas and equipment emisting hazardous pollutants, include NSPS Part OOO rock crushers, equire SCR emission limits for gasoline engines, and relieve certain retrofitted engines from periodic source esting. 12/10/98 Liquid petroleum gas motor fuel specifications: The amendment rescinds 5% propene limit and extending to x3.7% if the Predictive Model weighted emissions to not exceed original standards. Consumer products: The amendments add new VOC test methods, to modify Method 310 to quantify low rapor pressure VOC (LVP-VOC) constituents, and to exempt LVP-VOC from VOC content limits 11/19/98 Consumer products: The amendments, and other consumer products categories to 2002, to exempt methyl regulations, and providing additional means for generating zero-emission vehicle credits. 11/19/98 Off-road engine aftermarket parts: The implementation of a new program to test and certify aftermarket parts: The implementation of a new program to test and certify aftermarket and bio/17/99 EO 11/5/98	Gasoline vapor recovery: The amendments certification and test methods.	6/24/99
iontaining MTBE. 12/11/98 Marine pleasurecraft: The regulation controls emissions from spark-ignition marine engines, specifically, 21/1/08 (217/00 EO) 12/11/98 Voluntary accelerated light duty vehicle retirement: The regulation sets standards for voluntary iccelerated retirement program. 12/10/98 Off-highway recreational vehicles and engines: The amendments allow non-complying vehicles to operate no certain seasons and in certain ORV-designated areas. 10/22/99 EO On-road motorcycles: Amended on-road motorcycle regulations, to lower the tailpipe emission standards for portable equipment registration program (PERP): The amendments exclude non-dredging equipment operating in OCS areas and equipment emitting hazardous pollutants, include NSPS Part OOO rock crushers, equire SCR emission limits and onshore emission offsets from dredging equipment operating in OCS areas, et catalyst emission limits for gasoline engines, and relieve certain retrofitted engines from periodic source esting. 12/10/98 Liquid petroleum gas motor fuel specifications: The amendment rescinds 5% propene limit and extending 10% limit indefinitely. 12/11/98 Reformulated gasoline: The amendments add new VOC test methods, to modify Method 310 to quantify low // apor pressure VOC (LVP-VOC) constituents, and to exempt LVP-VOC from VOC content limits 11/19/98 Consumer products: The amendments extend the 1999 VOC compliance deadline for several aerosol ocatings, and ther consumer products and certify aftermarket parts: The implementation of a new program to test and certify aftermarket parts: The implementation of a new program to test and certify aftermarket 11/19/98 1	Reformulated gasoline oxygenate: The amendments rescind the requirement for wintertime oxygenate in	
Marine pleasurecraft: The regulation controls emissions from spark-ignition marine engines, specifically, 12/11/98 Nubbard marine engines and personal watercraft. 12/11/98 Voluntary accelerated light duty vehicle retirement: The regulation sets standards for voluntary 12/10/98 Off-highway recreational vehicles and engines: The amendments allow non-complying vehicles to operate 12/10/98 n certain seasons and in certain ORV-designated areas. 10/22/99 EO On-road motorcycles: Amended on-road motorcycle regulations, to lower the tailpipe emission standards for 12/10/98 Portable equipment registration program (PERP): The amendments exclude non-dredging equipment periodic source esting. 12/10/98 Liquid petroleum gas motor fuel specifications: The amendment rescinds 5% propene limit and extending 10% limit indefinitely. 12/11/98 Reformulated gasoline: The amendments rescind the RVP exemption for fuel with 10% ethanol and allow for oxygen contents up to 3.7% if the Predictive Model weighted emissions to not exceed original standards. 12/11/98 Consumer products: The amendments extend the 1999 VOC compliance deadline for several earosol oxings, antiperspirants and deodorants, and otex eronsumer products categories to 2002, to exempt methyl cetate from the VOC definition, and make other minor changes. 11/19/98 Off-road engine aftermarket parts: The implementation of a new program to test and certify aftermarket parts: The implementation of a new program to test and certify aftermarket parts: The implementation o	gasoline sold in the Lake Tahoe Air Basin and requiring the statewide labeling of pumps dispensing gasoline	6/24/99
butboard marine engines and personal watercraft. 2/17/00 EO 6/14/00 EO 6/14/00 EO Voluntary accelerated light duty vehicle retirement: The regulation sets standards for voluntary 12/10/98 10/22/99 EO 10/22/99 EO Dff-highway recreational vehicles and engines: The amendments allow non-complying vehicles to operate 12/10/98 n certain seasons and in certain ORV-designated areas. 10/22/99 EO Dn-road motorcycles: Amended on-road motorcycle regulations, to lower the tailpipe emission standards for 12/10/98 ROG and NOx. 12/10/98 Portable equipment registration program (PERP): The amendments exclude non-dredging equipment operating in OCS areas, and equipment emitting hazardous pollutants, include NSPS Part OOO rock crushers, equire SCR emission limits for gasoline engines, and relieve certain retrofitted engines from periodic source 12/10/98 Etiquid petroleum gas motor fuel specifications: The amendment rescinds 5% propene limit and extending 10% limit indefinitely. 12/11/98 Reformulated gasoline: The amendments rescind the RVP exemption for fuel with 10% ethanol and allow for oxygen contents up to 3.7% if the Predictive Model weighted emissions to not exceed original standards. 11/19/98 Consumer products: The amendments extend the 1999 VOC compliance deadline for several aerosol coatings, antiperspirants and deodorants, and other consumer products categories to 2002, to exempt methyl tiltiy vehicles, pick-up trucks and mini-vans, lowering tailpipe standards f	containing MTBE.	
6/14/00 E0 12/10/98 ion certain seasons and in certain ORV-designated areas. Off-highway recreational vehicles and engines: The amendments allow non-complying vehicles to operate in certain seasons and in certain ORV-designated areas. On-road motorcycles: Amended on-road motorcycle regulations, to lower the tailpipe emission standards for ROG and NOx. Portable equipment registration program (PERP): The amendments exclude non-dredging equipment operating in OCS areas, and engines, and relieve certain retrofitted engines from periodic source esting. Liquid petroleum gas motor fuel specifications: The amendment rescinds 5% propene limit and extending 10% limit indefinitely. 12/11/98 Reformulated gasoline: The amendments exclude demissions to not exceed original standards. 12/11/98 Consumer products: The amendments rescind the RVP exemption for fuel with 10% ethanol and allow for oxygen contents up to 3.7% if the Predictive Model weighted emissions to not exceed original standards. 11/19/98 Consumer products: The amendments and to exempt LVP-VOC from VOC content limits 11/19/98 consumer products: The amendments, and other consumer products categories to 2002, to exempt methyl cetate from the VOC definition, and make other minor changes. 11/19/98 consumer products: The amendments verse to change select from the vor defining additional means for generating zero-emission vehicle credits. 11/19/98 consumer products: The amendments verse to change verse arerosol tothex-up t		
Voluntary accelerated light duty vehicle retirement: The regulation sets standards for voluntary 12/10/98 accelerated retirement program. 12/10/98 Off-highway recreational vehicles and engines: The amendments allow non-complying vehicles to operate in certain seasons and in certain ORV-designated areas. 12/10/98 On-road motorcycles: Amended on-road motorcycle regulations, to lower the tailpipe emission standards for ROG and NOx. 12/10/98 Ortable equipment registration program (PERP): The amendments exclude non-dredging equipment operating in OCS areas and equipment emitting hazardous pollutants, include NSPS Part OOO rock crushers, equire SCR emission limits and onshore emission offsets from dredging equipment operating in OCS areas, et catalyst emission limits for gasoline engines, and relieve certain retrofitted engines from periodic source esting. 12/11/98 Liquid petroleum gas motor fuel specifications: The amendment rescinds 5% propene limit and extending 10% limit indefinitely. 12/11/98 Reformulated gasoline: The amendments rescind the RVP exemption for fuel with 10% ethanol and allow for oxygen contents up to 3.7% if the Predictive Model weighted emissions to not exceed original standards. 12/11/98 Consumer products: The amendments add new VOC test methods, to modify Method 310 to quantify low rapor pressure VOC (LVP-VOC) constituents, and to exempt LVP-VOC from VOC content limits 11/19/98 Consumer products: The amendments with the rescands for cars, further reducing waporative emission standards, and providing additional means for generating zero-emission vehicle program (LEV II): The regu	outboard marine engines and personal watercraft.	
Indext learning10/22/99 EODff-highway recreational vehicles and engines: The amendments allow non-complying vehicles to operate10/22/99 EODff-highway recreational vehicles and engines: The amendments allow non-complying vehicles to operate12/10/98Dn-road motorcycles: Amended on-road motorcycle regulations, to lower the tailpipe emission standards for12/10/98Portable equipment registration program (PERP): The amendments exclude non-dredging equipment12/10/98Portable equipment registration program (PERP): The amendments exclude non-dredging equipment12/10/98Portable equipment registration program (PERP): The amendments exclude non-dredging equipment operating in OCS areas, set catalyst emission limits for gasoline engines, and relieve certain retrofitted engines from periodic source12/10/98Equipment registration program (PERP): The amendment rescinds 5% propene limit and extending 10/22/99 EO12/11/98Icipaid petroleum gas motor fuel specifications: The amendment rescinds 5% propene limit and extending 10/8 (limit indefinitely.12/11/98Reformulated gasoline: The amendments rescind the RVP exemption for fuel with 10% ethanol and allow for oxygen contents up to 3.7% if the Predictive Model weighted emissions to not exceed original standards.12/11/98Consumer products: The amendments extend the 1999 VOC compliance deadline for several aerosol tooatings, antiperspirants and deodorants, and other consumer products categories to 2002, to exempt methyl exteate from the VOC definition, and make other minor changes.11/19/98Low-emission vehicle program (LEV II): The regulations add exhaust emission standards for most sport titlity vehicles, pick-up trucks and mini-vans, lowering tailpipe stan		
Diff-highway recreational vehicles and engines: The amendments allow non-complying vehicles to operate n certain seasons and in certain ORV-designated areas.12/10/98Dn-road motorcycles: Amended on-road motorcycle regulations, to lower the tailpipe emission standards for OG and NOX.12/10/98Portable equipment registration program (PERP): The amendments exclude non-dredging equipment operating in OCS areas and equipment emitting hazardous pollutants, include NSPS Part OOO rock crushers, equire SCR emission limits and onshore emission offsets from dredging equipment operating in OCS areas, et catalyst emission limits for gasoline engines, and relieve certain retrofitted engines from periodic source esting.12/10/98Liquid petroleum gas motor fuel specifications: The amendment rescinds 5% propene limit and extending to % yrgen contents up to 3.7% if the Predictive Model weighted emissions to not exceed original standards.12/11/98Consumer products: The amendments and new VOC test methods, to modify Method 310 to quantify low argor pressure VOC (LVP-VOC) constituents, and to exempt LVP-VOC from VOC content limits11/19/98Consumer products: The amendments extend the 1999 VOC compliance deadline for several aerosol roatings, antiperspirants and deodorants, and other minor changes.11/19/98Low-emission vehicle program (LEV II): The regulations ald exhaust emission standards for most sport tilty vehicles, pick-up trucks and mini-vans, lowering tailpipe standards for cars, further reducing evaporative emission and diesel, light-duty through heavy duty, engines used in off-road vehicles and equipment.11/19/98Off-road spark ignition engines: The new emission standards for small and large spark ignition engines for 7/18/00 EO11/19/98Off-road equipment dem		
n certain seasons and in certain ORV-designated areas. 10/22/99 EO On-road motorcycles: Amended on-road motorcycle regulations, to lower the tailpipe emission standards for ROG and NOX. 12/10/98 Oratable equipment registration program (PERP): The amendments exclude non-dredging equipment operating in OCS areas, and equipment emitting hazardous pollutants, include NSPS Part OOO rock crushers, equire SCR emission limits for gasoline engines, and relieve certain retrofitted engines from periodic source esting. 12/10/98 Liquid petroleum gas motor fuel specifications: The amendment rescinds 5% propene limit and extending 10% limit indefinitely. 12/11/98 Reformulated gasoline: The amendments rescind the RVP exemption for fuel with 10% ethanol and allow tor oxygen contents up to 3.7% if the Predictive Model weighted emissions to not exceed original standards. 12/11/98 Consumer products: The amendments add new VOC test methods, to modify Method 310 to quantify low apor pressure VOC (LVP-VOC) constituents, and to exempt LVP-VOC from VOC content limits 11/19/98 Consumer products: The amendments extend the 1999 VOC compliance deadline for several aerosol oxinging, antiperspirants and deodorants, and other consumer products categories to 2002, to exempt methyl incetate from the VOC definition, and make other minor changes. 11/19/98 Low-emission vehicle program (LEV II): The regulations add exhaust emission standards for most sport tility vehicles, pick-up trucks and mini-vans, lowering tailpipe standards for cars, further reducing evaporative emission standards, and providing additional means for generating zero-emission vehicle credits. 11/		
Dn-road motorcycles: Amended on-road motorcycle regulations, to lower the tailpipe emission standards for 12/10/98 ROG and NOx. 12/10/98 Portable equipment registration program (PERP): The amendments exclude non-dredging equipment operating in OCS areas, and equipment emitting hazardous pollutants, include NSPS Part OOO rock crushers, equire SCR emission limits for gasoline engines, and relieve certain retrofitted engines from periodic source esting. 12/10/98 Liquid petroleum gas motor fuel specifications: The amendment rescinds 5% propene limit and extending 10% limit indefinitely. 12/11/98 Reformulated gasoline: The amendments rescind the RVP exemption for fuel with 10% ethanol and allow for oxygen contents up to 3.7% if the Predictive Model weighted emissions to not exceed original standards. 12/11/98 Consumer products: The amendments and one vOC test methods, to modify Method 310 to quantify low / apor pressure VOC (LVP-VOC) constituents, and to exempt LVP-VOC from VOC content limits 11/19/98 Consumer products: The amendments extend the 1999 VOC compliance deadline for several aerosol roatings, antiperspirants and deodorants, and other consumer products categories to 2002, to exempt methyl intility vehicles, pick-up trucks and mini-vans, lowering tailpipe standards for cars, further reducing evaporative emission standards, and providing additional means for generating zero-emission vehicle credits. 11/5/98 Off-road engine aftermarket parts: The implementation of a new program to test and certify aftermarket norts the avert due heavy duty, engines used in off-road vehicles and equipment. 11/19/98		
ROG and NOx. 12/10/98 Portable equipment registration program (PERP): The amendments exclude non-dredging equipment operating in OCS areas and equipment emitting hazardous pollutants, include NSPS Part OOO rock crushers, equire SCR emission limits for gasoline engines, and relieve certain retrofitted engines from periodic source esting. 12/10/98 Liquid petroleum gas motor fuel specifications: The amendment rescinds 5% propene limit and extending 10% limit indefinitely. 12/11/98 Reformulated gasoline: The amendments rescind the RVP exemption for fuel with 10% ethanol and allow for oxygen contents up to 3.7% if the Predictive Model weighted emissions to not exceed original standards. 12/11/98 Consumer products: The amendments add new VOC test methods, to modify Method 310 to quantify low vapor pressure VOC (LVP-VOC) constituents, and to exempt LVP-VOC from VOC content limits 11/19/98 Consumer products: The amendments extend the 1999 VOC compliance deadline for several aerosol roatings, antiperspirants and deodorants, and other consumer products categories to 2002, to exempt methyl intelly vehicles, pick-up trucks and mini-vans, lowering tailpipe standards for cars, further reducing evaporative emission standards, and providing additional means for generating zero-emission vehicle credits. 11/19/98 Off-road engine aftermarket parts: The implementation of a new program to test and certify aftermarket parts in gasoline and diesel, light-duty through heavy duty, engines used in off-road vehicles and equipment. 11/19/98 Off-road equipment, a new engine certification program, an in-use compliance testing program, and a three- 10/22/98 <td>In certain seasons and in certain OR v-designated areas.</td> <td>10/22/99 EO</td>	In certain seasons and in certain OR v-designated areas.	10/22/99 EO
Portable equipment registration program (PERP): The amendments exclude non-dredging equipment operating in OCS areas and equipment emitting hazardous pollutants, include NSPS Part OOO rock crushers, equire SCR emission limits and onshore emission offsets from dredging equipment operating in OCS areas, et catalyst emission limits for gasoline engines, and relieve certain retrofitted engines from periodic source12/10/98Liquid petroleum gas motor fuel specifications: The amendments rescinds 5% propene limit and extending 10% limit indefinitely.12/11/9812/11/98Reformulated gasoline: The amendments rescind the RVP exemption for fuel with 10% ethanol and allow for oxygen contents up to 3.7% if the Predictive Model weighted emissions to not exceed original standards. Consumer products: The amendments add new VOC test methods, to modify Method 310 to quantify low apor pressure VOC (LVP-VOC) constituents, and to exempt LVP-VOC from VOC content limits Consumer products: The amendments extend the 1999 VOC compliance deadline for several aerosol oatings, antiperspirants and deodorants, and other consumer products categories to 2002, to exempt methyl ucetate from the VOC definition, and make other minor changes.11/19/98Low-emission vehicle program (LEV II): The regulations add exhaust emission standards for most sport arts in gasoline and diesel, light-duty through heavy duty, engines used in off-road vehicles and equipment.11/19/98Off-road equipment, a new engine certification program, an in-use compliance testing program, and a three- off-road equipment, a new engine certification program, an in-use compliance testing program, and a three-10/22/98		12/10/98
operating in OCS areas and equipment emitting hazardous pollutants, include NSPS Part OOO rock crushers, equire SCR emission limits and onshore emission offsets from dredging equipment operating in OCS areas, te catalyst emission limits for gasoline engines, and relieve certain retrofitted engines from periodic source12/10/98Liquid petroleum gas motor fuel specifications: The amendment rescinds 5% propene limit and extending 10% limit indefinitely.12/11/98Reformulated gasoline: The amendments rescind the RVP exemption for fuel with 10% ethanol and allow for oxygen contents up to 3.7% if the Predictive Model weighted emissions to not exceed original standards.12/11/98Consumer products: The amendments add new VOC test methods, to modify Method 310 to quantify low rapor pressure VOC (LVP-VOC) constituents, and to exempt LVP-VOC from VOC content limits11/19/98Consumer products: The amendments extend the 1999 VOC compliance deadline for several aerosol roatings, antiperspirants and deodorants, and other consumer products categories to 2002, to exempt methyl cetate from the VOC definition, and make other minor changes.11/19/98Low-emission standards, and providing additional means for generating zero-emission vehicle credits.11/5/98 9/17/99 EOOff-road engine aftermarket parts: The implementation of a new program to test and certify aftermarket parts in gasoline and diesel, light-duty through heavy duty, engines used in off-road vehicles and equipment.11/19/98Off-road equipment, a new engine certification program, an in-use compliance testing program, and a three-10/22/98		
equire SCR emission limits and onshore emission offsets from dredging equipment operating in OCS areas, at catalyst emission limits for gasoline engines, and relieve certain retrofitted engines from periodic source12/10/98Liquid petroleum gas motor fuel specifications: The amendments rescind the RVP exemption for fuel with 10% ethanol and allow for oxygen contents up to 3.7% if the Predictive Model weighted emissions to not exceed original standards.12/11/98Consumer products: The amendments add new VOC test methods, to modify Method 310 to quantify low apor pressure VOC (LVP-VOC) constituents, and to exempt LVP-VOC from VOC content limits11/19/98Consumer products: The amendments extend the 1999 VOC compliance deadline for several aerosol roatings, antiperspirants and deodorants, and other consumer products categories to 2002, to exempt methyl uctate from the VOC definition, and make other minor changes.11/19/98Low-emission standards, and providing additional means for generating zero-emission vehicle credits.11/5/98 9/17/99 EOOff-road engine aftermarket parts: The implementation of a new program to test and certify aftermarket parts in gasoline and diesel, light-duty through heavy duty, engines used in off-road vehicles and equipment.11/19/98Off-road equipment, a new engine certification program, an in-use compliance testing program, and a three- toff-road equipment, a new engine certification program, an in-use compliance testing program, and a three-10/22/98		
et catalyst emission limits for gasoline engines, and relieve certain retrofitted engines from periodic source esting.12/11/98Liquid petroleum gas motor fuel specifications: The amendment rescinds 5% propene limit and extending 10% limit indefinitely.12/11/98Reformulated gasoline: The amendments rescind the RVP exemption for fuel with 10% ethanol and allow for oxygen contents up to 3.7% if the Predictive Model weighted emissions to not exceed original standards.12/11/98Consumer products: The amendments add new VOC test methods, to modify Method 310 to quantify low apor pressure VOC (LVP-VOC) constituents, and to exempt LVP-VOC from VOC content limits11/19/98Consumer products: The amendments extend the 1999 VOC compliance deadline for several aerosol coatings, antiperspirants and deodorants, and other consumer products categories to 2002, to exempt methyl ucetate from the VOC definition, and make other minor changes.11/19/98Low-emission vehicle program (LEV II): The regulations add exhaust emission standards for most sport utility vehicles, pick-up trucks and mini-vans, lowering tailpipe standards for cars, further reducing evaporative emission standards, and providing additional means for generating zero-emission vehicle credits.11/19/98Off-road engine aftermarket parts: The implementation of a new program to test and certify aftermarket parts in gasoline and diesel, light-duty through heavy duty, engines used in off-road vehicles and equipment.11/19/98Off-road equipment, a new engine certification program, an in-use compliance testing program, and a three- off-road equipment, a new engine certification program, an in-use compliance testing program, and a three-10/22/98		12/10/98
esting.12/11/98Liquid petroleum gas motor fuel specifications: The amendment rescinds 5% propene limit and extending 10% limit indefinitely.12/11/98Reformulated gasoline: The amendments rescind the RVP exemption for fuel with 10% ethanol and allow for oxygen contents up to 3.7% if the Predictive Model weighted emissions to not exceed original standards.12/11/98Consumer products: The amendments add new VOC test methods, to modify Method 310 to quantify low apor pressure VOC (LVP-VOC) constituents, and to exempt LVP-VOC from VOC content limits11/19/98Consumer products: The amendments extend the 1999 VOC compliance deadline for several aerosol coatings, antiperspirants and deodorants, and other consumer products categories to 2002, to exempt methyl ucetate from the VOC definition, and make other minor changes.11/19/98Low-emission vehicle program (LEV II): The regulations add exhaust emission standards for most sport utility vehicles, pick-up trucks and mini-vans, lowering tailpipe standards for cars, further reducing evaporative emission standards, and providing additional means for generating zero-emission vehicle credits.11/19/98Off-road engine aftermarket parts: The implementation of a new program to test and certify aftermarket parts in gasoline and diesel, light-duty through heavy duty, engines used in off-road vehicles and equipment.11/19/98Off-road spark ignition engines: The new emission standards for small and large spark ignition engines for off-road equipment, a new engine certification program, an in-use compliance testing program, and a three-10/22/98		12/10/90
Liquid petroleum gas motor fuel specifications: The amendment rescinds 5% propene limit and extending 12/11/9812/11/9810% limit indefinitely.12/11/98Reformulated gasoline: The amendments rescind the RVP exemption for fuel with 10% ethanol and allow for oxygen contents up to 3.7% if the Predictive Model weighted emissions to not exceed original standards.12/11/98Consumer products: The amendments add new VOC test methods, to modify Method 310 to quantify low /apor pressure VOC (LVP-VOC) constituents, and to exempt LVP-VOC from VOC content limits11/19/98Consumer products: The amendments extend the 1999 VOC compliance deadline for several aerosol toatings, antiperspirants and deodorants, and other consumer products categories to 2002, to exempt methyl attility vehicles, pick-up trucks and mini-vans, lowering tailpipe standards for cars, further reducing evaporative emission standards, and providing additional means for generating zero-emission vehicle credits.11/19/98Off-road engine aftermarket parts: The implementation of a new program to test and certify aftermarket parts in gasoline and diesel, light-duty through heavy duty, engines used in off-road vehicles and equipment.11/19/98Off-road equipment, a new engine certification program, an in-use compliance testing program, and a three-10/22/98		
10% limit indefinitely.12/11/98Reformulated gasoline: The amendments rescind the RVP exemption for fuel with 10% ethanol and allow for oxygen contents up to 3.7% if the Predictive Model weighted emissions to not exceed original standards.12/11/98Consumer products: The amendments add new VOC test methods, to modify Method 310 to quantify low /apor pressure VOC (LVP-VOC) constituents, and to exempt LVP-VOC from VOC content limits11/19/98Consumer products: The amendments extend the 1999 VOC compliance deadline for several aerosol toatings, antiperspirants and deodorants, and other consumer products categories to 2002, to exempt methyl actet from the VOC definition, and make other minor changes.11/19/98Low-emission vehicle program (LEV II): The regulations add exhaust emission standards for most sport atility vehicles, pick-up trucks and mini-vans, lowering tailpipe standards for cars, further reducing evaporative emission standards, and providing additional means for generating zero-emission vehicle credits.11/19/98Off-road engine aftermarket parts: The implementation of a new program to test and certify aftermarket boarts in gasoline and diesel, light-duty through heavy duty, engines used in off-road vehicles and equipment.10/1/99 EO 7/18/00 EOOff-road spark ignition engines: The new emission standards for small and large spark ignition engines for off-road equipment, a new engine certification program, an in-use compliance testing program, and a three-10/22/98		
Reformulated gasoline: The amendments rescind the RVP exemption for fuel with 10% ethanol and allow for oxygen contents up to 3.7% if the Predictive Model weighted emissions to not exceed original standards.12/11/98Consumer products: The amendments add new VOC test methods, to modify Method 310 to quantify low yapor pressure VOC (LVP-VOC) constituents, and to exempt LVP-VOC from VOC content limits11/19/98Consumer products: The amendments extend the 1999 VOC compliance deadline for several aerosol coatings, antiperspirants and deodorants, and other consumer products categories to 2002, to exempt methyl neetate from the VOC definition, and make other minor changes.11/19/98Low-emission vehicle program (LEV II): The regulations add exhaust emission standards for most sport atility vehicles, pick-up trucks and mini-vans, lowering tailpipe standards for cars, further reducing evaporative emission standards, and providing additional means for generating zero-emission vehicle credits.11/19/98Off-road engine aftermarket parts: The implementation of a new program to test and certify aftermarket parts in gasoline and diesel, light-duty through heavy duty, engines used in off-road vehicles and equipment.11/19/98Off-road spark ignition engines: The new emission standards for small and large spark ignition engines for off-road equipment, a new engine certification program, an in-use compliance testing program, and a three-10/22/98		12/11/98
Tor oxygen contents up to 3.7% if the Predictive Model weighted emissions to not exceed original standards.12/11/98Consumer products: The amendments add new VOC test methods, to modify Method 310 to quantify low yapor pressure VOC (LVP-VOC) constituents, and to exempt LVP-VOC from VOC content limits11/19/98Consumer products: The amendments extend the 1999 VOC compliance deadline for several aerosol toatings, antiperspirants and deodorants, and other consumer products categories to 2002, to exempt methyl acetate from the VOC definition, and make other minor changes.11/19/98Low-emission vehicle program (LEV II): The regulations add exhaust emission standards for most sport atility vehicles, pick-up trucks and mini-vans, lowering tailpipe standards for cars, further reducing evaporative emission standards, and providing additional means for generating zero-emission vehicle credits.11/19/98Off-road engine aftermarket parts: The implementation of a new program to test and certify aftermarket parts in gasoline and diesel, light-duty through heavy duty, engines used in off-road vehicles and equipment.11/19/98Off-road spark ignition engines: The new emission standards for small and large spark ignition engines for poff-road equipment, a new engine certification program, an in-use compliance testing program, and a three-10/22/98		
Consumer products: The amendments add new VOC test methods, to modify Method 310 to quantify low /apor pressure VOC (LVP-VOC) constituents, and to exempt LVP-VOC from VOC content limits11/19/98Consumer products: The amendments extend the 1999 VOC compliance deadline for several aerosol tooatings, antiperspirants and deodorants, and other consumer products categories to 2002, to exempt methyl acetate from the VOC definition, and make other minor changes.11/19/98Low-emission vehicle program (LEV II): The regulations add exhaust emission standards for most sport atility vehicles, pick-up trucks and mini-vans, lowering tailpipe standards for cars, further reducing evaporative emission standards, and providing additional means for generating zero-emission vehicle credits.11/5/98 9/17/99 EOOff-road engine aftermarket parts: The implementation of a new program to test and certify aftermarket parts in gasoline and diesel, light-duty through heavy duty, engines used in off-road vehicles and equipment.11/19/98 10/1/99 EO 7/18/00 EOOff-road spark ignition engines: The new emission standards for small and large spark ignition engines for poff-road equipment, a new engine certification program, an in-use compliance testing program, and a three-10/22/98		12/11/98
vapor pressure VOC (LVP-VOC) constituents, and to exempt LVP-VOC from VOC content limits11/19/98Consumer products: The amendments extend the 1999 VOC compliance deadline for several aerosol coatings, antiperspirants and deodorants, and other consumer products categories to 2002, to exempt methyl acetate from the VOC definition, and make other minor changes.11/19/98Low-emission vehicle program (LEV II): The regulations add exhaust emission standards for most sport atility vehicles, pick-up trucks and mini-vans, lowering tailpipe standards for cars, further reducing evaporative emission standards, and providing additional means for generating zero-emission vehicle credits.11/5/98 9/17/99 EOOff-road engine aftermarket parts: The implementation of a new program to test and certify aftermarket parts in gasoline and diesel, light-duty through heavy duty, engines used in off-road vehicles and equipment.11/19/98 10/1/99 EO 7/18/00 EOOff-road spark ignition engines: The new emission standards for small and large spark ignition engines for poff-road equipment, a new engine certification program, an in-use compliance testing program, and a three-10/22/98	Consumer products: The amendments add new VOC test methods, to modify Method 310 to quantify low	
Consumer products: The amendments extend the 1999 VOC compliance deadline for several aerosol coatings, antiperspirants and deodorants, and other consumer products categories to 2002, to exempt methyl acetate from the VOC definition, and make other minor changes.11/19/98Low-emission vehicle program (LEV II): The regulations add exhaust emission standards for most sport atility vehicles, pick-up trucks and mini-vans, lowering tailpipe standards for cars, further reducing evaporative emission standards, and providing additional means for generating zero-emission vehicle credits.11/5/98 9/17/99 EOOff-road engine aftermarket parts: The implementation of a new program to test and certify aftermarket parts in gasoline and diesel, light-duty through heavy duty, engines used in off-road vehicles and equipment.11/19/98 10/1/99 EO 7/18/00 EOOff-road spark ignition engines: The new emission standards for small and large spark ignition engines for off-road equipment, a new engine certification program, an in-use compliance testing program, and a three-10/22/98		11/19/98
coatings, antiperspirants and deodorants, and other consumer products categories to 2002, to exempt methyl11/19/98incetate from the VOC definition, and make other minor changes.11/19/98Low-emission vehicle program (LEV II): The regulations add exhaust emission standards for most sport atility vehicles, pick-up trucks and mini-vans, lowering tailpipe standards for cars, further reducing evaporative emission standards, and providing additional means for generating zero-emission vehicle credits.11/5/98 9/17/99 EOOff-road engine aftermarket parts: The implementation of a new program to test and certify aftermarket parts in gasoline and diesel, light-duty through heavy duty, engines used in off-road vehicles and equipment.11/19/98 10/1/99 EO 7/18/00 EOOff-road spark ignition engines: The new emission standards for small and large spark ignition engines for off-road equipment, a new engine certification program, an in-use compliance testing program, and a three-10/22/98	Consumer products: The amendments extend the 1999 VOC compliance deadline for several aerosol	
Increase<		11/19/98
Low-emission vehicle program (LEV II): The regulations add exhaust emission standards for most sport tillity vehicles, pick-up trucks and mini-vans, lowering tailpipe standards for cars, further reducing evaporative emission standards, and providing additional means for generating zero-emission vehicle credits.11/5/98 9/17/99 EOOff-road engine aftermarket parts: The implementation of a new program to test and certify aftermarket parts in gasoline and diesel, light-duty through heavy duty, engines used in off-road vehicles and equipment.11/19/98 10/1/99 EO 7/18/00 EOOff-road spark ignition engines: The new emission standards for small and large spark ignition engines for off-road equipment, a new engine certification program, an in-use compliance testing program, and a three-10/22/98	acetate from the VOC definition, and make other minor changes.	
atility vehicles, pick-up trucks and mini-vans, lowering tailpipe standards for cars, further reducing evaporative emission standards, and providing additional means for generating zero-emission vehicle credits.9/17/99 EOOff-road engine aftermarket parts: The implementation of a new program to test and certify aftermarket parts in gasoline and diesel, light-duty through heavy duty, engines used in off-road vehicles and equipment.11/19/98 10/1/99 EO 7/18/00 EOOff-road spark ignition engines: The new emission standards for small and large spark ignition engines for off-road equipment, a new engine certification program, an in-use compliance testing program, and a three-10/22/98	Low-emission vehicle program (LEV II): The regulations add exhaust emission standards for most sport	11/5/00
optimize emission standards, and providing additional means for generating zero-emission vehicle credits.9/1//99 EOoptimize emission standards, and providing additional means for generating zero-emission vehicle credits.11/19/98optimize emission aftermarket parts: The implementation of a new program to test and certify aftermarket11/19/98optimize parts in gasoline and diesel, light-duty through heavy duty, engines used in off-road vehicles and equipment.11/19/98optimize park ignition engines: The new emission standards for small and large spark ignition engines for off-road equipment, a new engine certification program, an in-use compliance testing program, and a three-10/22/98	utility vehicles, pick-up trucks and mini-vans, lowering tailpipe standards for cars, further reducing	
Off-road engine aftermarket parts: The implementation of a new program to test and certify aftermarket11/19/98parts in gasoline and diesel, light-duty through heavy duty, engines used in off-road vehicles and equipment.10/1/99 EOOff-road spark ignition engines: The new emission standards for small and large spark ignition engines for off-road equipment, a new engine certification program, an in-use compliance testing program, and a three-10/22/98	evaporative emission standards, and providing additional means for generating zero-emission vehicle credits.	9/1//99 EU
parts in gasoline and diesel, light-duty through heavy duty, engines used in off-road vehicles and equipment. 10/1/99 EO 7/18/00 EO Off-road spark ignition engines: The new emission standards for small and large spark ignition engines for off-road equipment, a new engine certification program, an in-use compliance testing program, and a three- 10/22/98	Off-road engine aftermarket parts: The implementation of a new program to test and certify aftermarket	11/19/98
7/18/00 EO Off-road spark ignition engines: The new emission standards for small and large spark ignition engines for off-road equipment, a new engine certification program, an in-use compliance testing program, and a three- 10/22/98	parts in gasoline and diesel, light-duty through heavy duty, engines used in off-road vehicles and equipment.	
Off-road spark ignition engines: The new emission standards for small and large spark ignition engines for off-road equipment, a new engine certification program, an in-use compliance testing program, and a three-		
off-road equipment, a new engine certification program, an in-use compliance testing program, and a three-	Off-road spark ignition engines: The new emission standards for small and large spark ignition engines for	
	off-road equipment, a new engine certification program, an in-use compliance testing program, and a three-	10/22/98
	year phase-in for large LSI.	

Board Action	Hearing Date
Gasoline deposit control additives: The amendments decertify pre-RFG additives, tighten the inlet valve deposit limits, add a combustion chamber deposit limit, and modify the test procedures to align with the	9/24/98 4/5/99 EO
characteristics of reformulated gasoline formulations.	
Stationary source test methods: The amendments to stationary source test methods align better with federal methods.	8/27/98 7/2/99 EO
Locomotive MOA for South Coast: The Memorandum of agreement (MOA) signed by ARB, U.S. EPA and major railroads to concentrate cleaner locomotives in the South Coast by 2010 and fulfill 1994 ozone SIP commitment.	7/2/98
Gasoline vapor recovery: The amendments to certification and test methods add methods for onboard	5/21/98
refueling vapor recovery, airport refuelers, and underground tank interconnections, and make minor changes to existing methods.	8/27/98
Reformulated gasoline: The amendments rescind the wintertime oxygenate requirement, allow for sulfur content averaging, and make other minor technical amendments.	8/27/98
Ethylene oxide sterilizers: The amendments to the ATCM streamline source testing requirements, add EtO limits in water effluent from control devices, and make other minor changes.	5/21/98
Chrome platers: The amendments to ATCM harmonize with requirements of federal NESHAP standards for chrome plating and chromic acid anodizing facilities.	5/21/98
On-road heavy-duty vehicles: The amendments align on-road heavy duty vehicle engine emission standards with EPA's 2004 standards and align certification, testing, maintenance, and durability requirements with those of U.S. EPA.	4/23/98 2/26/99 EO
Small off-road engines (SORE): The amendments grant a one-year delay in implementation, relaxation of emissions standards for non-handheld engines, emissions durability requirements, averaging/banking/trading, harmonization with the federal diesel engine regulation, and modifications to the production line testing requirements.	3/26/98
Heavy duty vehicle smoke inspection program: The amendments require annual smoke testing, set opacity limits, and exempt new vehicles from testing for the first four years.	12/11/97 3/2/98 EO
Consumer products (hairspray credit program): The standards for the granting of tradable emission reduction credits achieved by sales of hairspray products having VOC contents less than required limits.	11/13/97
Light-duty vehicle off-cycle emissions: The standards to control excess emissions from aggressive driving and air conditioner use in light duty vehicles and added two light duty vehicle test methods for certification of new vehicles under these standards.	7/24/97 3/19/98 EO
Consumer products: The amendments add VOC limits to 18 categories of consumer products used in residential and industrial cleaning, automobile maintenance, and commercial poisons.	7/24/97
Enhanced evaporative emissions standards: The amendments extend the compliance date for ultra-small	
volume vehicle manufacturers by one year.	5/22/97
Emission reduction credit program: The standards for District establishment of ERC programs including certification, banking, use limitation, and reporting requirements.	5/22/97
Lead as a toxic air contaminant: The amendment designates inorganic lead as a toxic air contaminant.	4/24/97
Consumer products (hair spray): The amendments (1) delay a January 1, 1998, compliance deadline to June	
1, 1999, (2) require progress plans from manufacturers, and (3) authorize the Executive Officer to require VOC mitigation when granting variances from the June 1, 1999 deadline.	3/27/97
Portable engine registration program (PERP): The standards for (1) the permitting of portable engines by ARB and (2) District recognition and enforcement of permits.	3/27/97
Liquefied petroleum gas: The amendments extend the compliance deadline from January 1, 1997, to January 1, 1999, for the 5% propene limit in liquefied petroleum gas used in motor vehicles.	3/27/97
Onboard diagnostics, phase II: The amendments extend the phase-in of enhanced catalyst monitoring, modify misfire detection requirements, add PVC system and thermostat monitoring requirements, and require	12/12/96
manufacturers to sell diagnostic tools and service information to repair shops.	12,12,20
Consumer products: The amendments delay 25% VOC compliance date for aerosol adhesives, clarify portions of the regulation, exempt perchloroethylene from VOC definition, extend the sell-through time to three years, and add perchloroethylene reporting requirements.	11/21/96
Consumer products (test method): The amendment adds Method 310 for the testing of VOC content in consumer products.	11/21/96
Pollutant transport designation: The amendments modify transport couples from the Broader Sacramento area and add couples to the newly formed Mojave Desert and Salton Sea Air Basins.	11/21/96
Diesel fuel certification test methods: The amendments specify the test methods used for quantifying the constituents of diesel fuel.	10/24/96 6/4/97 EO
Wintertime requirements for utility engines & off-highway vehicles : The Optional hydrocarbon and NOx standards for snow throwers and ice augers, raising CO standard for specialty vehicles under 25hp.	
Large off-road diesel Statement of Principles: National agreement between ARB, U.S. EPA, and engine manufacturers to reduce emissions from heavy-duty off-road diesel equipment four years earlier than expected in the 1994 SIP for ozone.	9/13/96

Regulatory improvement initiative: Rescinded two regulations relating to fuel testing in response to security Order W-127-95. 5:30.96 Zero emission vehicles: The amendments eliminate zero emission vehicle quotas between 1998 and 2002, and approved MOUs with sever automobile manufacturers to accelerate relaces of lower emission "99 state" (Vehicles. 5:30.96 CARFG variance requirements: The amendments add a per gallon fee on non-compliant gasoline covered by a variance and to made administrative changes in variance processing and extension. 122.596 Utility and lawn and garden equipment engines: The amendment relaxes the CO standard from 300 to 350 112.596 Utility and lawn and garden equipment engines: The amendment elaws the CO standard from 300 to 350 112.1496 CARFG testing standards. 121.4495 CARFG testing standards. 111.1695 CARFG testing standards. 111.1695 CARFG testing method amendments flow anotheres. 100.2695 Motor vehicle inspection and maintenance program: Handled by BAR. 102.2695 Antiperspirants and decorants, consume products, and aerosol coating products: Ethanol exemption for all products, modifications to acrosol special requirements, modifications for sequalatory language consistency, modifications to VOC definition. 92.895 Cuelles with seque to we laws the vehicle seque to we law and weight the test products in medium-dury whiches and hower NOC emission standards for NOY: Amendments to standards and ex	Board Action	Hearing Date
Zero emission vehicles: The amendments eliminate zero emission vehicle quotas between 1998 and 2005 328,956 and approved MOUs with seven automobile manufacturers to accelerate release of lower emission '49 state'' 328,956 CARFC variance requirements: The amendments add a per gallon fee on non-compliant gasoline covered 425,596 by a variance and to made administrative changes in variance processing and extension. 427,596 Depin for Class 1 and 11 utility engines. The amendment relaxes the CO standard from 300 to 350 I/25,966 122,1496 National security exemption of military tactical vehicles: Such vehicles would not be required to adhere to 124,1495 CaRFC regulation amendments: The amendments designate new test methods for bozyne and 111,1695 CaRFC test method amendments: The amendments designate new test methods for benzene, aromatic 102,695 Motor vehicle inspection and maintenance program: Handled by BAR. 101,1995 CarBFC test method amendments: Consumer products, and aerosol coating products: Ethanol evention of heavy-otity gasoline trucks: Expectical introduction of util-duve mission standards. 9/28,95 Motor vehicle (LEX UII) standards: Expectical introduction of util-duve mission medium-duty 9/28,95 Motor vehicle inspection and maintenance program: Handled by BAR. 102,695 Netdiminand heavy-otity gasoline trucks:		
and approved MOUs with seven automobile manufacturers to accelerate release of lower emission "49 state" 724/96 EO CaRFG variance requirements: The amendments add a per gallon fee on non-compliant gasoline covered by a variance and to made administrative changes in variance processing and extension. 2005 (25:96 EO 42:96 EO 12:14:95 12:14:15 12:15 12:15 12:15 12:15 12:15 12:15 12:15 12:15 12:15 12:15 12:15 12:15 12:15 12:15 12:15 12		
by a variance and to made administrative changes in variance processing and extension. 255.96 ED VIIIIty and lawn and garden equipment engines: The amendment relaxes the CO standard from 300 to 350 VIIIIty and lawn and garden equipment engines: The amendment relaxes the CO standard from 300 to 350 VIIIIty and lawn and garden equipment engines: The amendment relaxes the CO standard from 300 to 350 VIIIIty and lawn and garden equipment engines: The amendments allow for downstream addition of oxygenates and expansion of compliance options for gasoline formulation. CaRFG regulation amendments: The amendments allow for downstream addition of oxygenates and expansion of compliance options for gasoline formulation. CaRFG test method amendments: The amendments designate new test methods for benzene, aromatic hydrocarbno, olefin, and sufficience on teorosol special requirements, modifications for explandery language consistency, modifications to aerosol special requirements, modifications for explandery language consistency, modifications to vOC definition. Low emission modifications to aerosol special requirements, modifications of medium-duty vehicles and lower NOx emission standards for heavy-duty gasoline trucks to fulfill a 1994 ozone SIP group of the lawy-duty gasoline trucks: Expedited introduction of funct undue the splan, kit manufacturers to ballow gas to validate deteriorino factors undue the splan, update retrofit procedures allowing manufactures to validate deterioring activation factors undue to splane trucks to 622905 Onboard refueling vapor recovery standards for NOX: Amendments to standards and test procedures for 1986 and usbequent MY HD engines, amendments to emission control labels, amendments to 200 (2905 Conboard refueling vapor recovery standards for NOX: Amendments to standards and test procedures for 1986 and subsequent MY HD engines, amendments to relaxion the splan, water-based VOC emission scandards for 2905 Conboard refueling vapor recovery standards for NOX: Amendments to standards and test	and approved MOUs with seven automobile manufacturers to accelerate release of lower emission "49 state"	
by a variance and to made administrative changes in variance processing and extension. 255.96 ED VIIIIty and lawn and garden equipment engines: The amendment relaxes the CO standard from 300 to 350 VIIIIty and lawn and garden equipment engines: The amendment relaxes the CO standard from 300 to 350 VIIIIty and lawn and garden equipment engines: The amendment relaxes the CO standard from 300 to 350 VIIIIty and lawn and garden equipment engines: The amendments allow for downstream addition of oxygenates and expansion of compliance options for gasoline formulation. CaRFG regulation amendments: The amendments allow for downstream addition of oxygenates and expansion of compliance options for gasoline formulation. CaRFG test method amendments: The amendments designate new test methods for benzene, aromatic hydrocarbno, olefin, and sufficience on teorosol special requirements, modifications for explandery language consistency, modifications to aerosol special requirements, modifications for explandery language consistency, modifications to vOC definition. Low emission modifications to aerosol special requirements, modifications of medium-duty vehicles and lower NOx emission standards for heavy-duty gasoline trucks to fulfill a 1994 ozone SIP group of the lawy-duty gasoline trucks: Expedited introduction of funct undue the splan, kit manufacturers to ballow gas to validate deteriorino factors undue the splan, update retrofit procedures allowing manufactures to validate deterioring activation factors undue to splane trucks to 622905 Onboard refueling vapor recovery standards for NOX: Amendments to standards and test procedures for 1986 and usbequent MY HD engines, amendments to emission control labels, amendments to 200 (2905 Conboard refueling vapor recovery standards for NOX: Amendments to standards and test procedures for 1986 and subsequent MY HD engines, amendments to relaxion the splan, water-based VOC emission scandards for 2905 Conboard refueling vapor recovery standards for NOX: Amendments to standards and test	CaRFG variance requirements: The amendments add a per gallon fee on non-compliant gasoline covered	1/25/96
Utility and lawn and garden equipment engines: The amendment relaxes the CO standard from 300 to 350 1/25,96 National security exemption of military tactical vehicles: Such vehicles would not be required to adhere to 12/14,95 CaREG regulation amendments: The amendments allow for downstream addition of oxygenates and expansion of compliance options for gasoline formulation. 12/14,95 CaREG regulation amendments: The amendments designate new test methods for benzene, aromatic hydroarkno, defin, and suffire content of gasoline. 10/16.95 CaREG test method amendments: The amendments designate new test methods for benzene, aromatic hydroarkno, defin, and suffir content of gasoline. 10/16.95 Motor vehicle inspection and maintenance program: Handled by BAR. 10/12.95 Antiperspirants and deodorants, consumer products, and aerosol coating products: Ethanol venission vehicle (LEV III) standards: Reactivity adjustment factors, introduction of medium-duty 9/28.95 Cyclasty language consistency, modifications to VOC definition. 9/28.95 Low whices and heavy-duty gasoline trucks: Expedied introduction of utra-low emission medium-duty 9/28.95 9/1.95 Vehicles and hower NOx emission standards for heavy-duty gasoline trucks to fulfil al 1944 ozone SIP 6/29.195 Commission standards: all vehicle classes to be included in the alternate durability test plan, kit manufacturers to be allowed two years to validate deterioration factors under the test plan, update retrofit procedures dowing manufacturers to validate	by a variance and to made administrative changes in variance processing and extension.	
ppm for Class 1 and II utility engines. 12/14/95 National security exemption of military tactical vehicles: Such vehicles would not be required to adhere to 12/14/95 CARFC regulation amendments: The amendments allow for downstream addition of oxygenates and 12/14/95 Required additives in gasoline (deposit control additives): Terms, definitions, reporting requirements, and 11/16/95 CaRFC regulation amendments: The amendments designate new test methods for benzene, aromatic 10/26/95 Motor vehicle Inspection and maintenance program: Handled by BAR. 10/19/95 Motor vehicle Inspection and maintenance program: Handled by BAR. 10/19/95 Antiperspirants and deodorants, consumer products, and aerosol coating products: Ethanol 9/28/95 Medium- and heavy-duty gasoline trucks: Reactivity adjustment factors, introduction of undur. 9/28/95 Medium- and heavy-duty gasoline trucks: Expedited introduction of ultra-low emission medium-duty 9/28/95 Retrofit emission standards for heavy-duty gasoline trucks to fulfill a 1994 ozone SIP 9/1/95 commitment. 50 allowed two years to validate deterioration factors under the stap lan, update retrofit 7/27/95 Gasoline vapor recovery systems: Revised certification and test procedures. 6/29/95 6/29/95 Onboard refueling yapor recovery systems: Revised certification		4/2/96 EO
exhaust emission standards. 12/14/95 CaRFC regulation amendments: The amendments allow for downstream addition of oxygenates and 12/14/95 Required additives in gasoline (deposit control additives): Terms, definitions, reporting requirements, and 11/16/95 CaRFC regulation amendments: The amendments designate new test methods for benzene, aromatic hydrocarbon, olefin, and saliti croitent of gasoline. 10/26/95 Motor vehicle inspection and maintenance program: Handled by BAR. 10/19/95 Antiperspirants and deodorants, consumer products, and aerosol coating products: Ethanol exemption for which (ELV III) standards: Reactivity adjustment factors, introduction of medium-duty ULEVs, window labels, and certification requirements and test proceedures for LEVs. 9/28/95 Medium: and heavy-duty gasoline trucks: Expedied introduction of ultra-low emission medium-duty vehicles and lower NOx emission standards for heavy-duty gasoline trucks to fulfill a 1994 ozone SIP committent. 9/195 Retrofit emission standards: all vehicle classes to be included in the alternate durability test plan, kit manufacturers to the allowed two years to validate deterioration and test procedures. 6/29/95 Onboard refueling vapor recovery standards: IP08 and subsequent MY engine cars, LD trucks, and MD 6/29/95 file definition and HD engines, amendments to emission control labels, amendments to Useful if definition and test procedures. 6/29/95 Forbard refueling vapor recovery standards for NOx: Amendments to standards and test procedures if 4/	ppm for Class I and II utility engines.	1/25/96
expansion of compliance options for gasoline formulation. 11/16/95 Required additives in gasoline (deposit control additives): Terms, definitions, reporting requirements, and 11/16/95 Rest Gets method amendments: The amendments designate new test methods for benzene, aromatic 10/26/95 hydrocarbon, olefin, and sulfur content of gasoline. 10/19/95 Motor vehicle inspection and maintenance program: Handled by BAR. 10/19/95 Antiperspirants and deodorants, consumer products, and aerosol coating products: Ethanol exemption for all products, modifications to aerosol special requirements, modifications for gasoline (true) test participation vehicle (LEV III) standards: Reactivity adjustment factors, introduction of medium-duty uches and leavy-duty gasoline trucks: Expedited introduction of ultra-low emission medium-duty vehicles and lower NOx emission standards for heavy-duty gasoline trucks to fulfill a 1994 ozone SIP commitment. 9/28/95 Retrofit enission standards: all vehicle classes to be included in the alternate durability test plan, kit manufacturers to disable specific OBDs if justified by law. 6/29/195 Gasoline vapor recovery standards: 1978 and subsequent MY engine cars, LD trucks, and MD 6/29/1995 6/29/195 Array obtied et.Mate emission standards for NOX: Amendments to standards and test procedures for 12/8/4 6/29/95 for 1985 and subsequent MY HD engines, amendments to emission control labels, amendments to Useful field efficition and Lest procedures. 6/29/95 Arrosol coatings regulation: The regulat	exhaust emission standards.	12/14/95
test procedures for compliance are to be clarified. 11/10/93 CARFG test method amendments: The amendments designate new test methods for benzene, aromatic 10/26/95 Motor vehicle inspection and maintenance program: Handled by BAR. 10/19/95 Antiperspirants and deodorants, consumer products, and aerosol coating products: Ethanol by BAR Antiperspirants and deodorants, consumer products, and aerosol coating products: Ethanol 9/28/95 regulatory language consistency, modifications to VOC definition. 9/28/95 Low emission vehicle (LEV III) standards: Reactivity adjustment factors, introduction of medium-duty 9/28/95 Medium- and heavy-duty gasoline trucks: Expedited introduction of ultra-low emission medium-duty 9/1/95 commitment. 9/1/95 Retrofit emission standards: all vehicle classes to be included in the alternate durability test plan, kit 7/27/95 manufacturers to be allowed two years to validate deterioration factors under the test plan, update retrofit 7/27/95 Gasoline vapor recovery systems: Revised certification and test procedures. 6/29/95 Onboard refueling vapor recovery systems: standards for NOx: Amendments to standards and test procedures 6/29/95 for Bys and subsequent MY HD engines, amendments to emission control labels, amendments to Useful 6/29/95 fid efinition and HD engines and in-use vehicle recalls.	expansion of compliance options for gasoline formulation.	12/14/95
CaRFG test method amendments: The amendments designate new test methods for benzene, aromatic 10/26/95 Motor vehicle inspection and maintenance program: Handled by BAR. 10/19/95 Antiperspirants and deodorants, consumer products, and aerosol coating products: Ethanol 9/28/95 exemption for all products, modifications to acrosol special requirements, modifications for 9/28/95 regulator language consistency, modifications to VC definition. 9/28/95 Low emission vehicle (LEV III) standards: Reactivity adjustment factors, introduction of medium-duty 9/28/95 ViciEvs, window labels, and certification requirements and test procedures for LEVs. 9/28/95 Medium- and heavy-duty gasoline trucks: Expedited introduction of ultra-low emission medium-duty 9/1/95 commitment. reprint emission standards: all vehicle classes to be included in the alternate durability test plan, kit manufacturers to be allowed two years to validate deterioration factors under the test plan, update retrofit 7/27/95 Gasoline vapor recovery systems: Revised certification and lest procedures. 6/29/95 Onboard faugnoties phase. 6/29/95 Detroke the shaws ender MY HD engines, anendments to emission control labels, amendments to Useful 6/29/95 Life definition and HD engines and m-use vehicle recalls. 8/24/96 EO <t< td=""><td></td><td>11/16/95</td></t<>		11/16/95
Invdrozarbon, orein, and sultur content of gasoline. 10/19/95 Motor vehicle inspection and maintenance program: Handled by BAR. 10/19/95 Antiperspirants and deodorants, consumer products, and aerosol coating products: Ethanol by BAR Antiperspirants and deodorants, consumer products, and aerosol coating products: Ethanol 9/28/95 regulatory language consistency, modifications to vOC definition. 9/28/95 Low emission vehicle (LEV III) standards: Reactivity adjustment factors, introduction of medium-duty 9/28/95 Medium- and heavy-duty gasoline trucks: Expedited introduction of ultra-low emission medium-duty 9/28/95 Medium- and heavy-duty gasoline trucks: Expedited introduction of ultra-low emission medium-duty 9/1/95 commitment. 6/29/1995 Retrofit emission standards: all vehicle classes to be included in the alternate durability test plan, kit 7/27/95 procedures allowing manufacturers to disable specific OBDs if justified by law. 6/29/1995 Gasoline vapor recovery systems: Revised certification and test procedures. 6/29/1995 for 1985 and subsequent MY HD engines, amendments to emission control labels, amendments to Useful 6/29/95 Life definition and HD engines, amendments clarify regulation language, ensure maximum 6/29/94 Periodic smoke inspection program: Delays st	CaRFG test method amendments: The amendments designate new test methods for benzene, aromatic	10/26/95
Attiperspirants and deodorants, consumer products, and aerosol coafing products: Ethanol by BAR Antiperspirants and deodorants, consumer products, and aerosol coafing products: Ethanol 9/28/95 exemption for all products, modifications to vOC definition. 9/28/95 Low emission vehicle (LEV III) standards: Reactivity adjustment factors, introduction of medium-duty 9/28/95 Medium- and heavy-duty gasoline trucks: Expedited introduction of ultra-low emission medium-duty 9/195 Commitment. 9/195 Retrofit emission standards: all vehicle classes to be included in the alternate durability test plan, kit 7/27/95 Onboard refueling vapor recovery standards: IOBDs if justified by law. 6/29/195 Gasoline vapor recovery standards: 1998 and subsequent MY engine cars, LD trucks, and MD 6/29/195 Onboard refueling vapor recovery standards: 1998 and subsequent MY engine cars, LD trucks, and MD 8/23/95 Periodic smoke inspection The regulation meets California Clean Air Act requirements and a 1994 ozone 3/23/95 SP condition. 12/8/94 6/29/195 If effectiveness, and address manufacturer concerns regarding implementation. 12/8/94 Onboard refueling vapor recovery standards for NOs: Amendments to standards and 1994 ozone 3/23/95 Periodic smoke inspection program: Delays start	hydrocarbon, olefin, and sulfur content of gasoline.	
Antiperspirants and deodorants, consumer products, and aerosol coating products: Ethanol 9/28/95 exemption for all products, modifications to aerosol special requirements, modifications for 9/28/95 regulatory language consistency, modifications to VOC definition. 9/28/95 Low emission vehicle (LEV III) standards: Reactivity adjustment factors, introduction of medium-duty 9/28/95 Medium- and heavy-duty gasoline trucks: Expedited introduction of LEVs. 9/28/95 Medium- and heavy-duty gasoline trucks: Expedited introduction of ultra-low emission medium-duty 9/1/95 commitment. Retrofit emission standards: all vehicle classes to be included in the alternate durability test plan, kit 7/27/95 gasoline vapor recovery systems: Revised certification and test procedures. 6/29/95 Onboard refueling vapor recovery standards: 1998 and subsequent MY engine cars, LD trucks, and MD 4/24/96 E0 Heavy duty vehicle exhaust emission standards for NOx: Amendments to standards and test procedures 6/29/95 for J983 and subsequent MY HD engines, amendments to emission control labels, amendments to Useful 7/28/94 for loging s and in-use vehicle ercalls. 6/29/95 Periodic smoke inspection program: Delays start of PSIP from 1995 to 1996. 12/8/94 Onboard diagnostics phase II: The Amendments California Clean Air Act requirements and a 1994 ozone 9/22/94	Motor vehicle inspection and maintenance program: Handled by BAR.	
exemption for all products, modifications to arrosol special requirements, modifications for 9/28/95 regulatory language consistency, modifications to VOC definition. 9/28/95 Low emission vehicle (LEV III) standards: Reactivity adjustment factors, introduction of medium-duty 9/28/95 Medium- and heavy-duty gasoline trucks: Expedited introduction of ultra-low emission medium-duty 9/28/95 Retrofit emission standards: all vehicle classes to be included in the alternate durability test plan, kit 7/27/95 manufacturers to be allowed two years to validate deterioration factors under the test plan, update retrofit 7/27/95 Gasoline vapor recovery systems: Revised certification and test procedures. 6/29/95 Onboard refueling vapor recovery standards: 1998 and subsequent MY engine cars, LD trucks, and MD 6/29/95 Circks less than 8500 GVWR. 4/24/96 EO 6/29/95 Heavy duty vehicle exhaust emission standards for NOx: Amendments to standards and test procedures for 1985 and subsequent MY HD engines, amendments to emission control labels, amendments to Useful 6/29/95 Life definition and HD engines and in-use vehicle recalls. 6/29/95 6/29/95 SP commitment. 12/8/94 6/29/95 6/29/95 Periodic smoke inspection program: Delays start of PSIP from 1995 to 1996. 12/8/94 6/28/94	Antiperspirants and deodorants, consumer products, and aerosol coating products: Ethanol	
Low emission vehicle (LEV III) standards: Reactivity adjustment factors, introduction of medium-duty 9/28/95 WIEUS, window labels, and certification requirements and test procedures for LEVs. 9/195 Medium- and heavy-duty gasoline trucks: Expedited introduction of ultra-low emission medium-duty 9/195 vehicles and lower NOx emission standards for heavy-duty gasoline trucks to fulfill a 1994 ozone SIP 9/1/95 commitment. 9/1/95 Retrofit emission standards: all vehicle classes to be included in the alternate durability test plan, kit 7/27/95 procedures allowing manufacturers to disable specific OBDs if justified by law. 6/29/195 Gasoline vapor recovery systems: Revised certification and test procedures. 6/29/195 Onboard refueling vapor recovery standards: 1998 and subsequent MY engine cars, LD trucks, and MD 6/29/195 Heavy duty vehicle exhaust emission standards for NOX: Amendments to standards and test procedures 6/29/95 Feriodic smoke inspection program: Delays start of PSIP from 1995 to 1996. 12/8/94 Onboard diagnostics phase II: The Amendments clarify regulation language, ensure maximum 12/8/94 Periodic smoke inspection program: Delays start of PSIP from 1995 to 1996. 12/8/94 Onboard diagnostics phase II: The Amendments clarify regulation language, ensure maximum 12/8/94	exemption for all products, modifications to aerosol special requirements, modifications for	9/28/95
Medium- and heavy-duty gasoline trucks: Expedited introduction of ultra-low emission medium-duty 9/1/95 vehicles and lower NOx emission standards for heavy-duty gasoline trucks to fulfill a 1994 ozone SIP 9/1/95 Retrofit emission standards: all vehicle classes to be included in the alternate durability test plan, kit 7/27/95 procedures allowing manufacturers to disable specific OBDs if justified by law. 6/29/195 Gasoline vapor recovery systems: Revised certification and test procedures. 6/29/195 Onboard refueling vapor recovery standards: 1998 and subsequent MY engine cars, LD trucks, and MD 4/24/96 EO Heavy duty vehicle exhaust emission standards for NOx: Amendments to standards and test procedures 6/29/195 for 1985 and subsequent MY HD engines, amendments to emission control labels, amendments to Useful 6/29/95 Life definition and HD engines and in-use vehicle recalls. 6/29/95 Aerosol coatings regulation: The regulation meets California Clean Air Act requirements and a 1994 ozone 3/23/95 BIP commitment. 12/8/94 Onboard diagnostics phase II: The Amendments clarify regulation language, ensure maximum 12/8/94 effectiveness, and address manufacturer concerns regarding implementation. 9/22/94 Alternative control plan (ACP) for consumer products; Rexible by manufacturer that will minimize overall costs of emission reducton methods and programs.	Low emission vehicle (LEV III) standards: Reactivity adjustment factors, introduction of medium-duty	9/28/95
Retrofit emission standards: all vehicle classes to be included in the alternate durability test plan, kit 7/27/95 manufacturers to be allowed two years to validate deterioration factors under the test plan, update retrofit 7/27/95 Gasoline vapor recovery systems: Revised certification and test procedures. 6/29/95 Onboard refueling vapor recovery standards: 1998 and subsequent MY engine cars, LD trucks, and MD 4/24/96 EO Heavy duty vehicle exhaust emission standards for NOx: Amendments to standards and test procedures for 1985 and subsequent MY HD engines, amendments to emission control labels, amendments to Useful 6/29/95 Life definition and HD engines and in-use vehicle recalls. 6/29/95 Periodic smoke inspection program: Delays start of PSIP from 1995 to 1996. 12/8/94 Onboard diagnostics phase II: The Amendments clarify regulation language, ensure maximum 12/8/94 Alternative control plan (ACP) for consumer products: A voluntary, market-based VOC emissions cap 9/22/94 upon a grouping of consumer products, flexible by manufacturer that will minimize overall costs of emission 9/22/94 Dises fuel certification fuel, and amended commercial motor vehicle liquefied petroleum gas 9/22/94 upon a grouping of consumer products: The evaporative emission standards for medium- 12/8/94 Utility and lawn and garden equipment (UGLE) engines: Modification to emission standards for medium- 1/1/94 </td <td>Medium- and heavy-duty gasoline trucks: Expedited introduction of ultra-low emission medium-duty vehicles and lower NOx emission standards for heavy-duty gasoline trucks to fulfill a 1994 ozone SIP</td> <td>9/1/95</td>	Medium- and heavy-duty gasoline trucks: Expedited introduction of ultra-low emission medium-duty vehicles and lower NOx emission standards for heavy-duty gasoline trucks to fulfill a 1994 ozone SIP	9/1/95
Gasoline vapor recovery systems: Revised certification and test procedures. 6/29/95 Onboard refueling vapor recovery standards: 1998 and subsequent MY engine cars, LD trucks, and MD 6/29/1995 Witcks less than 8500 GVWR. 4/24/96 EO Heavy duty vehicle exhaust emission standards for NOx: Amendments to standards and test procedures for 1985 and subsequent MY HD engines, amendments to emission control labels, amendments to Useful 6/29/95 Life definition and HD engines and in-use vehicle recalls. 6/29/95 Aerosol coatings regulation: The regulation meets California Clean Air Act requirements and a 1994 ozone 3/23/95 Periodic smoke inspection program: Delays start of PSIP from 1995 to 1996. 12/8/94 Onboard diagnostics phase II: The Amendments clarify regulation language, ensure maximum 12/8/94 effectiveness, and address manufacturer concerns regarding implementation. 12/8/94 Alternative control plan (ACP) for consumer products: A voluntary, market-based VOC emissions cap upon a grouping of consumer products, flexible by manufacturer that will minimize overall costs of emission 9/22/94 regulations. 9/22/94 9/22/94 Utility and lawn and garden equipment (UGLE) engines: Modification to emission standards for medium-duty vehicles. 7/28/94 Off-road recreational vehicles: The emission control regulations for off-road motorcycles, all-terrain vehicles, go-karts, golf carts, and specialty vehicles.	Retrofit emission standards: all vehicle classes to be included in the alternate durability test plan, kit manufacturers to be allowed two years to validate deterioration factors under the test plan, update retrofit	7/27/95
Onboard refueling vapor recovery standards: 1998 and subsequent MY engine cars, LD trucks, and MD 6/29/1995 Heavy duty vehicle exhaust emission standards for NOx: Amendments to standards and test procedures for 1985 and subsequent MY HD engines, amendments to emission control labels, amendments to Useful 6/29/1995 Life definition and HD engines and in-use vehicle recalls. 6/29/95 Aerosol coatings regulation: The regulation meets California Clean Air Act requirements and a 1994 ozone SIP commitment. 3/23/95 Periodic smoke inspection program: Delays start of PSIP from 1995 to 1996. 12/8/94 Onboard diagnostics phase II: The Amendments clarify regulation language, ensure maximum effectiveness, and address manufacturer concerns regarding implementation. 12/8/94 Alternative control plan (ACP) for consumer products: A voluntary, market-based VOC emissions cap upon a grouping of consumer products, flexible by manufacturer that will minimize overall costs of emission specification fuel, and amended commercial motor vehicle liquefied petroleum gas regulations. 9/22/94 Utility and lawn and garden equipment (UGLE) engines: Modification to emission standards for medium-duty vehicles. 7/28/94 Off-road recreational vehicles: The emission control perchloroethylene emissions from dry cleaners: The measure to control perchloroethylene emissions from dry cleaners: The measure to control perchloroethylene emissions from dry cleaners: The measure to control perchloroethylene emissions from dry cleaners: The measure to control perchloroethylene emission of ethanol perchloroethylene from dry cleaners: The measure to co		6/29/95
Heavy duty vehicle exhaust emission standards for NOx: Amendments to standards and test procedures for 1985 and subsequent MY HD engines, amendments to emission control labels, amendments to Useful Life definition and HD engines and in-use vehicle recalls. 6/29/95 Aerosol coatings regulation: The regulation meets California Clean Air Act requirements and a 1994 ozone SIP commitment. 3/23/95 Periodic smoke inspection program: Delays start of PSIP from 1995 to 1996. 12/8/94 Onboard diagnostics phase II: The Amendments clarify regulation language, ensure maximum effectiveness, and address manufacturer concerns regarding implementation. 12/8/94 Alternative control plan (ACP) for consumer products: A voluntary, market-based VOC emissions cap upon a grouping of consumer products, flexible by manufacturer that will minimize overall costs of emission specification for CNG certification fuel, and amended commercial motor vehicle liquefied petroleum gas regulations. 9/22/94 Disel fuel certification: new specifications for diesel engine certification to emission test procedures, ECLs, defects warranty, quality-audit testing, and new engine compliance testing. 7/28/94 Evaporative emissions standards and test procedures: The evaporative emissions standards for medium-duty vehicles. 2/10/94 Off-road recreational vehicles: The emission control regulations for off-road motorcycles, all-terrain vehicles, go-karts, golf carts, and specialty vehicles. 1/1/94 Perchoroethylene from dry cleaners: The measure to control perchloroethylene emissions from dry cleaning operations. 9/9/93		
for 1985 and subsequent MY HD engines, amendments to emission control labels, amendments to Useful 6/29/95 Life definition and HD engines and in-use vehicle recalls. 3/23/95 Aerosol coatings regulation: The regulation meets California Clean Air Act requirements and a 1994 ozone 3/23/95 SIP commitment. 3/23/95 Periodic smoke inspection program: Delays start of PSIP from 1995 to 1996. 12/8/94 Onboard diagnostics phase II: The Amendments clarify regulation language, ensure maximum 12/8/94 Alternative control plan (ACP) for consumer products: A voluntary, market-based VOC emissions cap 9/22/94 upon a grouping of consumer products, flexible by manufacturer that will minimize overall costs of emission 9/22/94 Diesel fuel certification: new specifications for diesel engine certification fuel, amended oxygen 9/22/94 specification for CNG certification fuel, and amended commercial motor vehicle liquefied petroleum gas 9/22/94 regulations. 7/28/94 Utility and lawn and garden equipment (UGLE) engines: Modification to emission test procedures, ECLs, defects warranty, quality-audit testing, and new engine compliance testing. 7/28/94 Evaporative emissions standards and test procedures: The evaporative emissions standards for medium- duty vehicles. 1/1/94 Off-road recreational vehicles: The emission control regulations for off-road motorcycles, all-terrain ve		4/24/96 EO
Aerosol coatings regulation: The regulation meets California Clean Air Act requirements and a 1994 ozone 3/23/95 SIP commitment. 12/8/94 Periodic smoke inspection program: Delays start of PSIP from 1995 to 1996. 12/8/94 Onboard diagnostics phase II: The Amendments clarify regulation language, ensure maximum 12/8/94 effectiveness, and address manufacturer concerns regarding implementation. 12/8/94 Alternative control plan (ACP) for consumer products: A voluntary, market-based VOC emissions cap 9/22/94 upon a grouping of consumer products, flexible by manufacturer that will minimize overall costs of emission 9/22/94 Disel fuel certification: new specifications for diesel engine certification fuel, amended oxygen 9/22/94 specification for CNG certification fuel, and amended commercial motor vehicle liquefied petroleum gas 9/22/94 vehicles. 7/28/94 Off-road recreational vehicles: The emission control regulations for off-road motorcycles, all-terrain 1/1/94 Off-road recreational vehicles: The emission control perchloroethylene emissions from dry 10/1/93 Vehicles, go-karts, golf carts, and specialty vehicles. 10/1/93 Perchloroethylene from dry cleaners: The measure to control perchloroethylene emissions from dry 10/1/93 Vehicles, or small retailers bordering Nevada, flexibility in gasoline delivery time, calibrati	for 1985 and subsequent MY HD engines, amendments to emission control labels, amendments to Useful	6/29/95
Periodic smoke inspection program: Delays start of PSIP from 1995 to 1996. 12/8/94 Onboard diagnostics phase II: The Amendments clarify regulation language, ensure maximum 12/8/94 effectiveness, and address manufacturer concerns regarding implementation. 12/8/94 Alternative control plan (ACP) for consumer products: A voluntary, market-based VOC emissions cap upon a grouping of consumer products, flexible by manufacturer that will minimize overall costs of emission reduction methods and programs. 9/22/94 Diesel fuel certification: new specifications for diesel engine certification fuel, amended oxygen specification for CNG certification fuel, and amended commercial motor vehicle liquefied petroleum gas regulations. 9/22/94 Utility and lawn and garden equipment (UGLE) engines: Modification to emission test procedures, ECLs, defects warranty, quality-audit testing, and new engine compliance testing. 7/28/94 Evaporative emissions standards and test procedures: The evaporative emissions standards for medium-duty vehicles. 11/1/94 Perchloroethylene from dry cleaners: The measure to control perchloroethylene emissions from dry cleaning operations. 10/1/93 Wintertime oxygenate program: The Amendments to the control time period for San Luis Obispo County, exemption for small retailers bordering Nevada, flexibility in gasoline delivery time, calibration of ethanol blending equipment, gasoline oxygen content test method. 9/9/93 Off-oad fagnostic phase II 7/9/93	Aerosol coatings regulation: The regulation meets California Clean Air Act requirements and a 1994 ozone	3/23/95
Onboard diagnostics phase II: The Amendments clarify regulation language, ensure maximum 12/8/94 effectiveness, and address manufacturer concerns regarding implementation. 12/8/94 Alternative control plan (ACP) for consumer products: A voluntary, market-based VOC emissions cap upon a grouping of consumer products, flexible by manufacturer that will minimize overall costs of emission reduction methods and programs. 9/22/94 Diesel fuel certification: new specifications for diesel engine certification fuel, amended oxygen specification for CNG certification fuel, and amended commercial motor vehicle liquefied petroleum gas regulations. 9/22/94 Utility and lawn and garden equipment (UGLE) engines: Modification to emission test procedures, ECLs, defects warranty, quality-audit testing, and new engine compliance testing. 7/28/94 Evaporative emissions standards and test procedures: The evaporative emissions standards for mediumduty vehicles. 11/1/94 Perchloroethylene from dry cleaners: The emasure to control perchloroethylene emissions from dry cleaning operations. 10/1/93 Wintertime oxygenate program: The Amendments to the control time period for San Luis Obispo County, exemption for small retailers bordering Nevada, flexibility in gasoline delivery time, calibration of ethanol per/9/93 9/9/9/3 Urban transit buses: The amended regulation to tighten state NOx and particulate matter (PM) standards for 7/9/93		12/8/94
Alternative control plan (ACP) for consumer products: A voluntary, market-based VOC emissions cap upon a grouping of consumer products, flexible by manufacturer that will minimize overall costs of emission reduction methods and programs. 9/22/94 Diesel fuel certification: new specifications for diesel engine certification fuel, amended oxygen specification for CNG certification fuel, and amended commercial motor vehicle liquefied petroleum gas 9/22/94 Vitility and lawn and garden equipment (UGLE) engines: Modification to emission test procedures, ECLs, defects warranty, quality-audit testing, and new engine compliance testing. 7/28/94 Evaporative emissions standards and test procedures: The evaporative emissions standards for medium- duty vehicles. 2/10/94 Off-road recreational vehicles: The emission control regulations for off-road motorcycles, all-terrain vehicles, go-karts, golf carts, and specialty vehicles. 1/1/94 Perchloroethylene from dry cleaners: The measure to control perchloroethylene emissions from dry cleaning operations. 9/9/93 Wintertime oxygenate program: The Amendments to the control time period for San Luis Obispo County, exemption for small retailers bordering Nevada, flexibility in gasoline delivery time, calibration of ethanol blending equipment, gasoline oxygen content test method. 9/9/93 Onboard diagnostic phase II 7/9/93	Onboard diagnostics phase II: The Amendments clarify regulation language, ensure maximum	
Diesel fuel certification: new specifications for diesel engine certification fuel, amended oxygen specification for CNG certification fuel, and amended commercial motor vehicle liquefied petroleum gas regulations.9/22/94Vitility and lawn and garden equipment (UGLE) engines: Modification to emission test procedures, ECLs, defects warranty, quality-audit testing, and new engine compliance testing.7/28/94Evaporative emissions standards and test procedures: The evaporative emissions standards for medium- duty vehicles.2/10/94Off-road recreational vehicles: The emission control regulations for off-road motorcycles, all-terrain vehicles, go-karts, golf carts, and specialty vehicles.1/1/94Perchloroethylene from dry cleaners: The measure to control perchloroethylene emissions from dry cleaning operations.10/1/93Wintertime oxygenate program: The Amendments to the control time period for San Luis Obispo County, bending equipment, gasoline oxygen content test method.9/9/9/3Onboard diagnostic phase II7/9/93Urban transit buses: The amended regulation to tighten state NOx and particulate matter (PM) standards for for (10/02	Alternative control plan (ACP) for consumer products: A voluntary, market-based VOC emissions cap upon a grouping of consumer products, flexible by manufacturer that will minimize overall costs of emission	9/22/94
defects warranty, quality-audit testing, and new engine compliance testing. 1/28/94 Evaporative emissions standards and test procedures: The evaporative emissions standards for medium- duty vehicles. 2/10/94 Off-road recreational vehicles: The emission control regulations for off-road motorcycles, all-terrain vehicles, go-karts, golf carts, and specialty vehicles. 1/1/94 Perchloroethylene from dry cleaners: The measure to control perchloroethylene emissions from dry cleaning operations. 10/1/93 Wintertime oxygenate program: The Amendments to the control time period for San Luis Obispo County, exemption for small retailers bordering Nevada, flexibility in gasoline delivery time, calibration of ethanol blending equipment, gasoline oxygen content test method. 9/9/93 Onboard diagnostic phase II 7/9/93 Urban transit buses: The amended regulation to tighten state NOx and particulate matter (PM) standards for 6/10/02	Diesel fuel certification: new specifications for diesel engine certification fuel, amended oxygen specification for CNG certification fuel, and amended commercial motor vehicle liquefied petroleum gas	9/22/94
duty vehicles. 2/10/94 Off-road recreational vehicles: The emission control regulations for off-road motorcycles, all-terrain vehicles, go-karts, golf carts, and specialty vehicles. 1/1/94 Perchloroethylene from dry cleaners: The measure to control perchloroethylene emissions from dry cleaning operations. 10/1/93 Wintertime oxygenate program: The Amendments to the control time period for San Luis Obispo County, exemption for small retailers bordering Nevada, flexibility in gasoline delivery time, calibration of ethanol blending equipment, gasoline oxygen content test method. 9/9/93 Onboard diagnostic phase II 7/9/93 Urban transit buses: The amended regulation to tighten state NOx and particulate matter (PM) standards for 6/10/02	defects warranty, quality-audit testing, and new engine compliance testing.	7/28/94
vehicles, go-karts, golf carts, and specialty vehicles. 1/1/94 Perchloroethylene from dry cleaners: The measure to control perchloroethylene emissions from dry cleaning operations. 10/1/93 Wintertime oxygenate program: The Amendments to the control time period for San Luis Obispo County, exemption for small retailers bordering Nevada, flexibility in gasoline delivery time, calibration of ethanol blending equipment, gasoline oxygen content test method. 9/9/93 Onboard diagnostic phase II 7/9/93 Urban transit buses: The amended regulation to tighten state NOx and particulate matter (PM) standards for 6/10/02	duty vehicles.	2/10/94
cleaning operations. 10/1/93 Wintertime oxygenate program: The Amendments to the control time period for San Luis Obispo County, exemption for small retailers bordering Nevada, flexibility in gasoline delivery time, calibration of ethanol 9/9/93 blending equipment, gasoline oxygen content test method. 7/9/93 Onboard diagnostic phase II 7/9/93 Urban transit buses: The amended regulation to tighten state NOx and particulate matter (PM) standards for 6/10/02		1/1/94
Wintertime oxygenate program: The Amendments to the control time period for San Luis Obispo County, exemption for small retailers bordering Nevada, flexibility in gasoline delivery time, calibration of ethanol 9/9/93 blending equipment, gasoline oxygen content test method. 9/9/93 Onboard diagnostic phase II 7/9/93 Urban transit buses: The amended regulation to tighten state NOx and particulate matter (PM) standards for 6/10/02	Perchloroethylene from dry cleaners: The measure to control perchloroethylene emissions from dry	10/1/93
Onboard diagnostic phase II 7/9/93 Urban transit buses: The amended regulation to tighten state NOx and particulate matter (PM) standards for 6/10/02	Wintertime oxygenate program: The Amendments to the control time period for San Luis Obispo County, exemption for small retailers bordering Nevada, flexibility in gasoline delivery time, calibration of ethanol	9/9/93
Urban transit buses: The amended regulation to tighten state NOx and particulate matter (PM) standards for		7/9/93

Board Action	Hearing Date
1-year implementation delay in emission standards for utility engines	4/8/93
Non-ferrous metal melting: The Air Toxic Control Measure for emissions of cadmium, arsenic, and nickel	
from non-ferrous metal melting operations.	1/1/93
Certifications requirements for low emission passenger cars, light-duty trucks & medium duty vehicles	1/14/93
Airborne toxic control measure for emissions of toxic metals from non-ferrous metal melting	12/10/92
Periodic self-inspection program: Implemented state law establishing a periodic smoke self-inspection	12/10/92
program for fleets operating heavy-duty diesel-powered vehicles.	
Notice of general public interest for consumer products	11/30/92
Substitute fuel or clean fuel incorporated test procedures	11/12/92
New vehicle testing using CaRFG Phase 2 gasoline: The amendments require the use of CaRFG Phase 2	8/13/92
gasoline in the certification of exhaust emissions in new vehicle testing.	5/14/02
Standards and test procedures for alternative fuel retrofit systems	5/14/92
Alternative motor vehicle fuel certification fuel specification	3/12/92
Heavy-duty off-road diesel engines: The first exhaust emission standards and test procedures for heavy-duty off-road diesel engines beginning in 1996.	1/9/92
Consumer Products - Tier II: Tier II of regulations to reduce emissions from consumer products.	1/9/92
Wintertime oxygen content of gasoline: The regulation requiring the addition of oxygenates to gasoline	
during winter to satisfy federal Clean Air Act mandates for CO nonattainment areas.	12/1/91
CaRFG Phase 2: The CaRFG phase 2 specifications including lowering vapor pressure, reducing the sulfur,	
olefin, aromatic, and benzene content, and requiring the year-round addition of oxygenates to achieve	11/1/91
reductions in ROG, NOx, CO, oxides of sulfur (SOx) and toxics.	11/1/71
Low emissions vehicles amendments revising reactivity adjust factor (RAF) provisions and a RAF for	
M85 transitional low emission vehicles	11/14/91
Onboard diagnostic, phase II	11/12/91
Onboard diagnostics for light-duty trucks and light & medium-duty motor vehicles	9/12/91
Utility and lawn & garden equipment: The first off-road mobile source controls under the California Clean	
Air Act regulating utility, lawn and garden equipment.	12/1/90
Control for abrasive blasting	11/8/90
Roadside smoke inspections of heavy-duty vehicles: The regulations implementing state law requiring a	
roadside smoke inspection program for heavy-duty vehicles.	11/8/90
Consumer Products Tier I: Tier I of standards to reduce emissions from consumer products.	10/11/90
CaRFG Phase I: CaRFG Phase I reformulated gasoline regulations to phase-out leaded gasoline, reduce	9/1/90
vapor pressure, and require deposit control additives.	9/1/90
Low-emission vehicle (LEV) and clean fuels: The landmark LEV/clean fuel regulations which called for the	
gradual introduction of cleaner cars in California. The regulations also provided a mechanism to ensure the	9/1/90
availability of alternative fuels when a certain number of alternative fuel vehicles are sold.	
Evaporative emissions from vehicles: Modified test procedure to include high temperatures (up to 105 F)	8/9/90
and ensure that evaporative emission control systems function properly on hot days.	8/9/90
Dioxins from medical waste incinerators: The Airborne Toxic Control Measure to reduce dioxin emissions	7/1/90
from medical waste incinerators.	//1/90
CA Clean Air Act guidance for permitting: Approved California Clean Air Act permitting program	7/1/90
guidance for new and modified stationary sources in nonattainment areas.	
Consumer products BAAQMD	6/14/90
Medium duty vehicle emission standards: The three new categories of low emission MDVs, required	6/14/90
minimum percentages of production, and established production credit and trading.	
Medium-duty vehicles: The test procedures for medium-duty vehicles to require whole-vehicle testing	C/14/00
instead of engine testing. This modification allowed enforcement of medium-duty vehicle standards through	6/14/90
testing and recall.	
Ethylene oxide sterilizers: Airborne Toxic Control Measure to reduce ethylene oxide emissions from sterilizers and aerators.	5/10/90
Asbestos in serpentine rock: Airborne Toxic Control Measure for asbestos-containing serpentine rock in	[
surfacing applications.	4/1/90
Certification procedure for aftermarket parts	2/8/90
Antiperspirants and deodorants: First consumer products regulation, setting standards for antiperspirants	
and deodorants.	11/1/89
Residential woodstoves: Suggested control measure for the control of emissions from residential wood	
combustion.	11/1/89
On-Board Diagnostic Systems II: The regulations implement the second phase of on-board diagnostic	
requirements which alert drivers of cars, light-trucks and medium-duty vehicles when the emission control	9/1/89
system is not functioning properly.	

Board Action	Hearing Date
Cars and light-duty trucks: The regulations reduce ROG and CO emissions from cars and light trucks by 35	6/1/89
percent.	0/1/89
Architectural coatings: Suggested control measure to reduce ROG emissions from architectural coatings.	5/1/89
Chrome from cooling towers: Airborne Toxic Control Measure to reduce hexavalent chromium emissions	3/1/89
from cooling towers.	5/1/67
Reformulated Diesel Fuel: Regulations requiring the use of clean diesel fuel with lower sulfur and aromatic	11/1/88
hydrocarbons beginning in 1993.	11/1/00
Vehicle Recall: The regulations implement a recall program which requires auto manufacturers to recall and	0.44.40.0
fix vehicles with inadequate emission control systems (Vehicles are identified through in-use testing	9/1/88
conducted by the ARB).	
Suggested control measure for oil sumps: Suggested control measure to reduce emissions from sumps used	8/1/88
in oil production operations.	0/1/00
Chrome platers: Airborne Toxic Control Measure to reduce emissions of hexavalent chromium emissions	2/1/88
from chrome plating and chromic acid anodizing facilities.	_,,,,,,,
Suggested control measure for boilers: Suggested control measure to reduce NOx emissions from	9/1/87
industrial, institutional, and commercial boilers, steam generators and process heaters.	27 27 0 7
Benzene from service stations: The Airborne Toxic Control Measure to reduce benzene emissions from	7/1/87
retail gasoline service stations (Also known as Phase II vapor recovery).	
Agricultural burning guidelines: Amended existing guidelines to add provisions addressing wildland	11/1/86
vegetation management.	
Heavy-duty vehicle certification: Amended certification of heavy-duty diesel and gasoline-powered engines and vehicles to align with federal standards.	4/1/86
Cars and light-duty trucks: The regulations reduce NOx emissions from passenger cars and light-duty trucks by 40 percent.	4/1/86
Sulfur in diesel fuel: Removed exemption for small volume diesel fuel refiners.	6/1/85
On-Board Diagnostics I: The regulations require the use of on-board diagnostic systems on gasoline-	0, 2, 00
powered vehicles to alert the driver when the emission control system is not functioning properly.	4/1/85
Suggested control measure for wood coatings: Suggested control measure to reduce emissions from wood	
furniture and cabinet coating operations.	3/1/85
Suggested control measure for resin manufacturing: Suggested control measure to reduce ROG emissions	
from resin manufacturing.	1/1/85
	1

Appendix IV

Future Air Quality: PM2.5 Composition and Unmonitored Area Analysis

Introduction

This appendix contains supporting information for Chapter 5, including: 1) details on the method used to determine PM2.5 composition, and 2) the unmonitored area analysis. PM2.5 chemical speciation measurements were adjusted based on the U.S. EPA's recommended method, Sulfate, Adjusted Nitrate, Derived Water, Inferred Carbon Hybrid (SANDWICH). The details of this and the resulting speciation profiles for Chemical Speciation Network (CSN) sites are presented below. Also presented is a thorough analysis of the future air quality at all locations in the Basin. This unmonitored area analysis is needed due to the relatively sparse PM2.5 measurement network and the U.S. EPA's requirement that attainment must be demonstrated across the entire Basin.

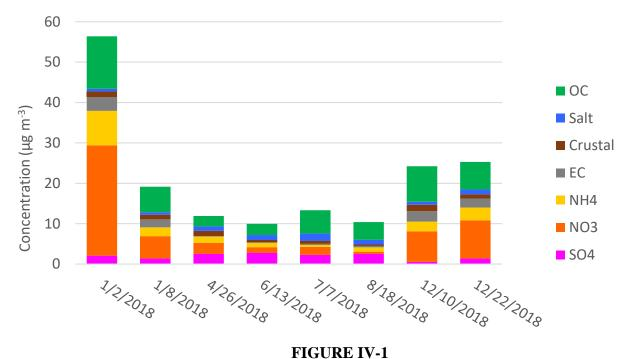
PM2.5 Composition

When determining PM2.5 composition, a significant source of uncertainty lies in the measurement of Organic Carbon (OC). OC as measured by a Speciation Air Sampling System (SASS) is believed to be highly uncertain with a mostly positive sampling artifact. The 6.7 Liter Per Minute (LPM) flow rate of the SASS used to collect OC is approximately 2.5 times lower than that of the FRM sampling system (16.7 LPM), which provides the official PM2.5 mass measurement. The slower flow rate in the SASS reduces the pressure drop across the filter and increases the adsorption of organic vapor on the quartz filter. The FRM sampler uses a Teflon filter for mass measurements which is much less subject to organic vapor adsorption. Therefore, for the same air mass, more OC can be collected by the SASS than the FRM sampler, often leading to an overbalance in the sum of the PM2.5 species relative to FRM mass. There are uncertainties in the measurements and the speciation analyses for all species; however, the greatest uncertainty in species concentration is generally associated with the measurement and analysis of OC.

The U.S. EPA recommends estimating uncertain OC concentrations through the SANDWICH material balance method (Frank, 2006).⁶⁵ According to the SANDWICH method, OC is estimated by mass balance, defined as the difference between the measured mass and the sum of all inorganic species, water and a filter blank of $0.2 \ \mu g/m^3$. The OC derived by mass balance is further constrained by a floor and a ceiling. The floor value is equal to the measured OC mass, except when the speciation mass exceeds FRM mass. In this case, the measured OC is scaled by the ratio of the FRM to speciation mass; this value then defines the OC floor. While the U.S. EPA's guidance recommends setting the ceiling to 0.8 times the FRM mass, this resulted in large OC

⁶⁵ Frank, N.H., 2006. Retained Nitrate, Hydrated Sulfates, and Carbonaceous Mass in Federal Reference Method Fine Particulate Matter for Six Eastern U.S. Cities. *Journal of Air & Waste Management Association*, 56:4, 500-511.

fractions that were not supported by the literature (Hayes et al., 2013).⁶⁶ Thus, the OC ceiling was lowered to 0.5 times the FRM mass, which is consistent with a previous study (Hayes et al., 2013). Figures IV-1 through IV-6 depict the species fractional splits for the 6 primary components and water vapor for the CSN sites, except Rubidoux, in 2018 after SANDWICH was applied. The corresponding figures for Rubidoux are presented in Chapter 5.



Anaheim Quarterly Top Two-Day 24-hour PM2.5 Mass and Chemical Components Concentrations in 2018

⁶⁶ Hayes, P.L., et al., (2013). Organic aerosol composition and sources in Pasadena, California, during the 2010 CalNex campaign. *Journal of Geophysical Research: Atmospheres*, 118:16, 9233-9257.

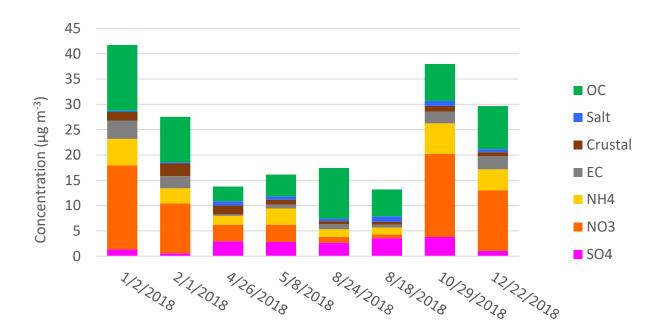


FIGURE IV-2 Los Angeles Quarterly Top Two-Day 24-Hour PM2.5 Mass and Chemical Components Concentrations in 2018

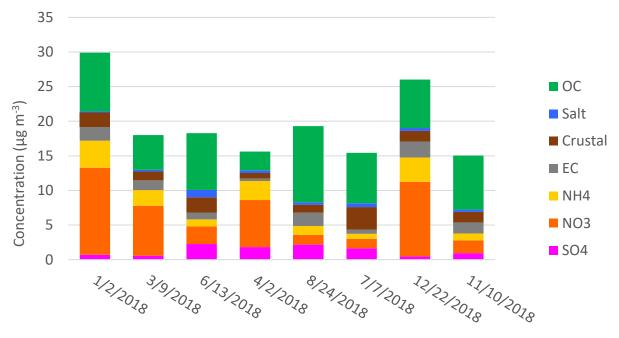


FIGURE IV-3 Fontana Quarterly Top Two-Day 24-Hour PM2.5 Mass and Chemical Components Concentrations in 2018

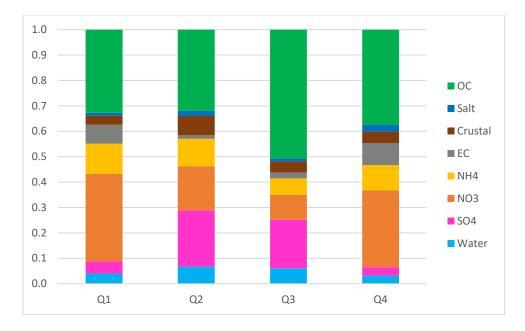


FIGURE IV-4 2018 Anaheim Top Two-Day Averaged PM2.5 Fraction After SANDWICH

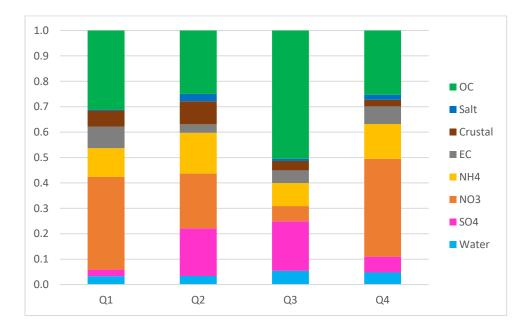
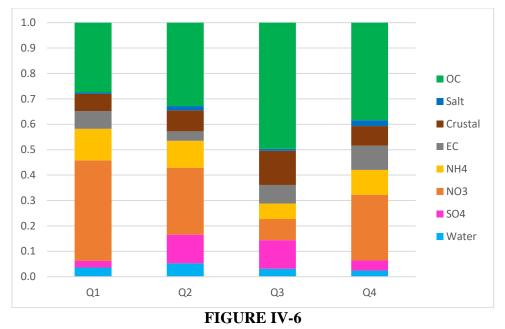


FIGURE IV-5 2018 Los Angeles Top Two-Day Averaged PM2.5 Fraction After SANDWICH



2018 Fontana Top Two-Day Averaged PM2.5 Fraction After SANDWICH

Unmonitored Area Analysis

The U.S. EPA modeling guidance recommends that the attainment demonstration include a formal analysis to confirm that all grid cells in the modeling domain meet the federal standard. Figure IV-7 presents the 24-hour PM2.5 base year design values interpolated to the spatial extent of the Basin. Monitoring sites are denoted by black dots. Several areas around Compton, the northwestern portion of Riverside County, and the southwestern portion of San Bernardino County depict grid cells exceeding 35 μ g/m³. Figure IV-8 shows an interpolated spatial representation of future model-predicted 24-hour design values in 2023. By 2023, Mira Loma, the PM2.5 24-hour design station, will attain the federal standard. Attainment of the standard in other areas, however, cannot be ascertained simply by examining these interpolated fields.

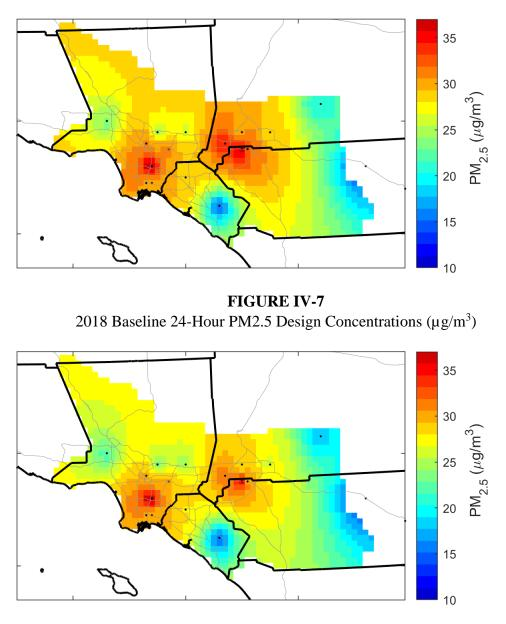


FIGURE IV-8 2023 Baseline 24-Hour PM2.5 Design Concentrations (µg/m³)

The unmonitored area attainment test requires assessing the impacts for 32 days per year, for five years, at each unmonitored grid cell, following the RRF method described in the U.S. EPA guidance (U.S. EPA, 2018).⁶⁷ The methodology used to assess the unmonitored grid cell impact is as follows. The speciation fractions throughout the Basin for each relevant species, except particle bound water, were estimated with a natural neighbor interpolation for each quarter based on the

⁶⁷ U.S. EPA, (2018). Modeling Guidance for Demonstrating Air Quality Goals for Ozone, PM2.5, and Regional Haze. <u>https://www3.epa.gov/ttn/scram/guidance/guide/O3-PM-RH-Modeling_Guidance-2018.pdf.</u>

2016-2018 speciation period. Natural neighbor is an interpolation method based on Voronoi tessellation.⁶⁸ While the four CSN sites encompass all areas of high PM concentrations in the Basin, it was necessary to create "pseudo stations" at the corners of the modelling domain to aid in extrapolation. Pseudo stations are fake monitoring stations placed outside the analysis boundary to reduce extrapolation uncertainties in the areas without monitoring stations. The species fractions at these pseudo stations were equivalent to the average fraction for each species. Speciation within the Basin was not appreciably affected by the pseudo stations, due to the CSN sites carrying greater weight in the natural neighbor interpolation. This interpolation method was selected as it has been shown to reproduce ozone concentrations in the Basin more accurately than an inverse distance weighted, inverse distance weight squared, nearest neighbor, or linear interpolation scheme (see Appendix 5, Chapter 5 of the 2016 AQMP, South Coast AQMD, 2017).⁶⁹ Figure IV-9 depicts the interpolated nitrate species fractions in quarters 1-4. The same interpolation method was applied to other PM components as well (not shown).

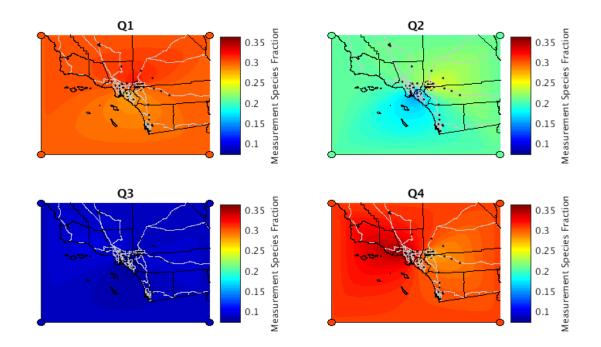


FIGURE IV-9

Interpolated Measurement Species Fractions for Nitrate (FRM Locations are Illustrated with Black Dots. CSN and Pseudo Stations are Illustrated with Circles)

⁶⁸ Sibson, R. (1981). "A brief description of natural neighbor interpolation (Chapter 2)". In V. Barnett (ed.). *Interpreting Multivariate Data*. Chichester: John Wiley. pp. 21–36.

⁶⁹ South Coast AQMD (2017), 2016 Air Quality Management Plan, Appendix V, Modeling and Attainment Demonstration. Available at:<u>http://www.aqmd.gov/docs/default-source/clean-air-plans/air-quality-management-plans/2016-air-quality-management-plan/final-2016-aqmp/appendix-v.pdf?sfvrsn=10.</u>

FRM data from 33 monitoring sites within the modeling domain were extracted from the U.S. EPA's AQS database for each year of the 5-year period. Data from stations without daily sampling were adjusted to simulate a daily sampling rate by filling in missing days with the nearest measured value. Therefore, the 8th highest value in each year represented the 98th percentile measurement for each station, regardless of the sampling frequency. The highest eight concentrations sampled in each quarter in each of the five years were selected to generate the data set. This resulted in 8 x 4 x 5 = 160 days of data for each of the 33 FRM stations. The quarterly interpolated species fractions were then applied to these days.

RRFs were calculated from the model output at each cell in the Basin using the same strategy employed for the station-specific analysis. However, the absence of measurement data between the stations did not allow for the use of selection criteria to filter out days where model performance was inadequate. Quarterly RRFs for nitrate are presented in Figure IV-10. RRFs for all other species are presented in Attachment 1. Future 24-hr PM2.5 species concentrations for each of the five years were derived by multiplying the interpolated species concentrations by the quarterly RRFs.

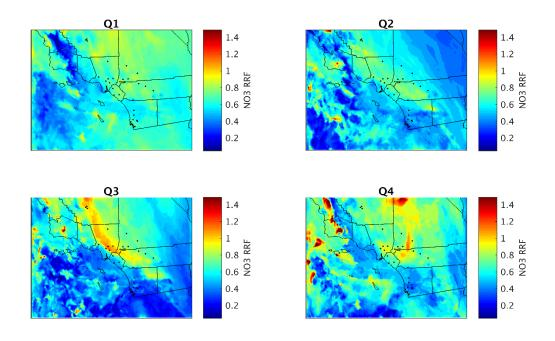


FIGURE IV-10 2023 RRFs for Nitrate

Particle-bound water was calculated and then summed along with all species concentrations and a filter blank to generate total PM2.5 mass for each of the 160 days. The eighth-highest value at each

grid cell was then selected for each year and a 5-year weighted-average was applied to generate a projected 24-hour design value at each grid-cell within the Basin. The projected 24-hour design values for 2023 are presented in Figure IV-11. Figure IV-12 presents the 2018 base-year design values for comparison. As expected, the design concentrations in 2023 are much lower across the Basin. Excluding the area surrounding Compton, the highest 24-hour PM2.5 design concentration is predicted in the grid cell immediately north of the Mira Loma monitoring station. Thus, the entire Basin is anticipated to achieve attainment in 2023 except for Compton using a regional photochemical modeling and unmonitored area analysis. The attainment of Compton is addressed in Chapter 5 and Appendix V using the supplemental weight of evidence approach. Therefore, the entire Basin including Compton is expected to attain the 2006 24-hour PM2.5 standard in 2023.

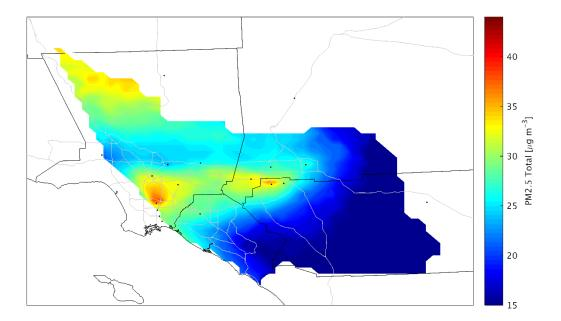


FIGURE IV-11 2023 Projected 24-Hour Design Values

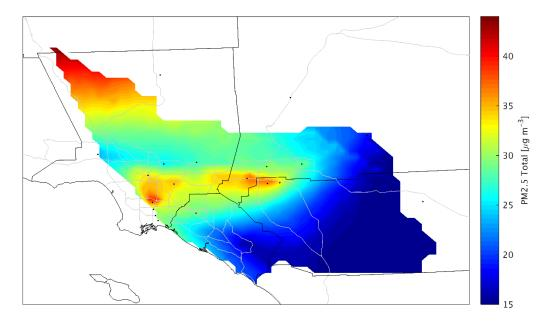


FIGURE IV-12 2018 Baseline 24-Hour Design Values

Appendix V

Compton PM2.5 Attainment Demonstration

Introduction

As detailed in Chapter 5, Compton does not show attainment in 2023 with the chemical transport modeling-based attainment demonstration. However, a suite of technical analyses using ambient measurements strongly suggests that Compton will attain in 2023, if not earlier. In such instances, where the model and prevailing evidence do not align, U.S. EPA guidance allows for a "weight of evidence" assessment in order to project attainment (U.S. EPA, 2018).^[70] Several analyses are presented herein which demonstrate that Compton's base year design value was anomalous and that attainment by 2023 is highly probable. Consistent with U.S. EPA guidance for attainment dates in the near future, ambient data and emissions trends carry the most weight in the analysis. Additional analyses, focusing on meteorological factors and localized emission sources, are presented. Chapter V provides a high-level summary of the results of these analyses whereas Appendix V provides a more comprehensive description of the established methodologies, results, and supplementary details.

PM2.5 trends measured at Compton

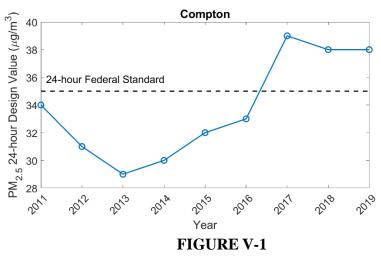
The FRM PM2.5 measurements at Compton began on Dec. 23, 2008. All PM2.5 three-year design values recorded at Compton are shown in Figure V-1. All design values recorded before 2017 were below the PM2.5 24-hour federal standard, while PM2.5 design values in 2017, 2018, and 2019 exceed the PM2.5 24-hour federal standard.

The PM2.5 exceedances during 2017-2019 were caused by the remarkably high annual 98th percentile daily FRM PM2.5 measured in 2017. The annual 98th percentile daily FRM PM2.5 data during 2009-2019 are presented in Figure V-2. For all years except 2017, the value ranges from between 24.0 to 37.7 μ g/m³, either below or very close to the 24-hour federal standard. The annual 98th percentile daily FRM PM2.5 in 2017 was 53.4 μ g/m³, which is 69% higher than the average of the 98th percentile values in all other years.

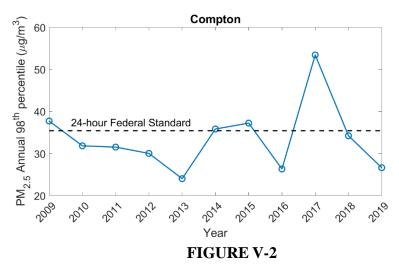
The high value for the annual 98th percentile daily FRM PM2.5 in 2017 was driven by three unusually high daily FRM PM2.5 concentrations. All daily FRM PM2.5 concentrations measured in Dec. 2008-Jun. 2020 are shown in Figure V-3. The overall 98th percentile of these data is 32.7 μ g/m³, which is below the 24-hour federal PM2.5 standard. In April 2019, the FRM PM2.5 at Compton changed from a one-in-three-days sampling schedule to a daily sampling schedule. Therefore, in 2017, the annual 98th percentile daily FRM PM2.5 relies on the third highest value recorded in that year. The three highest daily PM2.5 concentrations measured in 2017 are highlighted with red circles in the figure. They were recorded on Dec. 24th, Dec. 27th, and Jan. 1st, 2017 with values of 66.7, 57.6, and 53.4 μ g/m³, respectively. With the exception of the FRM PM2.5

⁷⁰ H-U.S. EPA, (2018). Modeling Guidance for Demonstrating Air Quality Goals for Ozone, PM2.5, and Regional Haze. https://www3.epa.gov/ttn/scram/guidance/guide/O3-PM-RH-Modeling_Guidance-2018.pdf.

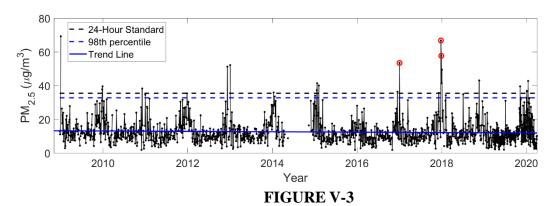
concentrations ever recorded at the Compton station—66 to 103% higher than the overall 98th percentile of all PM2.5 concentrations measured at the Compton station.



PM2.5 Design Values Measured at the Compton Station

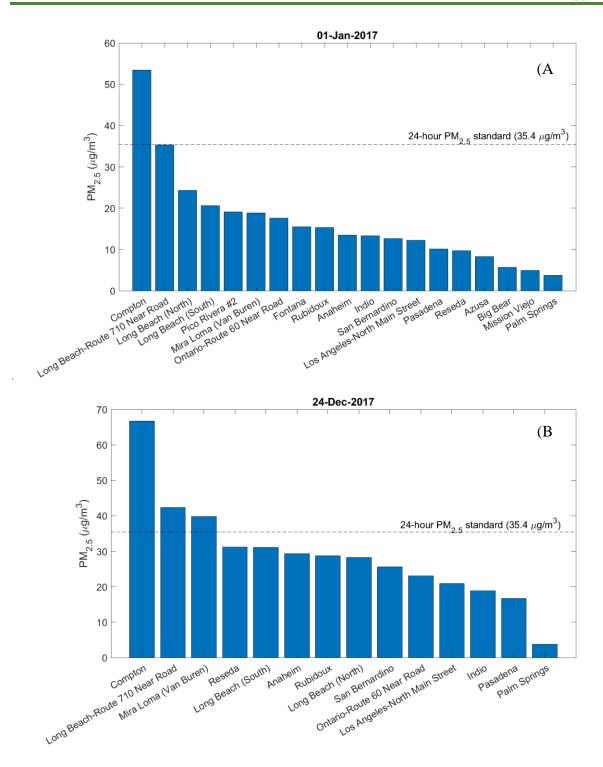


Annual 98th Percentile Daily FRM PM2.5 Concentrations Measured at the Compton Station



Daily FRM PM2.5 Concentrations Measured at the Compton Station. The three highest PM2.5 concentrations in 2017 are highlighted with red circles. The 98th percentile of all historical PM2.5 measurements at Compton is shown on the plot.

FRM PM2.5 concentrations measured at all stations in the South Coast AQMD's jurisdiction on Jan. 1st, Dec. 24th, and Dec. 27th, 2017 are presented in Figure V-4. Since daily sampling is not conducted at every station, the number of stations that have FRM PM2.5 measurements available vary by date. On Jan. 1st, 2017, as shown in Figure V-4(a), the highest PM2.5 concentration was shown in Compton, which is about 51% higher than the second highest PM2.5 concentration measured in the Basin (at the Long Beach – Route 710 Near Road station). Except for these two stations, PM2.5 concentrations at all other stations in the South Coast AQMD jurisdiction were below 25 µg/m³. This indicates that the high PM2.5 concentrations at Compton on Jan 1st, 2017 was likely caused by a local emission source. On Dec 24th, concentrations in Compton were significantly higher than any other stations in the region, indicating the presence of a localized PM2.5 event. The high PM2.5 concentrations at Compton on Dec. 27th, 2017 was likely caused by regional events, such as unfavorable meteorological conditions or widespread residential wood burning as concentrations in Compton were similar to recorded values in nearby Long Beach stations. Subsequent analyses presented in this document provide additional evidence to support these assertions.



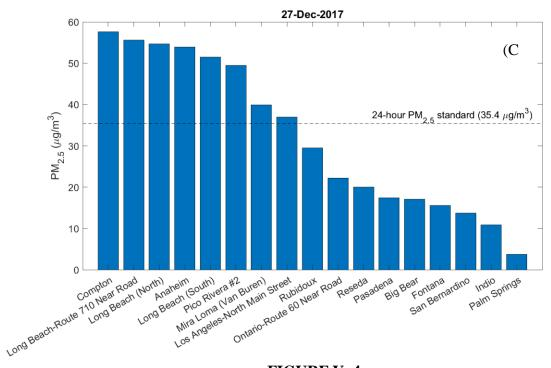


FIGURE V-4

FRM PM2.5 Concentrations Measured at All Stations in the South Coast AQMD's Jurisdiction on (A) Jan. 1st, 2017, (B) Dec. 24th, 2017, And (C) Dec. 27th, 2017

Meteorology on Dec. 24th and Dec. 27th, 2017 was unusual and highly favorable for accumulating PM2.5

The meteorological potential to accumulate PM2.5 was evaluated using North American Mesoscale (NAM) forecast products. (National Centers for Environmental Information, 2020) 12 Universal Time Coordinate (UTC) forecast cycle with 12 km grid resolution forecasts were coupled with PM2.5 measurements at Compton between 2009-2020. Only cold months (October through March) were employed in the analysis. The goal of this effort is to evaluate the typicality of the meteorology associated with the three highest PM days in 2017. In addition to the three 2017 days of interest, December 16, 2018 is included as a benchmark case for wood smoke influence, since the day had an anomalously high wood smoke presence as marked by high levels of levoglucosan, a by-product of wood burning.

Table V-1 shows the meteorological variables that were analyzed. We used correlations between PM2.5 measurements at Compton and each meteorological variable and percentile calculations to define a weather influence 'wxInfluence' score. This score indicates the extent to which the set of meteorological conditions is favorable for the accumulation of PM2.5, with higher numbers indicating more favorable conditions. Since the NAM model has a 12 km resolution, this analysis will not capture any micrometeorological effects, but the relationship between the weather

variables and PM2.5 is specific to patterns at Compton. Note that 'SameDay' in the variable name indicates that the variable represents the day of the observations and 'PreviousEve' represents the weather the evening before the observation. Weather data was aggregated this way because weather and PM2.5 concentrations from one day can influence the PM2.5 concentrations on the following day. Similarly, 'ThreeDay' variables are aggregations of weather variables for the day of the observation and the two prior days.

		inally included	iii aiiai jo			
Aggregated Variable	Units	Aggregation	Hours	NAM Variable		
PreviousEve10mWindspeed (Windspeed at 10 m height)	m/s	mean	16 to 23	UGRD_10maboveground, VGRD_10maboveground		
SameDay10mWindspeed (Windspeed of 10 m height)	m/s	mean	0 to 23	UGRD_10maboveground, VGRD_10maboveground		
PreviousEveWindspeed850mb (Windspeed at 850 mb)	m/s	mean	16 to 23	UGRD_850mb,VGRD_850 mb		
SameDayWindspeed850mb (Windspeed at 850 mb)	m/s	mean	0 to 23	UGRD_850mb,VGRD_850 mb		
PreviousEveMinTemp (Temperature)	К	min	16 to 23	TMP_2maboveground		
PreviousEveMaxTemp (Temperature)	К	max	16 to 23	TMP_2maboveground		
SameDayMinTemp (Temperature)	К	min	0 to 23	TMP_2maboveground		
SameDayMaxTemp (Temperature)	К	max	0 to 23	TMP_2maboveground		
PreviousEvePrecip (Precipitation)	kg/m^2	sum	16 to 23	APCP_surface		
SameDayPrecip (Precipitation)	kg/m^2	sum	0 to 23	APCP_surface		
PreviousEveVent (Ventilation)	m^2/s	mean	16 to 23	VRATE_planetaryboundar ylayer		
SameDayVent (Ventilation)	m^2/s	mean	0 to 23	VRATE_planetaryboundar ylayer		

 TABLE V-1

 Weather variables initially included in analysis

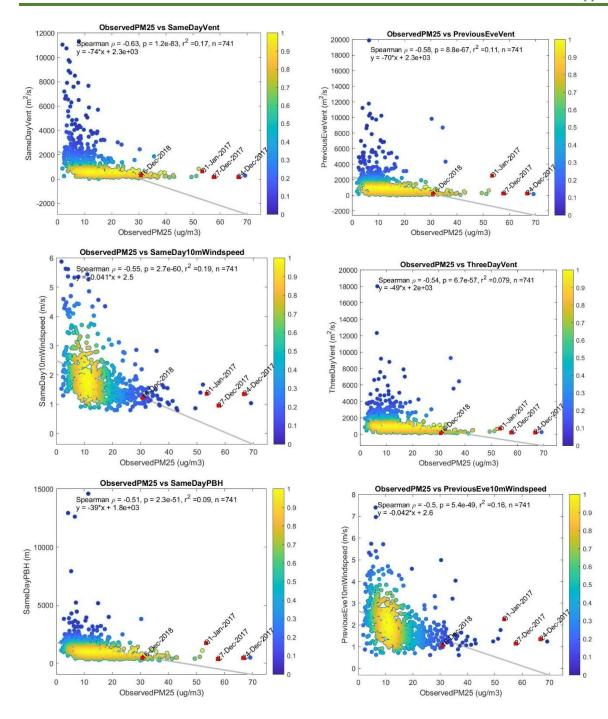
ThreeDayVent	m^2/s	mean	0 to 23	VRATE_planetaryboundar			
(Ventilation)				ylayer			
PreviousEvePBH	m	max	16 to	HPBL_surface			
(Planetary Boundary Height)			23				
SameDayPBH	m	max	0 to 23	HPBL_surface			
(Planetary Boundary Height)							
PreviousEveUwind	m/s	mean	16 to	UGRD_10maboveground			
(East-west component of wind at 10			23				
m height)							
SameDayUwind	m/s	mean	0 to 23	UGRD_10maboveground			
(East-west component of wind at 10							
m height)	,		1-				
PreviousEveVwind	m/s	mean	16 to	VGRD_10maboveground			
(North-sound component of wind at			23				
10 m height)	,		0.00				
SameDayVwind	m/s	mean	0 to 23	VGRD_10maboveground			
(North-sound component of wind at							
10 m height)	0/		16.				
PreviousEveRH	%	mean	16 to	RH_2maboveground			
(Relative humidity)	0/		23	DII Qual and a second			
SameDayRH	%	mean	0 to 23	RH_2maboveground			
(Relative humidity) PreviousEveDSWRF	W/m^2		16 to	DEWDE autoac			
	W/III^2	mean	23	DSWRF_surface			
(Downwelling shortwave radiation flux)			23				
SameDayDSWRF	W/m^2	mean	0 to 23	DSWRF_surface			
(Downwelling shortwave radiation	W/III 2	mean	0 10 25	Down Surrace			
flux)							
PreviousEveVwind850mb	m/s	mean	16 to	VGRD_850mb			
(North-south component of wind at		moun	23				
850 mb)							
SameDayVwind850mb	m/s	mean	0 to 23	VGRD_850mb			
(North-south component of wind at							
850 mb)							
PreviousEveUwind850mb	m/s	mean	16 to	GRD_850mb			
(East-west component of wind at			23				
850 mb)							
SameDayUwind850mb	m/s	mean	0 to 23	GRD_850mb			
(East-west component of wind at							
850 mb)							

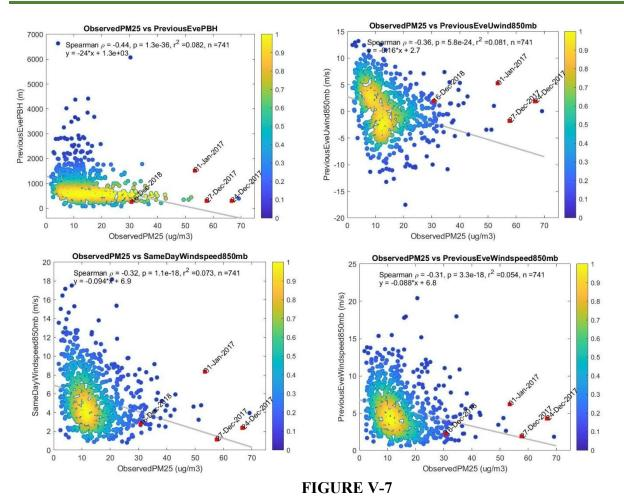
The Spearman rho (a non-parametric measure of correlation) was calculated between PM2.5 at Compton and each of the variables in Table V-1. The Spearman rho is the Pearson correlation coefficient computed using the ranks of the data instead of the numerical values. The Spearman rho reflects the strength of monotonic relationships, including linear and non-linear relationships (Wilks, 2011). The variables were ranked by the absolute value of the Spearman rho. The ten most-correlated weather variables from Table V-1 are shown in Table V-2. Figure V-7 show scatter density plots of each of these variables with PM2.5.

TABLE V-2

Ten weather variables most strongly correlated with PM2.5 (sample size of 741 observations). See Table V-1 for more detailed descriptions of the variables.

Weather Variable	Abs(Spearma n rho)	Spearma n rho	Spearmans P value	r ²	slope	intercept
SameDayVent	0.63	-0.63	0.00	0.1 7	- 74.17	2269.62
PreviousEveVent	0.58	-0.58	0.00	0.1 1	- 69.97	2342.84
SameDay10mWindspeed	0.55	-0.55	0.00	0.1 9	-0.04	2.49
ThreeDayVent	0.54	-0.54	0.00	0.0 8	- 49.13	2024.39
SameDayPBH	0.51	-0.51	0.00	0.0 9	- 39.18	1773.73
PreviousEve10mWindspeed	0.50	-0.50	0.00	0.1 6	-0.04	2.64
PreviousEvePBH	0.44	-0.44	0.00	0.0 8	- 24.18	1290.06
PreviousEveUwind850mb	0.36	-0.36	0.00	0.0 8	-0.16	2.74
SameDayWindspeed850mb	0.32	-0.32	0.00	0.0 7	-0.09	6.92
PreviousEveWindspeed850 mb	0.31	-0.31	0.00	0.0 5	-0.09	6.78





Density Scatter Plots of PM2.5 and the Weather Variables in Table V-2. The color bars indicate the relative density of data points next to each other, as data can be plotted on top of each other in scatter plots.

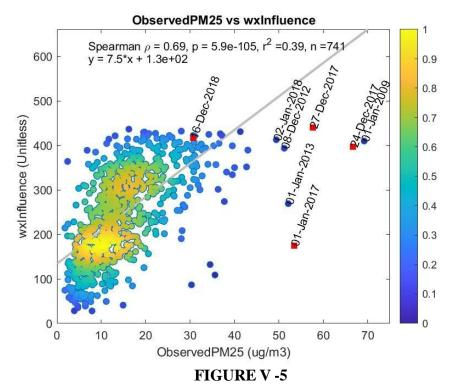
weighted А score representing favorability for high PM2.5 the $(Favorability_{date i, weather variable j})$ was created for each variable for each day during October-March from 2009 through March of 2020. A total of 741 days were included in this analysis, since scores were not able to be calculated for 42 days that had missing NAM data. For variables with a positive Spearman rho ($\rho_{weather variable i}$), we multiplied the percentile of the weather variable within its distribution for all days (excluding the three dates of interest and December 16th, 2018) by the Spearman rho. For variables with a negative Spearman rho, the score of favorability for high PM2.5 was created by multiplying 100 minus the percentile by the absolute value of the Spearman rho.

For $\rho_{weather variable j} \geq 0$:

Favorability_{date i,weather variable j} = $\rho_{weather variable j} * percentile_{date i,weather variable j}$ For $\rho_{weather variable j} < 0$:

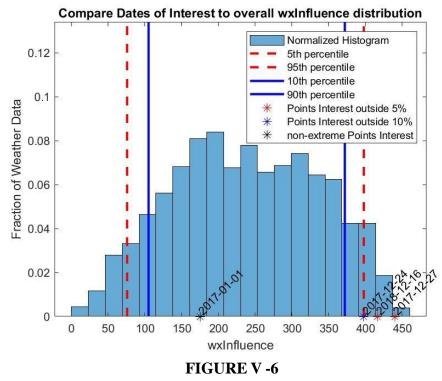
Favorability_{date i,weather variable j}

= $abs(\rho_{weather variable j}) * (100 - percentile_{date i, weather variable j})$ The variables with negative Spearman rho were calculated with this method so that a larger score of favorability consistently indicates that PM2.5 is more likely to be higher, regardless of the sign of the correlation. An overall favorability score variable 'wxInfluence' for a given day was calculated by adding up the favorability score for each variable in Table V-2 for that day. The hypothetical upper bound of the wxInfluence value on any given day is 1000 and would only happen if all variables in Table V-2 had Spearman rho's with an absolute value of 1 and each weather variable in Table V-2 was at its extreme percentile that favored PM2.5 accumulation. $wxInfluence_{date_i} = \sum_{weather variable j=1}^{10} Favorability_{date i,weather variable j}$ December 27, 2017, December 16, 2018, and December 24, 2017 have percentile values of 99.81, 97.91, and 94.98, respectively, indicating that meteorological conditions on these days were unusually favorable for the accumulation of high concentrations of PM2.5. In other words, the weather influence score was higher on December 27, 2017 than 99.81% of days between 2009 and 2020. Figure V-5 shows the density scatter plot of wxInfluence versus PM2.5 concentration (including only the days that have PM2.5 observations). Note that the weather influence score was calculated for days even without PM2.5 observations. The Spearman rho correlation of wxInfluence and PM2.5 is 0.69 and is statistically significant.



Density Scatter Plot of Observed PM2.5 and Wxinfluence Score. The red squares indicate the values for the dates of interest. The dates of interest and all dates with PM2.5 concentrations above $45 \ \mu g/m^3$ are individually labeled. The color bar indicates the relative density of data points next to each other, as data can be plotted on top of each other in scatter plots.

Figure V-6 shows the distribution of the wxInfluence variable with the four dates of interest overlaid on the distribution. This figure indicates that the high PM on December 27, 2017 was likely driven by meteorology, but the high PM on Jan. 1 was not likely to be driven by meteorology. High concentrations recorded on December 24th were likely partially driven by meteorology, as indicated by its weather influence score being in the top 5%. However, the contribution from local emissions on December 24th was also significant, as it was the second highest PM2.5 value ever recorded at Compton.



Distribution of Wxinfluence Score with Dates of Interest Overlaid.

A model developed to predict PM2.5 at Compton suggests that remarkably high PM2.5 concentrations in Compton on Jan 1st, Dec. 24th, and Dec 27th, 2017 were caused by unusual or atypical sources

Machine learning techniques were used to create a backcasting model for PM2.5 at Compton using the record of Compton PM2.5 observations during 2009-2020 as training data, with meteorological and calendar parameters along with traffic flow data as predictor variables. The model was restricted to the months of October through March. The influence of meteorology on PM2.5 concentrations is represented in the model by meteorological forecast data from the North American Mesoscale (NAM) model (National Centers for Environmental Information, 2020). The influence of human behavior on PM2.5 concentrations is represented in the model by calendar-based patterns such as day of week and proximity to holidays. We used the Matlab Regression

Learner® software to train the machine learning model. This software allows many predictor variables to be included and removed to allow the user to find combinations of predictor variables that improve the model performance and provides a comprehensive set of machine learning model techniques.

A list of all dates from January 1, 2009 through March 31, 2020 occurring during the months of October through March define the period of interest for this model (2095 dates). The three dates of interest in 2017 and December 16th, 2018 were removed, leaving 2091 dates. Of the remaining dates, 20% (418 dates) were randomly selected as the validation set, i.e., held out. All remaining dates (1673 dates) were designated as potential training dates. Dates with either missing NAM or PM2.5 data or indications of wildfire smoke (via the Hazard Mapping System and South Coast AQMD wildfire smoke advisory records) were removed, leaving a training data set of 584 dates. The Spearman rho correlation was calculated between observed PM2.5 in the training data and each of the variables in Table V-1. Of the 27 weather variables considered for training the machine learning model, 21 had a statistically significant Spearman rho correlation coefficients. For each of these 21 variables, an additional 'Favorability' variable was calculated for each day, which was the absolute value of the Spearman rho multiplied by the percentile of the weather variable value within the distribution of the training data. For variables with a negative Spearman rho, 100 minus the percentile was used instead of the percentile so that larger values always indicate conditions that are more favorable for higher PM2.5 concentrations. Several calendar parameters were used as predictor variables, such as year, month name (categorical variable), holidays, etc. CalTrans Performance measurement system (PeMS) traffic data for a monitor on the I-710 freeway near the Compton site for November 15, 2019 through February 14, 2020 were used to calculate day-ofweek average truck flow and non-truck vehicle flow values. Vehicle flow values for each day of week during non-holiday periods, on holidays, and near holidays were calculated separately. These vehicle flow averages were then assigned by day of week and near-holiday status for the full time period of the training data.

Several machine learning algorithms were initially tested, and the Exponential Gaussian Process Regression algorithm consistently performed best for both the Compton PM2.5 model and the levoglucosan model (detailed below). An Exponential Gaussian Process Regression model was tested using several combinations of predictor variables. The final model includes the variables listed in Table V-3.

The model was used to predict PM2.5 for the 418 held-out dates as well as the three 2017 dates of interest and December 16, 2018, the day with the extremely high levoglucosan concentration. A scatter plot of observations versus predictions is given in Figure V-8. For the held-out dates (excluding the dates of interest), the RMSE is 4.76 with an r^2 of 0.70. These held-out dates were not used to train the model so they are an independent dataset for validation purposes. Figure V-9 is a plot of the residuals as a function of measured PM2.5 concentration. Figure V-9 indicates that

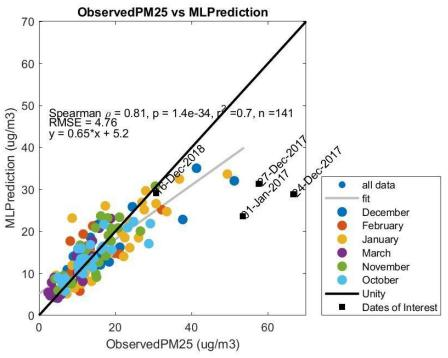
the residual generally increases with concentration and the residuals for the 2017 dates of interest are larger than any of the held-out data. The model performed well in predicting the PM2.5 concentration on December 16, 2018—the day with extremely high levoglucosan concentration; the residual for this date was relatively small, while the residuals are quite large for the three 2017 dates of interest. All of the December dates of interest had similar weather in terms of favorability for high PM2.5 accumulation. This suggests that even if we take meteorology and calendar parameters into account, the model still underpredicts these high values, which suggests that unusual or unaccounted emission sources are influencing concentrations on exceedance days.

In conclusion, the machine learning model predicts PM levels that are in reasonable agreement with measurements (Figure V-8), however, it failed to reproduce the three high PM days in question. This indicates that typical meteorology and seasonality represented by day of a year did not drive the exceptionally high concentrations recorded in Compton, and it is likely that local episodic emissions contributed to the high PM levels in Compton on the three highest days in 2017.

Variable	Description
SameDay10mWindspeed	Average windspeed at a height of 10 m on the date
	of the observation.
PreviousEveWindspeed850mb	Average windspeed at 850 mb the evening before
	the date of the observation.
SameDayWindspeed850mb	Average windspeed at 850 mb on the date of the
	observation.
PreviousEveMinTemp	Minimum temperature the evening before the date
	of the observation.
PreviousEveVwind	Average north/south component of the wind the
	evening before the date of the observation.
SameDayVwind	Average north/south component of the wind on the
	date of the observation.
SameDayRH	Average relative humidity on the date of the
	observation.
SameDayDSWRF	Average downwelling shortwave radiation flux on
	the date of the observation.
PreviousEveUwind850mb	Average east/west component of the wind at 850
	mb the evening before the date of the observation.
PreviousEve10mWindspeedFavorabili	Average 'favorability' of windspeed at a height of
ty	10 m the evening before the date of the observation.

TABLE V-3Final variables included in model

SameDayWindspeed850mbFavorabilit yAverage 'favorabilit the datSameDayPrecipFavorabilityAverage 'favorability	explanation of 'favorability' calculation. ility' of windspeed at 850 mb on te of the observation. ility' of precipitation on the date the observation.
y the dat SameDayPrecipFavorability Average 'favorab	ility' of windspeed at 850 mb on te of the observation. ility' of precipitation on the date
y the dat SameDayPrecipFavorability Average 'favorab	te of the observation. ility' of precipitation on the date
SameDayPrecipFavorability Average 'favorab	ility' of precipitation on the date
of	the observation
	ility' of ventilation on the date of
	he observation.
ThreeDayVentFavorability Average 'favorabi	ility' of ventilation on the date of
the observation of the observati	ion and the two prior days.
PreviousEvePBHFavorability Average 'favor	ability' of planetary boundary
height the eve	ning before the observation.
SameDayPBHFavorability Average 'favor	ability' of planetary boundary
height on the	ne date of the observation.
SameDayVwindFavorability Average 'favorab	pility' of north/south component
of wind at a hei	ght of 10 m on the date of the
	observation.
Year	Year
Weekend 1 on Saturday	y and Sundays; 0 otherwise.
HolidayTypeCode 0 on non-holidays	s, 2 on Thanksgiving, December
25, and January	y first. 1 on all other holidays.
ProximityToMajorHoliday 0 on holidays, -4	if 4 or more days before or after
major holidays1	if the day before or after a major
ho	liday, and so on.
Eve Binary variable =	1 for December 24 and
December 31,	
	0 otherwise.
TruckFlow Truck Flow from	n PEMS data for a monitor near
Compton Site. Ave	erages calculated by day-of-week
and r	near-holiday status.
NonTruckFlow Non-Truck Vehic	cle Flow from PEMS data for a
monitor near Com	pton Site. Averages calculated by
-	k and near-holiday status.





Comparison of Observations and Model Predictions for PM2.5 at Compton. The dates of interest were not used to determine the fit and statistical values in the figure.

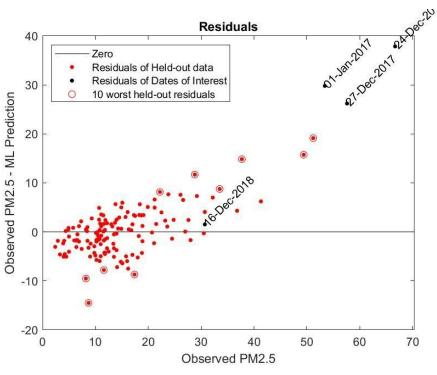


FIGURE V-8

Residuals of Model Predictions as A Function of Observations of PM2.5 at Compton.

Fireworks contributed to the high PM2.5 concentration on Jan 1st, 2017

To show the potential impact of fireworks on high PM2.5 in Compton on Jan 1st, 2017, we analyzed PM2.5 FRM filter samples using X-Ray Fluorescence (XRF) for concentrations of 50 inorganic and metal species. All species analyzed by the XRF are listed in Table V-5. We analyzed PM2.5 FRM filters collected during July 4th and 5th, 2017 and 2018, and the PM2.5 FRM filter collected at Compton on Jan 1st, 2017. A complete list of sampling dates and stations of all FRM filters analyzed with XRF can be found in Table V-4.

Sample Date	Sample Date	Events
7/4/2017	Anaheim	Independence Day
7/4/2017	Ontario-Route 60 Near Road	Independence Day
7/4/2017	Los Angeles-North Main Street	Independence Day
7/5/2017	Ontario-Route 60 Near Road	Independence Day
7/5/2017	Mira Loma	Independence Day
7/5/2017	Rubidoux	Independence Day
7/4/2018	Anaheim	Independence Day
7/4/2018	Azusa	Independence Day
7/4/2018	Compton	Independence Day
7/4/2018	Pico Rivera #2	Independence Day
7/5/2018	Ontario-Route 60 Near Road	Independence Day
7/5/2018	Anaheim	Independence Day
7/5/2018	Mira Loma	Independence Day
1/1/2017	Compton	New Year

TABLE V-4

List of sampling dates and stations of all FRM filters analyzed with XRF.

List of	List of inorganic and metal species analyzed by XRF.					
	CAS			CAS		
Species	Number		Species	Number		
Na	7440-23-5		Y	7440-65-5		
Mg	7439-95-4		Zr	7440-67-7		
Al	7429-90-5		Nb	7440-03-1		
Si	7440-21-3		Mo	7439-98-7		
Р	7723-14-0		Rh	7440-18-8		
S	7704-34-9		Pd	7440-05-3		
Cl	7782-50-5		Ag	7440-22-4		
K	7440-09-7		Cd	7440-43-9		
Ca	7440-70-2		In	7440-74-6		
Ti	7440-32-6		Sn	7440-31-5		
V	7440-62-2		Sb	7440-36-0		
Cr	7440-47-3		Te	13494-80-9		
Mn	7439-96-5		Cs	7440-46-2		
Fe	7439-89-6		Ba	7440-39-3		
Со	7440-48-4		La	7439-91-0		
Ni	7440-02-0		Ce	7440-45-1		
Cu	7440-50-8		Nd	7440-00-8		
Zn	7440-66-6		Sm	7440-19-9		
Ga	7440-55-3		Gd	7440-54-2		
Ge	7440-56-4		Pt	7440-06-4		
As	7440-38-2		Au	7440-57-5		
Se	7782-49-2		Tl	7440-28-0		
Br	7726-95-6		Pb	7439-92-1		
Rb	7440-17-7		Bi	7440-69-9		
Sr	7440-24-6		U	7440-61-1		

TABLE V-5

List of inorganic and metal species analyzed by XRF.

Metals are a major chemical component of firework smoke. For example, potassium nitrate, a major component in fireworks, is mixed with sulfur and charcoal to create an explosion. Also, metals such as copper, barium, strontium, titanium, and aluminum are often added to fireworks to produce distinct colors upon detonation. In the South Coast Air Basin, the highest PM2.5 concentrations in the summer months have always been recorded on July 4th and 5th because of Independence Day fireworks celebrations. There are also some fireworks events on New Year's Eve and widespread use of consumer-grade fireworks. However, fireworks activities on New Year's Eve are usually less intensive than the fireworks activities on Independence Day.

To quantify the contribution of fireworks on PM2.5 in Compton on Jan. 1st, 2017, We define the following ratio "R" as:

$$R = \frac{\Delta XRF}{\Delta PM25}$$

Where ΔXRF is the increased metallic PM2.5 concentrations on fireworks days measured by the XRF. $\Delta PM25$ is the PM2.5 caused specifically by fireworks emissions. This value is not unity because fireworks also emit non-metallic PM2.5 species. We rely on the following assumptions for the analysis:

1) R was the same on July 4th-5th and New Year's Day meaning that the enhancement in total PM2.5 mass relative to the enhancement in metallic PM2.5 is consistent.

2) The increased PM2.5 mass ($\Delta PM25$) on July 4th-5th was solely caused by fireworks emissions. Summertime PM2.5 concentrations are typically consistent day to day as the meteorology is persistent in the South Coast Air Basin in the summer months. It is reasonable to assign any significant increases in PM2.5 during these months to changes in emission and not meteorology as the increased mass from fireworks is typically much larger than the mass on previous days.

3) The increased XRF mass (ΔXRF) on both July 4th-5th and New Year's Day were solely caused by fireworks emissions. As in (2), summertime XRF mass is typically consistent day to day as the meteorology is persistent in the South Coast Air Basin in the summer months. It is reasonable to assign any significant increases in XRF mass during these months to changes in emission and not meteorology.

To calculate $\Delta PM25$ on July 4th-5th, we subtracted the averaged FRM PM2.5 concentration measured in June and July from PM2.5 mass measured on July 4th and 5th. PM2.5 mass measured on July 4th and 5th were removed when calculating the June and July average.

To calculate ΔXRF on both July 4th-5th and New Year's Day, we estimated the XRF mass from fireworks emissions using either total PM2.5 speciation mass measured by XRF (metals + S, Cl, Si, and P), total metal concentration measured by XRF, or total concentrations of metals that are related to fireworks emissions (Na, Mg, Al, K, Ti, Cu, Sr, and Ba) measured by XRF. The long-term PM2.5 speciation data measured at the Los Angeles-North Main Street station were used to estimate the ambient background of the inorganic and metal species measured by the XRF.

Therefore, since R can be calculated using XRF and PM2.5 data on July 4th-5th, and the ΔXRF in Compton on Jan 1st, 2017 can be calculated with the methods shown above, the $\Delta PM25$ in Compton on Jan 1st, 2017 can then be estimated using $\Delta XRF/R$. Results are shown in Table V-6. Using different assumptions for calculating ΔXRF , the PM2.5 caused by fireworks in Compton on Jan 1st, 2017 was estimated to be between 7.84 to 12.47 µg/m³, which is 14.7 – 23.4% of the total PM2.5 mass measured in Compton on Jan 1st, 2017.

TABLE V-6

Estimation of the concentration of the PM2.5 caused by fireworks in Compton on Jan 1st, 2017.

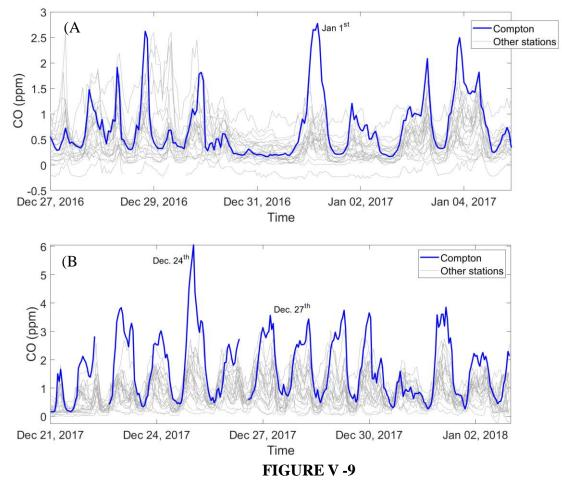
	higher estimate of PM2.5 caused by fireworks, μg/m ³	lower estimate of PM2.5 caused by fireworks, μg/m ³
Using increased total XRF mass	12.47	8.38
Using increased total metal mass	10.3	7.84
Using increased fireworks metal mass	11.14	8.42

While this increased mass from fireworks on Jan 1st, 2017 was not large enough to give an exceptional event demonstration regulatory significance, this analysis shows that fireworks did play an important role in driving the atypically high concentrations on that day.

Residential wood burning likely contributed to high PM2.5 concentrations on Jan 1st, Dec 24th, and Dec 27th, 2017

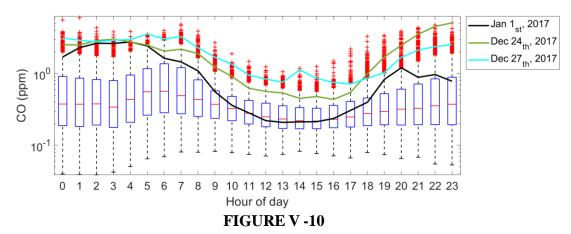
Carbon Monoxide (CO) concentrations measured at Compton and other air quality monitoring stations in the South Coast AQMD's jurisdiction indicate that residential wood burning contributed to high PM2.5 concentrations on Jan 1st, Dec 24th, and Dec 27th, 2017. CO is a criteria pollutant that is measured continuously across the region and is a commonly used tracer for incomplete combustions. Gasoline vehicles are a major contributor to CO in urban environments, but residential wood burning activities also emit a large amount of CO, especially in the fall and winter months.

CO concentrations measured at Compton on Jan 1st and Dec 24th, 2017 are significantly higher than other stations in the South Coast Air Basin. CO concentrations measured at all stations in the South Coast Air Basin from Dec 27th, 2016 – Jan 4th, 2017 and Dec 21st, 2017 – Jan 2nd, 2018 are shown in Figure V-10. CO concentrations measured at Compton are shown in blue, while CO concentrations measured at other stations are shown in gray. As shown in the figure, CO concentrations usually show two peaks around morning and afternoon rush-hour, which are driven by vehicle traffic. However, on Jan 1st and Dec 24th, 2017, the highest CO concentration appeared at midnight on the following day. Since traffic are typically low during the overnight hours, these profiles suggest that residential wood burning was the dominant source of CO. Additionally, the peak CO concentration at Compton was roughly twice as high as the peak CO concentration measured at the second highest station on Jan 1st and Dec 24th, 2017, which suggests that there was more residential wood burning activity in or upwind of Compton than other regions of the South Coast Air Basin. On Dec 27th, 2017, the CO concentrations measured at Compton were also the highest in the region, but were not significantly higher than the other stations.



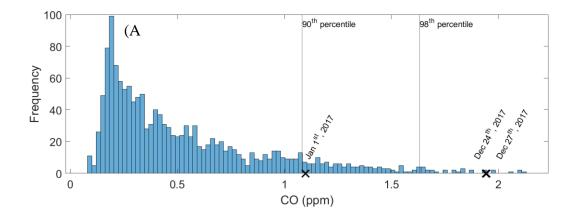
CO Concentrations Measured at All Stations in the South Coast AQMD's Jurisdiction in (A) Dec 27th, 2016 – Jan 4th, 2017, and (B) Dec 21st, 2017 – Jan 2nd, 2018.

To further demonstrate that the CO concentrations measured on Jan 1st, Dec 24th, and Dec 27th, 2017 in Compton are abnormally high, we compared the CO diurnal profile measured on Jan 1st, Dec 24th, and Dec 27th, 2017 in Compton with the CO diurnal profile measured on all days between 2016 and 2019 (See Figure V-11). CO concentrations measured in each hour of all days in 2016-2019 are presented using a box-whisker plot. On Dec 24th and 27th, 2017, CO concentrations measured at almost all hours are in the range of the outliers, which are higher than the 99.65th percentile of all CO concentrations measured in each hour. On Jan 1st, 2017, with the exception of 9:00 am – 6:00 pm and 11:00 pm measurements, CO concentrations measured at all nighttime hours are either in the outlier range or higher than the 75th percentile of all CO concentrations measured in each hour.



Diurnal Profile of CO Concentrations Measured at Compton in 2016-2019. CO concentrations measured are presented using the box-whisker plot. The red line in the middle of the box represents the median value. The ends of the box represent the first and third quartiles. The length of the whiskers covers 99.3% assuming the data are normally distributed. Outliers are presented with red crosses. Note that the ordinate uses a logarithmic scale.

In Figure V-12, we presented the distribution of the daily average CO and the nighttime (midnight to 6:00 am and 6:00 pm to midnight) average CO measured in Compton in 2016-2019. Daily average measurements on Dec 24th and Dec 27th, 2017 are higher than the 98th percentile of all daily average CO measured in the 2016-2019 period while daily average CO measured on Jan 1st, 2017 is higher than the 90th percentile. For the nighttime average CO, measurements on Dec 24th and Dec 27th, 2017 are higher than the 90th percentile. For the nighttime average CO, measurements on Dec 24th and Dec 27th, 2017 are higher than the 98th percentile of all nighttime average CO measured in 2016-2019. The nighttime average CO measured on Jan 1st, 2017 was below but very close to the 98th percentile. The fact that CO concentrations were abnormally high on Jan 1st, Dec 24th, and Dec 27th, 2017 in Compton suggests that elevated residential wood burning activity contributed to the high PM2.5 concentrations measured on these days.



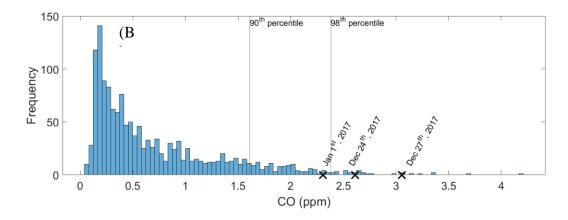
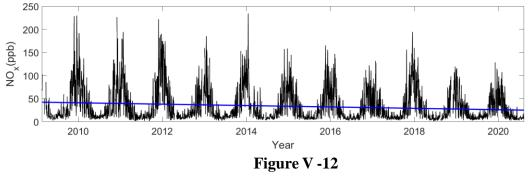


FIGURE V-11

The Distribution of (A) the Daily Average CO and (B) yhe Nighttime (from Midnight to 6 AM) Average CO Measured at Compton in 2016-2019

PM2.5 precursors, NOx and VOCs, have decreased over the past decade in Compton

Concentrations of PM2.5 precursors, NOx and VOCs, have both decreased over the past decade. Daily average NOx concentrations measured at the Compton station from Feb. 2009 to Aug. 2020 are presented in Figure V-10. The blue line is the linear trendline of all data, which illustrates a long-term declining trend. The annual NOx concentration in Compton decreased at an average rate of 1.39 ppb/year between 2009 and 2019. This trend in NOx concentrations suggest that NOx emission in Compton and its nearby areas have declined at a similar rate.



Daily Average NOx Concentrations Measured in Compton

To show the long-term trend of the VOC concentration in Compton, we present the total speciated VOC concentrations measured in Compton during several periodic Multiple Air Toxics Exposure Studies (MATES) conducted by South Coast AQMD (Figure V-11). MATES are a series of year-long monitoring, modeling, and evaluation studies conducted in the South Coast Air Basin. The

main purpose of MATES is to characterize the risk from exposure to air toxics across the South Coast Air Basin. Air toxics monitoring conducted for the three most recent MATES iterations, MATES III, MATES IV, and MATES V, occurred between Apr. 2004 – Mar. 2006, Jul. 2012 – Jun. 2013, May 2018 – Apr. 2019, respectively. Note that MATES V data is still preliminary. VOC samples were collected every 3 days during MATES III, and every 6 days during MATES IV and MATES V. Only VOC species that are measured in all three recent MATES are included to calculate the trends in total speciated VOC in Figure V-11. These VOC species are listed in Table V-7. The mean concentration of each VOC species was calculated using the Kaplan Meier Mean (KM mean) with Efron's bias correction to account for data below the method detection limit (MDL) (Helsel, 2012; Singh, Maichle, & Lee, 2006; Klein & Moeschberger, 2003). KM means of all speciated VOC concentrations are added together to calculate the total speciated VOC concentrations in Figure V-11. As shown in the figure, VOC concentrations measured in Compton have likely decreased over the same time period.

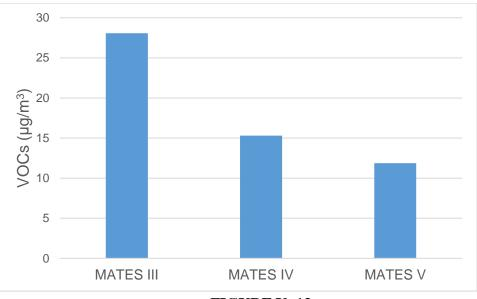


FIGURE V-13

Total Speciated Volatile Organic Compounds (VOCs) Concentrations Measured in Compton During the Multiple Air Toxics Exposure Studies (Mates). Mates V Data is Preliminary.

VOC Species	CAS Number	MATES III number of valid samples	MATES IV number of valid samples	MATES V number of valid samples
1,3 Butadiene	106-99-0	69	48	51
Methylene Chloride	75-09-2	225	57	60
Methyl Ethyl Ketone	78-93-3	157	57	43
Benzene	71-43-2	237	57	61
Carbon Tetrachloride	56-23-5	235	51	61
Toluene	108-88-3	237	57	61
Ethyl Benzene	100-41-4	221	48	58
Xylene (m-, p-)	1330-20-7	237	56	57
Styrene	100-42-5	110	16	36
Xylene (o-)	95-47-6	129	36	58

TABLE V-7Key VOC species measured in MATES III, MATES IV, and MATES V.

PM2.5 design value is unlikely to exceed the PM2.5 24-hour federal standards in 2020-2023 To determine the likelihood of future PM2.5 design value exceedances in Compton during 2020 – 2023, we developed a statistical Monte Carlo technique to estimate future concentrations based on past measurements. We first start with the conservative assumption that PM2.5 precursor emissions and meteorology in future years will remain at 2009-2019 levels. We estimated the PM2.5 concentration on a given future day during 2020-2023 by randomly sampling one daily averaged PM2.5 concentration from PM2.5 concentrations measured on days near the same day of the year in the 2009-2019 period. This analysis assumes that emissions of PM2.5, including primary emissions and the emission of secondary PM precursors along with the resulting chemistry, are constant from 2009 to future years. This is a conservative assumption given that concentrations of PM2.5 precursors, NOx and VOCs, have decreased over the past decade (Figure V-10 and Figure V-11). Therefore, the actual PM2.5 design values in the future years are likely to be lower than the estimated design values with the assumption of constant emissions. This analysis also assumes that the meteorological conditions near the same day of the year in different years are similar.

Specifically, to estimate the PM2.5 concentrations measured in each future day during July 2020 - Dec. 2023, we set the sampling time window, N_{days}, as 7 days. The PM2.5 concentration in each

future day is estimated as a random sample of all PM2.5 concentrations measured before and after $N_{days} = 7$ days of the same day of the year in 2009-2019. The PM2.5 concentration range for the random sampling of days during 2020 – 2023 is shown in Figure V-12. Since FRM PM2.5 data are available from Jan - Jun. 2020, the FRM PM2.5 measurements were directly used to estimate the design value. For July 2020 – Dec. 2023, the sampling range of PM2.5 in summer months is much smaller than in winter months, and the higher ends of the PM2.5 range in winter months are about 30-50 μ g/m³ higher than the higher ends of the PM2.5 range in summer months. After the estimation of the PM2.5 concentration in each future day, the annual 98th percentile daily PM2.5 concentrations in 2020-2023 were calculated as the 8th highest value of each year. The annual 98th percentile daily PM2.5 concentrations in 2018 and 2019 were calculated using the available FRM PM2.5 data. Then the PM2.5 design values for 2020, 2021, 2022, and 2023 were estimated using the three-year average of the annual 98th percentile daily PM2.5 concentrations. The whole process was iterated 10,000 times to get a distribution of estimated design values for each year between 2020 and 2023. For each year, the final design value was estimated as the average of the design value estimations from all iterations, and the uncertainty was estimated as the standard deviation of design value estimations from all iterations. The probability that the design value will exceed the 24-hour PM2.5 federal standard (Pex) was estimated as:

$$P_{ex} = \frac{N_{DV>S}}{N_{iteration}}$$

Where $N_{DV>S}$ is the number of iterations that yield a design value estimation exceeding the PM2.5 24-hour federal standard, and $N_{iteration}$ is the total number of iterations.

Distributions of estimated design values for each year between 2020 and 2023 are shown in Figure V-13. The estimated design values for the year 2020, 2021, 2022, and 2023 are $31.4 \pm 0.8 \ \mu g/m^3$, $30.8 \pm 1.2 \ \mu g/m^3$, $32.8 \pm 1.5 \ \mu g/m^3$, and 32.6 ± 1.6 respectively. All of these design values are below the PM2.5 24-hour federal standards. The probabilities that the PM2.5 design value for the year 2020, 2021, and 2022 will exceed the 24-hour federal standard are 0, 0.07%, 4.6%, and 4.5%, respectively. This suggests that it is very unlikely that the design value for the year 2020, 2021, and 2023 will exceed the 24-hour standard even with the conservative assumption that PM2.5 emissions and emission precursors will remain constant.

The selection of the sampling time window, N_{days} , and the iteration times, $N_{iteration}$, may potentially impact the distribution of the estimated design values. To test the sensitivity of the estimated design value on the selection of N_{days} and $N_{iteration}$, we varied the N_{days} from 3 to 15 days and varied $N_{iteration}$ from 1000 times to 20000 times to calculate the P_{ex} and design values. Results are shown in Table V-8 through Table V-11. As shown in tables, P_{ex} and design values remain almost the same as N_{days} and $N_{iteration}$ vary. Therefore, the estimated design value in 2020-2023 are not sensitive to the selection of N_{days} and $N_{iteration}$.

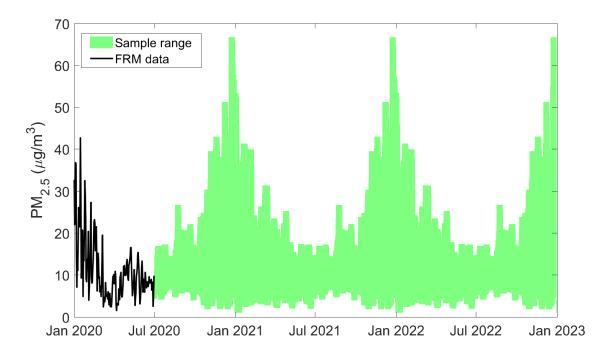
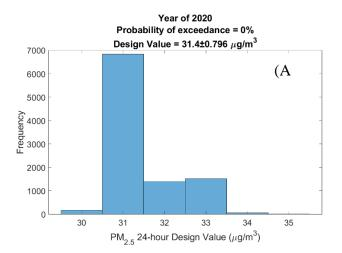


FIGURE V -14 PM2.5 Concentration Range for Random Sampling for Days During 2020-2022.



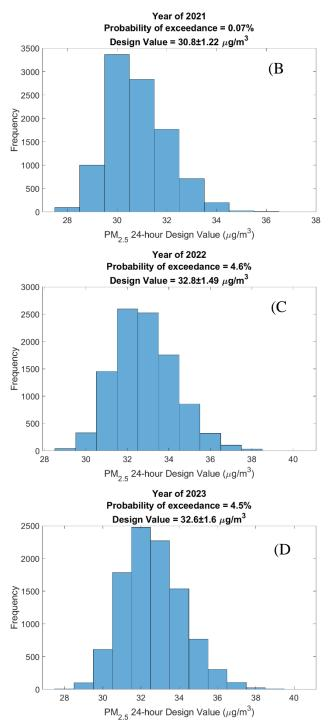


FIGURE V-15

Distribution of The Estimated Design Values in the Year of (A) 2020, (B) 2021, (C) 2022, and (D) 2023.

TABLE V-8

The probability of PM2.5 design values exceeding the PM2.5 federal 24-hour standard estimated using several iteration numbers, N_{iteration}. Sample time window, N_{day}, was held at 7 days.

Probability (%) that the design value will exceed the 24-hour standard:						
Year	1000 iterations	2000 iterations	6000 iterations	10000 iterations	20000 iterations	
2020	0.00	0.00	0.00	0.00	0.00	
2021	0.00	0.00	0.07	0.07	0.07	
2022	5.10	4.50	4.50	4.60	4.50	
2023	4.70	4.70	4.50	4.50	4.60	

TABLE V-9

The probability of PM2.5 design values exceeding the PM2.5 federal 24-hour standard estimated using different sample time windows, N_{day}. Number of iterations, N_{iteration}, was held at 10000 iterations.

Probability (%) that the design value will exceed the 24-hour standard:						
Year	3 days	7 days	10 days	15 days		
2020	0.00	0.00	0.00	0.00		
2021	0.03	0.07	0.08	0.05		
2022	4.20	4.60	3.90	4.30		
2023	4.40	4.50	4.30	4.60		

TABLE V-10

 $PM2.5 \ design \ values \ estimated \ using \ several \ iteration \ numbers, \ N_{iteration}. \ Sample \ time \ window, \\ N_{day}, \ was \ held \ at \ 7 \ days.$

Design value ($\mu g/m^3$) mean \pm standard deviation:						
Year	1000 iterations	2000 iterations	6000 iterations	10000 iterations	20000 iterations	
2020	31.5 ± 0.8	31.5 ± 0.8	31.5 ± 0.8	31.4 ± 0.8	31.5 ± 0.8	
2021	30.8 ± 1.2	30.8 ± 1.2	30.8 ± 1.2	30.8 ± 1.2	30.8 ± 1.2	
2022	32.9 ± 1.5	32.9 ± 1.5	32.9 ± 1.5	32.8 ± 1.5	32.8 ± 1.5	
2023	32.6 ± 1.6	32.6 ± 1.6	32.6 ± 1.6	32.6 ± 1.6	32.6 ± 1.6	

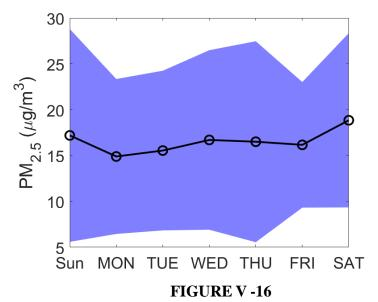
TABLE V-11

 $\label{eq:pm2.5} PM2.5 \mbox{ design values estimated using different sample time window, N_{day}. Number of iterations, $N_{iteration}$, was held at 10000 iterations.}$

Design value (µg	$/m3$) mean \pm sta	ndard deviation:		
Year	3 days	7 days	10 days	15 days
2020	31.5 ± 0.8	31.4 ± 0.8	31.4 ± 0.8	31.4 ± 0.8
2021	30.8 ± 1.2	30.8 ± 1.2	30.8 ± 1.2	30.8 ± 1.2
2022	32.8 ± 1.5	32.8 ± 1.5	32.8 ± 1.5	32.8 ± 1.5
2023	32.6 ± 1.6	32.6 ± 1.6	32.6 ± 1.6	32.6 ± 1.6

High PM2.5 concentrations measured during wintertime in Compton are heavily influenced by residential wood burning

The weekly pattern of the PM2.5 measured in Compton during the winter months (Nov. – Feb.) in 2009-2019 is shown in Figure V-14. Average PM2.5 concentrations measured on weekends are about 8-18% higher than the PM2.5 concentrations measured on weekdays. This is despite the fact that traffic and industrial emissions are typically higher during the week. Since residential wood burning activities are more intensive on weekends and holidays, the higher PM2.5 concentrations on weekends in winter months are likely caused by residential wood burning.



Weekly Pattern of PM2.5 Measured in Compton in Winter Months (Nov. – Feb.). Black dots and line are average daily values. The blue shaded area represents the range of average values plus/minus standard deviations.

To better quantify the impact of residential wood burning on PM2.5 in Compton, we created a forecasting tool specifically tailored to residential woodburning patterns in the South Coast Air Basin. Machine learning techniques were used to create a forecasting model for residential wood smoke based on levoglucosan observations during MATES V. The levoglucosan observations are referred to as the 'training data' for the model. The model relies on the fact that residential wood smoke concentrations are influenced by the selected predictor variables. The influence of meteorology on wood smoke concentrations is represented in the model by meteorological forecast data from the North American Mesoscale (NAM) model (National Centers for Environmental Information, 2020). The influence of human behavior on wood smoke concentrations is represented in the model by calendar-based patterns such as day of week and holidays and meteorological variables such as evening temperature. Levoglucosan concentrations are modeled and then conversion factors are used to estimate the PM2.5 concentrations on days without

levoglucosan measurements based on a training data set of 854 measurements during 2018-2019 at 10 stations. Note that this model assumes that the measurements in 2018 capture the behavior in adjacent years. It estimates wood smoke concentrations based on "typical" behavior as a function of meteorology and calendar parameters and therefore, cannot accurately simulate wood smoke concentrations on days outside of the measurement period where wood burning behavior was atypical for the conditions.

We calculated the fraction of PM2.5 from wood smoke using the wood smoke PM2.5 concentrations estimated by the levoglucosan model divided by the total PM2.5 concentration measured on corresponding days (See Figure V-15). A comprehensive literature review was performed to determine a range of how much wood smoke PM2.5 should be expected for a given levoglucosan concentration. The mid-range estimate of this factor is used for the analysis. Wood smoke simulations and FRM PM2.5 data from 2009 to 2019 were used to create the figure. As shown in the figure, the fraction of PM2.5 from wood smoke has a clear seasonal cycle, which peaks in winter months and is lowest in summer months. In winter months, from Nov. to Feb., wood smoke fractions are in general higher than 10%, while in summer months, from Apr. to Sept., wood smoke fractions are in general lower than 10%.

The correlation between simulated PM2.5 concentrations from wood smoke and FRM PM2.5 concentrations in Compton is shown in Figure V-16. They are weakly correlated, with a correlation coefficient $R^2 = 0.19$. The data presented in Figure V-16 only include winter months, Nov. – Feb., during 2009-2019.

In Figure V-17, we compared the average fraction of PM2.5 from wood smoke in monitoring stations across the South Coast Air Basin in winter months (Nov.- Feb.) during 2016-2019. As shown in the figure, the average fraction of PM2.5 from wood smoke in Compton in the winter months is 7%, which is the highest among all the stations presented in Figure V-17. As discussed above, the CO concentrations measured in Compton on Jan 1st, Dec 24th, and Dec 27th, 2017 were significantly higher than CO concentrations measured in other regions and in other time periods, which also suggests that there were excessive wood burning activities in Compton on these three days. As shown in Figure V -10, the CO concentrations measured at Compton are almost always the highest among all stations in the South Coast Air Basin, further supporting the hypothesis that there are more wood burning activities in and upwind of Compton than in other areas. Therefore, it is likely that atypically high concentrations recorded on Dec. 24th, Dec. 27th, and Jan. 1st, 2017 were influenced by excess wood smoke concentrations.

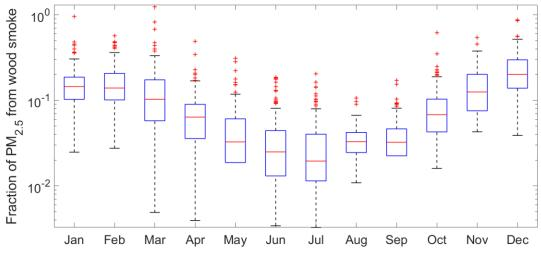
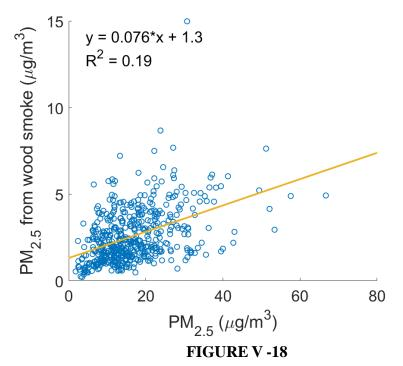
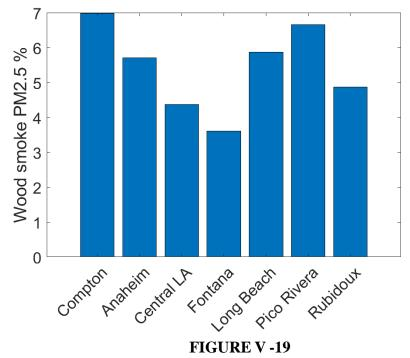


FIGURE V-17

Fraction of PM2.5 from Wood Smoke in Compton in 2009-2019. Data in each month are presented using box-whisker plot. The red line in the middle of the box represents the median value. the ends of the box represent the first and third quartiles. The length of the whiskers covers 99.3% assuming the data are normally distributed. Outliers are presented with red crosses. Note that the ordinate uses a logarithmic scale.



Correlation Between Simulated PM2.5 Concentrations from Wood Smoke and PM2.5 Concentrations in Compton in Winter Months (Nov. – Feb.) in 2009-2019.



Average Fraction of PM2.5 from Wood Smoke in Monitoring Stations Across the South Coast Air Basin in Winter Months (Nov.- Feb.) During 2016-2019. Only stations with FRM PM2.5 measurements are included in this figure.

Conclusions

A weight-of-evidence approach using supplemental analyses was employed to demonstrate future attainment of the 2006 24-hr $PM_{2.5}$ NAAQS in Compton. Together, the supplemental analyses demonstrate attainment of the 2006 24-hour PM2.5 standard in Compton by 2023. Key findings are summarized below:

- Since PM2.5 FRM measurements began in 2008, all DVs were below 35 ug/m3, the 2006 24-hour PM2.5 standard, until 2017. The unusually high PM2.5 levels that caused the exceedance in 2017 did not recur. Ambient monitoring data from 2018 to the 1st half of 2020 indicates that it is highly likely that Compton will attain the standard by December 31, 2020.
- Three dates in 2017 (Jan. 1, Dec. 24 and 27) had remarkably high PM2.5 concentrations at Compton. These dates represent 3 out of the 4 highest 24-hour PM2.5 concentrations ever recorded at Compton since measurements began in Dec. 2008. Prior to 2017, the PM2.5 24-hour Design Value had consistently been below the 24-hour federal PM2.5 standard, and these three measurements caused the design value to be above the 24-hour federal PM2.5 standard for 2017, 2018, and 2019.

- While the high PM2.5 days in 2017 were influenced by a combination of woodsmoke, fireworks and adverse meteorology, custom-built tools using statistical algorithms indicated that the observed high PM levels cannot be explained by solely by business-as-usual emissions or meteorology. Therefore, the 2017 high PM days in question were likely driven by episodic and localized emissions, which have not recurred.
- An analysis comparing the metal composition on the sample filters collected on Jan. 1, 2017 with those collected at multiple stations on Jul. 4 and 5 of 2017 and 2018 found that 14.7-23.4% of the PM2.5 on Jan. 1, 2017 was likely due to fireworks.
- An analysis of meteorological conditions found that Dec. 24 and 27 had conditions that were rare and highly favorable to the accumulation of high PM2.5 concentrations, while results of a PM2.5 model using machine learning techniques shows that meteorological conditions and calendar parameters were not sufficient to explain the exceptionally high concentrations on those days meaning that atypical episodic emissions likely also contributed to the high PM2.5 concentrations.
- A statistical Monte Carlo model of the PM2.5 24-hour design value shows that the design value is unlikely to exceed the PM2.5 24-hour federal standard during 2020-2023, assuming that NOx and VOC concentrations are constant at 2009-2019 levels. NOx and VOC concentrations are decreasing over time, making it even less likely that the design values during 2020-2023 will exceed the federal standard.

References

- Helsel, D. (2012). *Statistics for Censored Environmental Data Using Minitab and R* (2nd ed.). Hoboken, New Jersey, United States: John Wiley & Sons, Inc.
- Klein, J. P., & Moeschberger, M. L. (2003). Survival Analysis Techniques for Censored and Truncated Data (2nd ed.). New York: Springer. Retrieved July 22, 2020, from http://sistemas.fciencias.unam.mx/~ediaz/Cursos/Estadistica3/Libros/0a9X.pdf
- National Centers for Environmental Information. (2020). North American Mesoscale Forecast System (NAM). Retrieved August 12, 2020, from https://www.ncdc.noaa.gov/data-access/modeldata/model-datasets/north-american-mesoscale-forecast-system-nam. Data can be ordered from https://www.ncdc.noaa.gov/has/HAS.FileAppRouter?datasetname=NAM218&subqueryby=STA TION&applname=&outdest=FILE.
- Singh, A., Maichle, R., & Lee, E. S. (2006). On the Computation of a 95% Upper Confidence Limit of Unknown Population Mean Based Upon Data Sets with Below Detection Limit Observations. Lockheed Martin Environmental Services. Washington DC: US EPA.
- Wilks, D. S. (2011). *Statistical Methods in the Atmospheric Sciences* (Third ed.). San Diego: Academic Press.

ATTACHMENT C

Transcript of Proceedings

October 07, 2020

Regional Public Hearing for the Proposed Attainment Plan for the 2006 24-Hour PM2.5 Standard for the South Coast Air Basin



www.aptusCR.com / 866.999.8310

1	REGIONAL PUBLIC HEARING
2	FOR THE PROPOSED ATTAINMENT PLAN
3	FOR THE 2006 24-HR PM2.5
4	STANDARD FOR THE SOUTH COAST AIR BASIN
5	
б	TRANSCRIPT OF PROCEEDINGS
7	Wednesday, October 7, 2020
8	1:04 PM
9	
10	
11	
12	
13	
14	
15	
16	
17	
18	
19	
20	
21	
22	Reported by:
23	Mary Anne Young
24	RPR, CSR No. 12799
25	Job No. 10072688

Г

1
2
3
4
5
6
7 8
9
10
11
12
13
14
15
16
17
18
19
20
21
22
23
24
25

1	WEDNESDAY, OCTOBER 7, 2020
2	- 000 -
3	
4	MS. REES: All right. So good afternoon,
5	everybody. Thank you so much for joining us this
6	afternoon. Again, as you can see, we're having some
7	technology issues. We think it is a Zoom problem, but
8	we're going to try to see if we can go ahead with this.
9	If you get dropped out of the meeting, you should get
10	reconnected by Zoom, and if this becomes too
11	problematic, we'll figure out a Plan B, but for now we
12	want to proceed.
13	So first, maybe I'll start with some
14	introductions. My name is Sarah Rees. I'm an Assistant
15	Deputy Executive Officer at the District in Planning.
16	I'm also joined by Zorik Pirveysian, who is our Planning
17	and Rules Manager, Dr. Kalam Cheung, who is a Program
18	Supervisor, Dr. Sang-Mi Lee, who is also a Program
19	Supervisor. We have Dr. Scott Epstein also Program
20	Supervisor, and we have our legal counsel Catherine
21	Roberts and also legal counsel Barbara Baird.
22	So with that, maybe I will read off some
23	housekeeping remarks prior to us getting into our
24	presentation.
25	Our agenda today is we're going to present to

1	you information on our Plan Attainment Plan for the 2006
2	24-hour PM2.5 Standard, so we'll proceed with that and
3	then we'll have a period for public comments and
4	questions at the end.
5	So pursuant to Governor Newsom's Executive
6	Orders N-2520 and N-2920, this regional public hearing
7	will only be conducted by videoconferencing and by
8	telephone. We will do our best to facilitate a smooth
9	meeting with public participation, Zoom problems
10	notwithstanding. We ask that everybody be patient as we
11	navigate this together. We have two formats for
12	preservation, the Zoom web application as well as
13	teleconference.
14	Before we begin, I want to review some
15	guidelines and general instructions for the meeting.
16	These are very important so I ask that you pay close
17	attention. Please silence your phone and other
18	communication devices. This will ensure that we are not
19	having any feedback or causing interruption during the
20	meeting.
21	During the meeting all participants on Zoom,
22	except for the South Coast AQMD Staff, will be placed on
23	mute by the host. That means you will not be able to
24	mute or unmute your lines manually.
25	After the Staff presentation, we will ask for

1 public comments. Right now, we're going to be limiting 2 public comment to three minutes per person, but if we 3 have some additional time and there are other comments, we might allow that. 4 For those on Zoom, if you would like to make a 5 6 public comment on the Zoom screen, please click on the "Raise Hand" button. This will signal to the host that 7 you would like to provide public comments and you will 8 be added to the list. If you're using Zoom on your 9 10 smart phone, please tap the "Raise Hand" button at the 11 bottom of the screen. For those calling in using the 12 phone line only, you can dial star nine on your key pad 13 to signal that you would like to comment. Your name 14 will be called when it is turn to comment and the host will unmute your line automatically. Please note you 15 16 can hang up and/or leave the Zoom meeting at any time. 17 I will now review some meeting conduct 18 quidelines. Please treat others with courtesy and 19 civility, and respect the public meeting process. Rules 20 prohibiting the use of signs or posters remain in effect 21 for video participation. Profanity, discriminatory 22 comments or obscene gestures are prohibited. 23 Disorderly, unruly or aggressive behavior that infringes 24 upon the rights of others or disrupts the goodwill order of the meeting are also prohibited. Any violation of 25

Regional Public Hearing

1	the above rules can result in your mic being muted, your
2	video feed being shut off or your being dropped from the
3	phone or Zoom meeting lines.
4	So with that, let's get underway with our
5	presentation. I'll turn it over to Zorik Pirveysian.
6	MR. PIRVEYSIAN: Good afternoon, everyone. My
7	name is Zorik Pirveysian. I'm Planning and Rules
8	Manager with the South Coast Area Quality Management
9	District. If we can have the presentation, please?
10	There is a possibility that we may get
11	disconnected, and if we do, please be patient, we will
12	come right back, hopefully.
13	So I'll provide a presentation on the South
14	Coast Air Basin Draft Attainment Plan for the 2006
15	24-hour PM2.5 Standard.
16	As a way of background, PM2.5 refers to fine
17	particles that are less than 2.5 microns. For
18	comparison, fine beach sand is about 90 microns in
19	diameter. Human hair is about 50 to 70 microns in
20	diameter. PM10, which is particles that are less than
21	10 microns, are things like dust, pollen and mold.
22	Those are less than 10 microns. And PM2.5 particles are
23	even smaller, less than 2.5 microns, come from sources
24	such combustion particles, organic compounds, metals and
25	other sources.

,	
1	There are significant health impacts with
2	PM2.5 emissions including cardiovascular and respiratory
3	asthma, lung cancer and even premature death.
4	Next slide, please.
5	There are several factors that influence the
6	PM2.5 levels in the atmosphere. PM2.5 emissions come
7	from a variety of NOX and VOC sources, and other PM2.5 $$
8	sources that we'll discuss in the next slide.
9	Wildfires and fireworks also contribute to
10	PM2.5 formation, and meteorology plays a significant
11	role in PM2.5 levels.
12	And mixing and ventilation are critical,
13	especially in certain days when the warm inversion
14	layers trap the cool air near the surface causing PM2.5
15	to rise because of lack of atmospheric mixing.
16	Sunlight is also important because the
17	majority of PM2.5 is formed in the atmosphere through
18	photochemical reactions in the presence of sunlight.
19	Fog and humidity are also important because of
20	the presence of water, for example, or droplets, which
21	also contribute to the formation of PM2.5.
22	Storms and rainfalls are generally good for
23	PM2.5 because of atmospheric mixing, and water droplets
24	are extremely effective in clearing the air from fine
25	particles.

1	I lost the presentation. Maybe Kalam or
2	Sang-Mi, you can bring it up again.
3	Okay. It's coming up. Our apologies for
4	that. The presentation should be coming back on.
5	DR. CHEUNG: I'm currently sharing my screen.
6	I'm on slide 3. Are you able to see that?
7	MR. PIRVEYSIAN: No, I don't see the
8	presentation. Does anybody else see it?
9	MS. REES: No, I don't see it.
10	MR. HENNINGER: Not yet. Kalam, maybe e-mail
11	me the presentation, and I can try to
12	DR. CHEUNG: Sure.
13	MR. HENNINGER: Now, we have Paul back. Paul,
14	can you hear me? Do you have the presentation? You're
15	muted, by the way.
16	MR. WRIGHT: I don't.
17	MR. HENNINGER: Okay.
18	MR. WRIGHT: I just heard that one sentence
19	and I don't, but if somebody e-mails it to me
20	MR. HENNINGER: I can send it to you.
21	MR. PIRVEYSIAN: Yeah, I just sent it to Mark
22	and Paul.
23	MS. REES: Again, for those tuning in, we
24	appreciate your patience as we go through
25	MR. WRIGHT: Sarah, if you want to e-mail it
25	int. metonit baran, it you want to c mail it

1	to me, I can do it.
2	Is this the correct slide?
3	MS. REES: I think we were on slide 3.
4	MR. HENNINGER: Am I on slide 3? I think I
5	am. I think we may have lost Zorik.
6	It looks like we did.
7	MS. REES: Oh, boy.
8	MR. PIRVEYSIAN: I'm back.
9	MS. REES: Okay.
10	MR. PIRVEYSIAN: I think we covered this
11	slide. Let's go to the next slide, please.
12	MR. HENNINGER: You may want to turn off your
13	video if you don't need it to be on. That might help.
14	MR. PIRVEYSIAN: Okay. Let's continue. Our
15	apologies.
16	So in terms of PM2.5, PM2.5 is either directly
17	emitted, which we call primary PM2.5 sources. Examples
18	of primary PM2.5 are exhaust from trucks, cars, buses,
19	aircraft, ships, locomotives, as well as stationary
20	sources such as power plants, refineries, wood smoke and
21	meat cooking.
22	PM2.5 can also form in the atmosphere, which
23	we call secondary PM2.5. Pollutants such as VOCs, which
24	stands for volatile organic compounds, NOX, which stands
25	for nitrogen oxides, ammonia that can come from

1	industrial sources and mobile sources: These all react
2	in the atmosphere to form secondary PM2.5 which accounts
3	for the majority of the PM2.5 in the atmosphere.
4	Next slide, please.
5	MR. HENNINGER: It looks like Zorik might be
6	frozen.
7	MR. PIRVEYSIAN: Can you hear me?
8	MS. REES: Yes.
9	MR. HENNINGER: Yes.
10	MR. PIRVEYSIAN: Okay. So in order to protect
11	the public health and the environment from the harmful
12	effects of air pollutants, the U.S. EPA has established
13	National Ambient Air Quality Standards for six criteria
14	air pollutants, namely ozone, lead, nitrogen dioxide
15	sulfur dioxide, carbon monoxide and two forms of PM,
16	PM2.5 and PM10. These standards are periodically
17	reviewed and revised based on the latest scientific
18	information.
19	Next slide, please.
20	But there are four PM2.5 National Ambient Air
21	Quality Standards: The 1997 annual (inaudible) PM2.5
22	standards were actually achieved in 2013, two years
23	ahead of the 2015 attainment deadline, which is
24	obviously good news.
25	For the 2006 24-hour PM2.5 standards, which is

1	the subject of this presentation that we prepared a
2	draft plan which we are presenting today, the attainment
3	date for the standard is 2019 and South Coast Air Basin
4	has a classification of serious non-attainment. And
5	then the 2012 annual PM2.5 standard has an attainment
6	date of 2025.
7	Next slide, please.
8	In order to determine whether an area meets
9	the standard, there is a metric called design value
10	based on EPA's guidelines that is used to be calculated
11	and compared with the standard, so design value is a
12	three-year average of 98 percentile of daily
13	concentrations of PM2.5 at each monitoring site, and the
14	98 percentile depends on the sampling frequency. So if
15	there are everyday samplings and 98 percentile becomes
16	the eighth highest reading, if the frequency of sampling
17	is every third day, the 98 percentile becomes the third
18	highest readings. So the 98 percentile of 24-hour
19	concentrations are calculated for every year averaged
20	over three years, and then that represents a design
21	value which is compared with the standard to see whether
22	we meet the standard or not.
23	Next slide, please. Are we
24	MS. REES: There you go.
25	MR. HENNINGER: Slide 8.

1	MR. PIRVEYSIAN: Slide 8. So here are the
2	2017 to 2019 three-year design values for all stations
3	in the South Coast Air Basin, so these are values that
4	are the standard to see whether we are meeting the
5	standards in all stations, which is a requirement.
6	(Zoom disruption)
7	I'm not sure how much of our video you heard,
8	but I'll just go over the slide one more time. So this
9	is the three-year design values for all stations based
10	on the 2017 to 2019 values. As you can see, all
11	stations are below the standard except for Compton in LA
12	County and Mira Loma in Riverside County. And because
13	these standards are exceeding the design values for the
14	three-year 2017 to 2019 period, the Basin did not meet
15	the standard by the required 2019 deadline.
16	Next slide, please.
17	However, if you look at the two-year average
18	values over the last two years in 2018 and 2019, we can
19	see that all stations are actually going to be below the
20	standard. Again, if you use the 98 percentile for those
21	two years, an average value for two years, this
22	basically indicates that we had good overall PM2.5 air
23	quality over the last two years, and it was only those
24	high readings high measurements that we had in 2017
25	which caused the Basin not to meet the standard by the

Γ

1	required deadline.
2	Next slide, please.
3	Looking at the allover trend in PM2.5
4	concentrations, as you can see, we made significant
5	process in using the PM2.5 concentrations in the last 20
6	years and, in fact, we were close to meeting the
7	standard in the 2012, 2013 time frame, but then we had
8	the draught conditions and low rainfalls which caused
9	the PM2.5 concentrations to increase, but then after
10	that in 2017 onward, we saw a downward trend again
11	continuing approaching the attainment. And, in fact, if
12	you look at the 2020 design value to date, we will meet
13	the standard in 2020.
14	Next slide, please.
15	So in terms of our attainment status, as I
16	mentioned since 2001, the Basin's 98 percentile
17	concentrations of PM2.5 have decreased by 51 percent,
18	which is great progress. This is again because of the
19	impact of existing regulations; however, because of the
20	design value for 2017 and '19, showing two standards,
21	two stations exceeding the standard, the Basin failed to
22	meet the standard by the required December 31st, 2019
23	deadline.
24	Mira Loma actually had the highest PM2.5
25	concentration since 2008, but in the time period of 2017

1	to 2019 Compton became the highest site because of three
2	abnormally high PM2.5 episodes that were measured on
3	January 1st and late December of 2017. The likely
4	causes of these high episodes are anomalous human
5	activities, such as wood-burning or fireworks, adverse
6	meteorology and other potential local sources. And it's
7	important to note that these high levels were not
8	observed before or after 2017, again highly indicating
9	that there were some unusual and abnormal anomalous
10	human activities that occurred in those three days.
11	Next slide, please.
12	Looking at the progress in Mira Loma as you
13	can see, PM2.5 concentrations in Mira Loma have also
14	decreased significantly, and we were close to attainment
15	in the 2011, 2012 time frame and then there were the
16	drought conditions, but after that we show the
17	concentrations approaching the attainment levels.
18	And, in fact, we are very close to at
19	attending the standard and based on the preliminary 2020
20	design values to date, Mira Loma will attain by the end
21	of 2020 if there are no more than four days above the
22	standard for the rest of the year.
23	Next slide, please.
24	In terms of progress we've seen in Compton,
25	for the most part when you look at the graph here, based

1	on the monitoring data in Compton PM2.5 levels have
2	either been below the standard or slightly above the
3	standard since 2009 and then we saw that spike in 2017
4	because of those three unusually high days that we
5	measured in 2017. And then after that, we've seen a
6	drop in PM2.5 concentrations, below the standard in
7	2018, and even lower in 2019. And the preliminary 2020
8	design to date shows that we are well below the standard
9	and will attain the standard by the end of 2020. And
10	Compton could have up to seven days above the 45
11	microgram per cubic meter for the rest of the year and
12	still meet the standard.
13	Next slide, please.
14	So what are the implications of
15	non-attainment? EPA last month issued their final
16	determination on the Basin's failure to attain the
17	standard in the Federal Register, which means that we
18	are required to develop an air quality plan by the end
19	of this year to show attainment of the standard.
20	Also because we failed to meet the standard,
21	contingency provisions will be triggered in Rule 445,
22	our wood-burning devices rule, which will lower the
23	curtailment threshold from 30 to 29 micrograms per cubic
24	meter essentially requiring additional no burn days in
25	the South Coast Air Basin.

Γ

1	Next slide, please.
2	So we have prepared the Draft Attainment Plan
3	for the standard to show attainment of these standards,
4	and the plan also addresses several key requirements
5	that are incorporated into the plan.
б	We need to show a five percent reduction of
7	PM2.5 or one of its precursors, namely NOX or VOC. We
8	met this requirement based on the NOX reductions that
9	are expected to be achieved from existing regulations.
10	When we say existing regulations, we're referring to the
11	regulations that have already been adopted and are not
12	fully implemented. And an example of these regulations
13	would be CARB's truck and bus regulations that will
14	achieve significant NOX and PM reductions by
15	January 1st, 2023. Another example is CARB's in use
16	off-road diesel equipment that will also result in
17	additional NOX and PM reductions over the next few
18	years.
19	The plan also includes updated emissions
20	inventory and molding analysis and shows expeditious
21	attainment by 2023 based on emission reductions from
22	existing regulations.
23	The plan also includes an analysis of
24	controlled strategies, which is essentially based on
25	implementation of the strategies that were included in

1	
1	the 2016 ATMP as well as (inaudible) in the plan.
2	The plan also addresses the requirement for
3	reasonable further progress which is a requirement to
4	show linear progress in reducing emissions as well as
5	quantitative milestone, and these are addressed again
6	based on reductions that we are getting from existing
7	regulations and also recently adopted PM regulations,
8	namely Rule 445 and CARB's heavy duty smoke inspection
9	regulation.
10	There's also a requirement for contingency
11	measures to make sure that measures are in place in the
12	event that we fail to meet the standard or we don't make
13	enough progress as far as reducing emissions. And this
14	requirement is addressed in the contingency provisions
15	that were recently adopted in Rule 445, wood-burning
16	devices. That was adopted last June.
17	Next slide, please.
18	So in terms of attainment demonstration, we
19	have a hybrid approach. For Compton, we're relying on
20	supplemental weight of evidence and air quality trend
21	analysis based on monitoring data because the
22	traditional approach modeling and attainment
23	demonstration is not appropriate for Compton. The
24	reason for that is because the high episodes that were
25	observed in 2017 were likely driven by anomalous human

1	activities which were not reflected in the emissions
2	inventory. And if they're not reflected in the
3	inventory, it's very difficult to develop an effective
4	strategy.
5	And if you were to use the traditional control
6	strategy for Compton, that would require unrealistic
7	levels of emission reductions in the entire Basin and
8	may not each be effective in Compton. But as I
9	mentioned, Compton is very close to attaining the
10	standard and will be likely in attainment before EPA
11	even considers this plan.
12	Next slide, please.
13	So for Mira Loma and all other locations, we
14	are relying on the traditional, of course, which is
15	based on updated emissions inventory and regional air
16	quality modeling. So based on our modeling analysis,
17	the Basin will be in attainment of the standard by '23,
18	2023, based on emission reductions from existing
19	regulations.
20	And in addition to that, there's been a number
21	of regulations that have been adopted since the last
22	AQMD people by CARB and AQMD. These regulations will
23	provide additional emissions reductions that will
24	provide further assurance that we will meet the standard
25	by 2023 or even earlier. And because of that, we do not

Г

1	need any additional regulations or measures to meet the
2	standard.
3	Next slide, please.
4	So in terms of our paths forward, we have
5	developed a required plan which addresses all the
6	requirements that need to be included in this plan. It
7	includes an attainment strategy based on Mira Loma,
8	which relies on emission reductions from existing
9	regulations, and an alternative approach for Compton,
10	which is based on weight of evidence and air quality
11	trend analysis, and it addressed all the other
12	requirements that are mentioned. However, the plan will
13	be moot if all the sites meet the standard by the end of
14	2020.
15	We are closely monitoring the PM2.5 the rest
16	of the year. We will be working closely with CARB and
17	EPA to exclude exception events, such as wildfires and
18	fireworks, which can be excluded from design value
19	calculations, and it's very possible that EPA can make a
20	clean determination if the 2020 design values are below
21	the standard, and because of that, the attainment plan
22	may not be needed any more.
23	Next slide, please.
24	So in terms of our public process, we
25	presented a proposed approach for attaining the standard

_ [
1	to the (inaudible) system in August. We also discussed
2	this plan and the proposed approach and all the analysis
3	that we conducted in this plan to our advisory groups,
4	the scientific technical modeling and peer review, and
5	the air quality management plan advisory groups in
6	August and September. We released a draft plan on
7	September 18. We are holding a regional public hearing
8	today, October 7. Public comments are due October 19.
9	We are asking comments to be provided by then so that we
10	can properly address them and include them in our final
11	panel. Set hearing is November 6, and we will be
12	presenting this draft plan for our board's consideration
13	on December 4. And CARB will also consider the plan
14	following our board approval on December 10 or 11. And
15	following CARB board's approval, it will be submitted to
16	EPA for inclusion into the SEP.
17	Next slide, please.
18	So the supporting documents are available
19	including the notice of regional public hearing, the
20	draft plan that we released last month, a fact sheet
21	which is a two-pager which provides a summary of the
22	background as well as a brief summary of the plan and
23	its conclusions, and it's available on our AQMD website.
24	Final slide.
25	Obviously today we are asking if you have any

1	comments or questions that you can present to us today,
2	but if you have additional questions or comments or have
3	documents, please provide the relevant information to
4	Kalam Cheung by e-mail or by phone. We are asking all
5	the written comments to be submitted no latter than
6	Monday, October 19.
7	That concludes my presentation. I'll turn it
8	back over to Sarah.
9	MS. REES: Thanks, Zorik.
10	Before we get into public comments, I just
11	wanted to check with our attendees to make sure that
12	they were able to hear the presentation. I got some
13	comments from Staff who are panelists here that the
14	audio wasn't that great, so maybe if you had problems
15	hearing us, could you put your hand up?
16	It looks like we had some audio issues. I'm
17	going to great.
18	MR. PIRVEYSIAN: We can go over the
19	presentation quickly.
20	MS. REES: If you didn't hear or had
21	difficulties hearing us, could you put your hand up
22	again? We'll unmute you just because we want to
23	understand how extensive the problem was.
24	Okay. Could you unmute Shannon?
25	Okay. Shannon, go ahead.

1	Go ahead, Shannon.
2	Shannon, are you able to hear us?
3	MR. WRIGHT: You may need to unmute yourself,
4	Shannon.
5	MR. HENNINGER: Shannon is unmuted. Would you
6	want to try someone else?
7	MS. REES: Would another volunteer help us to
8	understand the audio problems?
9	MR. HENNINGER: Alec.
10	MS. REES: Okay. Alec, go ahead.
11	ALEC: Can you hear me?
12	MS. REES: Yes.
13	MR. WRIGHT: Is this general questions, Sarah,
14	or public comments?
15	MS. REES: I'm asking this is not public
16	comment. I'm just asking about the audio.
17	MR. WRIGHT: Okay.
18	ALEC: Yeah, I was just going to say the audio
19	was pretty clear other than the times when we all knew
20	that Zorik cut out, I understood everything.
21	MS. REES: Okay. Great. I appreciate that.
22	Thank you, Alec.
23	ALEC: Uh-huh.
24	MS. REES: Okay. At this point let's turn to
25	public comments. Again, for those who are on Zoom, if

,	
1	you want to make a public comment, please raise your
2	hands on the "Raise Hand" button, and I will put you on
3	the list for public comment. If you're on your smart
4	phone, there is a "Raise Hand" button at the bottom of
5	the screen, and then if you're calling in, you can dial
6	star nine and that will add you to the list.
7	We are going to be limiting public comment to
8	three minutes, although if there isn't much public
9	comments and there is time at the end, we will consider
10	adding some additional time if there are more comments
11	to be made.
12	So with that, if there are any public
13	comments, please raise your hand or dial star nine and
14	we can begin.
15	I'm not seeing any hands raised so far, but,
16	you know, we'll give it a couple minutes.
17	MR. PIRVEYSIAN: So if there was anything that
18	wasn't clear and, you know, you'd like additional
19	clarification, please feel free to ask. We can clarify
20	it for you. Of course the presentation was so
21	beautifully done that there are no questions, of course,
22	but there could always be questions.
23	MS. REES: Okay. I'm still not seeing any
24	raised hands. We'll maybe give it another minute or
25	two, but, you know, again we encourage you that if there

1	are points of clarification or other things, you know,
2	this is your time with us.
3	MR. WRIGHT: So Sarah, this is Mark.
4	MS. REES: Yes.
5	MR. WRIGHT: It's highly likely that the
6	issues we were seeing with the meeting were related to
7	AQMD Staff primarily, because there's also or there
8	is an issue with the Office 365 that is going on right
9	now. It's kind of healing itself as we speak, but there
10	was a problem with Office 365, and I don't know if
11	you're aware, but we use Office 365 log-ins to log into
12	Zoom.
13	MS. REES: Got it.
14	MR. HENNINGER: So that very likely could have
15	been the issue and that's kind of why the strange
16	behavior.
17	MS. REES: Okay.
18	MR. HENNINGER: So participants may not have
19	been affected at all other than not being able to hear
20	because of Staff going in and out.
21	MS. REES: Okay. Got it.
22	Well, last call for questions or comments.
23	MR. PIRVEYSIAN: Yeah, the only thing I would
24	add, Sarah, is if you have any questions or comments as
25	mentioned, please contact us right away by phone or by

1	e-mail. And if you have written comments, please submit
2	them to us by October 19th and thanks again for everyone
3	participating.
4	MS. REES: At this point I think this
5	concludes our public hearing. Again, thank you for
6	bearing with us during our challenges. You know, we are
7	living in interest times and we're all adapting to new
8	things, so appreciate your patience and, again, if you
9	have any comments on this, feel free to contact us.
10	Have a good afternoon, everybody.
11	MR. PIRVEYSIAN: Thanks, everyone.
12	(At 1:39 p.m., the meeting ended)
13	000
14	
15	
16	
17	
18	
19	
20	
21	
22	
23	
24	
25	

1	STATE OF CALIFORNIA)) SS.
2	COUNTY OF SAN DIEGO)
3	
4	I, Mary Anne Young, a Certified Shorthand
5	Reporter for the State of California, do hereby certify:
6	That the foregoing proceedings were taken before me
7	at the time and place herein set forth; that a record of the
8	proceedings was made by me using machine shorthand, which was
9	thereafter transcribed under my direction; that the foregoing
10	transcript is a true record of the statements given.
11	I further certify I am neither financially
12	interested in the action nor a relative or employee of an
13	attorney or party to this action.
14	IN WITNESS WHEREOF, I have this date subscribed
15	my name.
16	
17	Dated: October 8, 2020
18	MaryAnne Joung
19	Mary Anne Young, CSR 12799
20	
21	
22	
23	
24	
25	

	2020 3:1 13:12,13	I	adverse 14:5
-	14:19,21 15:7,9	8	advisory 20:3,5
o0o 25:13	19:14,20 2023 16:15,21 18:18,	8 11:25 12:1	afternoon 3:4,6 6:6 25:10
1	25 2025 11:6	9	agenda 3:25
	23 18:17		aggressive 5:23
10 6:21,22 20:14	24-hour 4:2 6:15	90 6:18	ahead 3:8 10:23
11 20:14	10:25 11:18	98 11:12,14,15,17,18 12:20 13:16	21:25 22:1,10
18 20:7	29 15:23	12.20 13.10	air 6:14 7:14,24 10:12,13,14,20 11:3
19 13:20 20:8 21:6		A	12:3,22 15:18,25
1997 10:21	3		17:20 18:15 19:10
19th 25:2		able 4:23 8:6 21:12	20:5
1:39 25:12	3 8:6 9:3,4	22:2 24:19	aircraft 9:19
1st 14:3 16:15	30 15:23	abnormal 14:9	Alec 22:9,10,11,18,
	31st 13:22	abnormally 14:2	22,23
2	365 24:8,10,11	accounts 10:2	allover 13:3
2.5 6:17,23		achieve 16:14	allow 5:4
	4	achieved 10:22 16:9	alternative 19:9
20 13:5	4 20:13	activities 14:5,10	Ambient 10:13,20
2001 13:16	445 15:21 17:8,15	18:1	ammonia 9:25
2006 4:1 6:14 10:25	45 15:10	adapting 25:7	analysis 16:20,23
2008 13:25		add 23:6 24:24	17:21 18:16 19:11 20:2
2009 15:3	5	added 5:9	-
2011 14:15		adding 23:10	and/or 5:16
2012 11:5 13:7 14:15	50 6:19	addition 18:20	annual 10:21 11:5
2013 10:22 13:7	51 13:17	additional 5:3 15:24	anomalous 14:4,9 17:25
2015 10:23	·	16:17 18:23 19:1	anybody 8:8
2016 17:1	6	21:2 23:10,18	
2017 12:2,10,14,24	6 20:11	address 20:10	apologies 8:3 9:15
13:10,20,25 14:3,8		addressed 17:5,14 19:11	application 4:12
15:3,5 17:25	7		appreciate 8:24 22:21 25:8
2018 12:18 15:7		addresses 16:4 17:2 19:5	approach 17:19,22
2019 11:3 12:2,10,14, 15 18 12:22 14:1	7 3:1 20:8	adopted 16:11 17:7,	19:9,25 20:2
15,18 13:22 14:1 15:7	70 6:19	15,16 18:21	approaching 13:11

14:17	В	c	close 4:16 13:6 14:14,18 18:9
appropriate 17:23			closely 19:15,16
approval 20:14,15	back 6:12 8:4,13 9:8	calculated 11:10,19	
AQMD 4:22 18:22 20:23 24:7	21:8	calculations 19:19	Coast 4:22 6:8,14 11:3 12:3 15:25
area 6:8 11:8	background 6:16 20:22	call 9:17,23 24:22	combustion 6:24
asking 20:9,25 21:4	Baird 3:21	called 5:14 11:9	come 6:12,23 7:6
22:15,16	Barbara 3:21	calling 5:11 23:5	9:25
Assistant 3:14	based 10:17 11:10	cancer 7:3	coming 8:3,4
assurance 18:24	12:9 14:19,25 16:8, 21,24 17:6,21 18:15,	CARB 18:22 19:16 20:13,15	comment 5:2,6,13,14 22:16 23:1,3,7
asthma 7:3	16,18 19:7,10	CARB's 16:13,15	comments 4:3 5:1,3,
atmosphere 7:6,17 9:22 10:2,3	basically 12:22	17:8	8,22 20:8,9 21:1,2,5, 10,13 22:14,25 23:9,
atmospheric 7:15,23	Basin 6:14 11:3 12:3,	carbon 10:15	10,13 24:22,24 25:1,
ATMP 17:1	14,25 13:21 15:25 18:7,17	cardiovascular 7:2	9
attain 14:20 15:9,16	Basin's 13:16 15:16	cars 9:18	communication 4:18
attaining 18:9 19:25	beach 6:18	Catherine 3:20	compared 11:11,21
attainment 4:1 6:14	bearing 25:6	caused 12:25 13:8	comparison 6:18
10:23 11:2,5 13:11,		causes 14:4	compounds 6:24
15 14:14,17 15:19	beautifully 23:21	causing 4:19 7:14	9:24
16:2,3,21 17:18,22 18:10,17 19:7,21	behavior 5:23 24:16	certain 7:13	Compton 12:11 14:1, 24 15:1,10 17:19,23
attendees 21:11	best 4:8 board 20:14	challenges 25:6	18:6,8,9 19:9
attending 14:19	board's 20:12,15	check 21:11	concentration 13:25
attention 4:17	bottom 5:11 23:4	Cheung 3:17 8:5,12 21:4	concentrations
audio 21:14,16 22:8,	boy 9:7	civility 5:19	11:13,19 13:4,5,9,17 14:13,17 15:6
16,18	brief 20:22	clarification 23:19	concludes 21:7 25:5
August 20:1,6	bring 8:2	24:1	conclusions 20:23
automatically 5:15	burn 15:24	clarify 23:19	conditions 13:8
available 20:18,23	bus 16:13	classification 11:4	14:16
average 11:12 12:17, 21	buses 9:18	clean 19:20	conduct 5:17
averaged 11:19	button 5:7,10 23:2,4	clear 22:19 23:18	conducted 4:7 20:3
aware 24:11		clearing 7:24	consider 20:13 23:9
		click 5:6	consideration 20:12
	•	•	•

Regional Public Hearing

) -		···· J······ ······ ······
considers 18:11	15:4,10,24	disrupts 5:24	encourage 23:25
contact 24:25 25:9	deadline 10:23 12:15	District 3:15 6:9	ended 25:12
contingency 15:21	13:1,23	documents 20:18	ensure 4:18
17:10,14	death 7:3	21:3	entire 18:7
continue 9:14	December 13:22 14:3 20:13,14	downward 13:10	environment 10:11
continuing 13:11	decreased 13:17	Dr 3:17,18,19 8:5,12	EPA 10:12 15:15
contribute 7:9,21	14:14	draft 6:14 11:2 16:2	18:10 19:17,19
control 18:5	demonstration	20:6,12,20	20:16
controlled 16:24	17:18,23	draught 13:8	EPA's 11:10
cooking 9:21	depends 11:14	driven 17:25	episodes 14:2,4 17:24
cool 7:14	Deputy 3:15	drop 15:6	Epstein 3:19
correct 9:2	design 11:9,11,20	droplets 7:20,23	equipment 16:16
counsel 3:20,21	12:2,9,13 13:12,20 14:20 15:8 19:18,20	dropped 3:9 6:2	especially 7:13
County 12:12	determination 15:16	drought 14:16	essentially 15:24
couple 23:16	19:20	due 20:8	16:24
course 18:14 23:20,	determine 11:8	dust 6:21	established 10:12
21	develop 15:18 18:3	duty 17:8	event 17:12
courtesy 5:18	developed 19:5	E	events 19:17
covered 9:10	devices 4:18 15:22	E	everybody 3:5 4:10
criteria 10:13	17:16	e-mail 8:10,25 21:4	25:10
critical 7:12	dial 5:12 23:5,13	25:1	everyday 11:15
cubic 15:11,23	diameter 6:19,20	e-mails 8:19	evidence 17:20 19:10
currently 8:5	diesel 16:16	earlier 18:25	example 7:20 16:12,
curtailment 15:23	difficult 18:3	effect 5:20	15
cut 22:20	difficulties 21:21	effective 7:24 18:3,8	Examples 9:17
	dioxide 10:14,15	effects 10:12	exceeding 12:13 13:21
D	directly 9:16	eighth 11:16	exception 19:17
daily 11:12	disconnected 6:11	either 9:16 15:2	exclude 19:17
data 15:1 17:21	discriminatory 5:21	emission 16:21 18:7,	excluded 19:18
date 11:3,6 13:12	discuss 7:8	18 19:8	Executive 3:15 4:5
14:20 15:8	discussed 20:1	emissions 7:2,6 16:19 17:4,13 18:1,	exhaust 9:18
day 11:17	Disorderly 5:23	15,23	existing 13:19 16:9,
days 7:13 14:10,21	disruption 12:6	emitted 9:17	10,22 17:6 18:18

www.aptusCR.com

19:8	forward 19:4	hand 5:7,10 21:15,21	implementation
expected 16:9	four 10:20 14:21	23:2,4,13	16:25
expeditious 16:20	frame 13:7 14:15	hands 23:2,15,24	implemented 16:12
extensive 21:23	free 23:19 25:9	hang 5:16	implications 15:14
extremely 7:24	frequency 11:14,16	harmful 10:11	important 4:16 7:16,
	frozen 10:6	healing 24:9	19 14:7
F	fully 16:12	health 7:1 10:11	inaudible 10:21 17:1 20:1
facilitate 4:8	further 17:3 18:24	hear 8:14 10:7 21:12, 20 22:2,11 24:19	include 20:10
fact 13:6,11 14:18	G	heard 8:18 12:7	included 16:25 19:6
20:20 factors 7:5	general 4:15 22:13	hearing 4:6 20:7,11, 19 21:15,21 25:5	includes 16:19,23 19:7
fail 17:12	generally 7:22	heavy 17:8	including 7:2 20:19
failed 13:21 15:20	gestures 5:22	help 9:13 22:7	inclusion 20:16
failure 15:16	getting 3:23 17:6	HENNINGER 8:10,13,	incorporated 16:5
far 17:13 23:15	give 23:16,24	17,20 9:4,12 10:5,9	increase 13:9
Federal 15:17	go 3:8 8:24 9:11	11:25 22:5,9 24:14, 18	indicates 12:22
feed 6:2	11:24 12:8 21:18,25	high 12:24 14:2,4,7	indicating 14:8
feedback 4:19	22:1,10	15:4 17:24	industrial 10:1
feel 23:19 25:9	going 3:8,25 5:1 12:19 21:17 22:18	highest 11:16,18	influence 7:5
figure 3:11	23:7 24:8,20	13:24 14:1	information 4:1 10:18
final 15:15 20:10,24	good 3:4 6:6 7:22	highly 14:8 24:5	21:3
fine 6:16,18 7:24	10:24 12:22 25:10	holding 20:7	infringes 5:23
fireworks 7:9 14:5	goodwill 5:24	hopefully 6:12	inspection 17:8
19:18	Governor 4:5	host 4:23 5:7,14	instructions 4:15
first 3:13	graph 14:25	housekeeping 3:23	interest 25:7
five 16:6	great 13:18 21:14,17	human 6:19 14:4,10	interruption 4:19
Fog 7:19	22:21	17:25	introductions 3:14
following 20:14,15	groups 20:3,5	humidity 7:19	inventory 16:20 18:2,
form 9:22 10:2	guidelines 4:15 5:18	hybrid 17:19	3,15
formation 7:10,21	11:10	<u> </u>	inversion 7:13
formats 4:11	н		issue 24:8,15
formed 7:17		impact 13:19	issued 15:15
forms 10:15	hair 6:19	impacts 7:1	issues 3:7 21:16 24:6

	lines 4:24 6:3	17:12 18:24 19:1,13	month 15:15 20:20
J	list 5:9 23:3,6	meeting 3:9 4:9,15,	moot 19:13
January 14:3 16:15	living 25:7	20,21 5:16,17,19,25 6:3 12:4 13:6 24:6	mute 4:23,24
joined 3:16	local 14:6	25:12	muted 6:1 8:15
joining 3:5	locations 18:13	meets 11:8	
June 17:16	locomotives 9:19	mentioned 13:16	N
	log 24:11	18:9 19:12 24:25	N-2520 4:6
K	log-ins 24:11	met 16:8	N-2920 4:6
Kalam 0:47 0:4 40	Loma 12:12 13:24	metals 6:24	name 3:14 5:13 6:7
Kalam 3:17 8:1,10 21:4	14:12,13,20 18:13 19:7	meteorology 7:10 14:6	National 10:13,20
key 5:12 16:4	look 12:17 13:12		navigate 4:11
kind 24:9,15	14:25	meter 15:11,24	near 7:14
knew 22:19	Looking 13:3 14:12	metric 11:9 mic 6:1	need 9:13 16:6 19:1,6
know 23:16,18,25	looks 9:6 10:5 21:16	microgram 15:11	22:3
24:1,10 25:6	lost 8:1 9:5	micrograms 15:23	needed 19:22
	low 13:8	microns 6:17,18,19,	new 25:7
L	lower 15:7,22	21,22,23	news 10:24
LA 12:11	lung 7:3	milestone 17:5	Newsom's 4:5
lack 7:15		minute 23:24	nine 5:12 23:6,13
late 14:3	M	minutes 5:2 23:8,16	nitrogen 9:25 10:14
latest 10:17	majority 7:17 10:3	Mira 12:12 13:24	non-attainment 11:4
layers 7:14	management 6:8	14:12,13,20 18:13	15:15
lead 10:14	20:5	19:7	note 5:15 14:7
leave 5:16	Manager 3:17 6:8	mixing 7:12,15,23	notice 20:19
Lee 3:18	manually 4:24	mobile 10:1	notwithstanding 4:10
legal 3:20,21	Mark 8:21 24:3	modeling 17:22	November 20:11
let's 6:4 9:11,14	means 4:23 15:17	18:16 20:4	NOX 7:7 9:24 16:7,8,
22:24	measured 14:2 15:5	mold 6:21	14,17
levels 7:6,11 14:7,17	measurements 12:24	molding 16:20	number 18:20
15:1 18:7	measures 17:11 19:1	Monday 21:6	0 0
limiting 5:1 23:7	meat 9:21	monitoring 11:13 15:1 17:21 19:15	
line 5:12,15	meet 11:22 12:14,25	monoxide 10:15	000 3:2

Regional Public Hearing

			· ·
observed 14:8 17:25	paths 19:4	18:12 19:3,23 20:17	presenting 11:2
obviously 10:24	patience 8:24 25:8	21:3 23:1,13,19 24:25 25:1	20:12
20:25	patient 4:10 6:11		preservation 4:12
occurred 14:10	Paul 8:13,22	PM 10:15 16:14,17 17:7	pretty 22:19
October 3:1 20:8 21:6 25:2	pay 4:16	PM10 6:20 10:16	primarily 24:7
	peer 20:4	PM2.5 4:2 6:15,16,22	primary 9:17,18
off-road 16:16	people 18:22	7:2,6,7,10,11,14,17,	prior 3:23
Office 24:8,10,11	percent 13:17 16:6	23 9:16,17,18,22	problem 3:7 21:23
Officer 3:15	percentile 11:12,14,	10:2,3,16,20,21,25 11:5,13 12:22 13:3,	24:10
Oh 9:7	15,17,18 12:20	5,9,17,24 14:2,13	problematic 3:11
Okay 8:3,17 9:9,14	13:16	15:1,6 16:7 19:15	problems 4:9 21:14
10:10 21:24,25 22:10,17,21,24	period 4:3 12:14	PM2.5. 7:21 9:23	22:8
23:23 24:17,21	13:25	point 22:24 25:4	proceed 3:12 4:2
onward 13:10	periodically 10:16	points 24:1	process 5:19 13:5 19:24
order 5:24 10:10 11:8	person 5:2	pollen 6:21	Profanity 5:21
Orders 4:6	phone 4:17 5:10,12 6:3 21:4 23:4 24:25	pollutants 9:23	Program 3:17,18,19
organic 6:24 9:24	photochemical 7:18	10:12,14	progress 13:18
overall 12:22	Pirveysian 3:16 6:5,	possibility 6:10	14:12,24 17:3,4,13
oxides 9:25	6,7 8:7,21 9:8,10,14	possible 19:19	prohibited 5:22,25
ozone 10:14	10:7,10 12:1 21:18	posters 5:20	prohibiting 5:20
	23:17 24:23 25:11	potential 14:6	properly 20:10
Р	place 17:11	power 9:20	proposed 19:25 20:2
	placed 4:22	precursors 16:7	protect 10:10
p.m. 25:12	plan 3:11 4:1 6:14	preliminary 14:19	provide 5:8 6:13
pad 5:12	11:2 15:18 16:2,4,5, 19,23 17:1,2 18:11	15:7	18:23,24 21:3
panel 20:11	19:5,6,12,21 20:2,3,	premature 7:3	provided 20:9
panelists 21:13	5,6,12,13,20,22	prepared 11:1 16:2	provides 20:21
part 14:25	Planning 3:15,16 6:7	presence 7:18,20	provisions 15:21
participants 4:21 24:18	plants 9:20	present 3:25 21:1	17:14
	plays 7:10	presentation 3:24	public 4:3,6,9 5:1,2,6,
participating 25:3	please 4:17 5:6,10,	4:25 6:5,9,13 8:1,4, 8,11,14 11:1 21:7,	8,19 10:11 19:24
participation 4:9 5:21	15,18 6:9,11 7:4 9:11 10:4,19 11:7,23	12,19 23:20	20:7,8,19 21:10 22:14,15,25 23:1,3,
particles 6:17,20,22, 24 7:25	12:16 13:2,14 14:11,	presented 19:25	7,8,12 25:5
	23 15:13 16:1 17:17		

www.aptusCR.com

pursuant 4:5	13,17,21 25:4	reviewed 10:17	SEP 20:16
put 21:15,21 23:2	referring 16:10	revised 10:17	September 20:6,7
put 21.10,21 20.2	refers 6:16	right 3:4 5:1 6:12	serious 11:4
Q	refineries 9:20	24:8,25	Set 20:11
		rights 5:24	
quality 6:8 10:13,21 12:23 15:18 17:20	reflected 18:1,2	rise 7:15	seven 15:10
18:16 19:10 20:5	regional 4:6 18:15 20:7,19	Riverside 12:12	Shannon 21:24,25 22:1,2,4,5
quantitative 17:5	Register 15:17	Roberts 3:21	sharing 8:5
questions 4:4 21:1,2	regulation 17:9	role 7:11	sheet 20:20
22:13 23:21,22	regulations 13:19	rule 15:21,22 17:8,15	ships 9:19
24:22,24	16:9,10,11,12,13,22	rules 3:17 5:19 6:1,7	show 14:16 15:19
quickly 21:19	17:7 18:19,21,22 19:1,9		16:3,6 17:4
R	related 24:6	S	showing 13:20
	released 20:6,20	sampling 11:14,16	shows 15:8 16:20
rainfalls 7:22 13:8	relevant 21:3	samplings 11:15	shut 6:2
raise 5:7,10 23:1,2,4, 13	relies 19:8	sand 6:18	signal 5:7,13
raised 23:15,24	relying 17:19 18:14	Sang-mi 3:18 8:2	significant 7:1,10
react 10:1	remain 5:20	Sarah 3:14 8:25 21:8	13:4 16:14
reactions 7:18	remarks 3:23	22:13 24:3,24	significantly 14:14
	represents 11:20	saw 13:10 15:3	signs 5:20
read 3:22	require 18:6	scientific 10:17 20:4	silence 4:17
reading 11:16	required 12:15 13:1,	Scott 3:19	site 11:13 14:1
readings 11:18 12:24	22 15:18 19:5	screen 5:6,11 8:5	sites 19:13
reason 17:24	requirement 12:5	23:5	six 10:13
reasonable 17:3	16:8 17:2,3,10,14	secondary 9:23 10:2	slide 7:4,8 8:6 9:2,3, 4,11 10:4,19 11:7,
reconnected 3:10	requirements 16:4	see 3:6,8 8:6,7,8,9	23,25 12:1,8,16
reducing 17:4,13	19:6,12	11:21 12:4,10,19 13:4 14:13	13:2,14 14:11,23
reduction 16:6	requiring 15:24	seeing 23:15,23 24:6	15:13 16:1 17:17 18:12 19:3,23 20:17,
reductions 16:8,14, 17,21 17:6 18:7,18,	respect 5:19	seeing 23:15,23 24:6 seen 14:24 15:5	24
23 19:8	respiratory 7:2		slightly 15:2
Rees 3:4,14 8:9,23	rest 14:22 15:11 19:15	send 8:20	smaller 6:23
9:3,7,9 10:8 11:24	result 6:1 16:16	sent 8:21	smart 5:10 23:3
21:9,20 22:7,10,12, 15,21,24 23:23 24:4,	review 4:14 5:17 20:4	sentence 8:18	smoke 9:20 17:8
10,21,2120.2027.7,	1 EVIEW 4.14 5:17 20:4		
	1	1	1

smooth 4:8	summary 20:21,22	times 22:19 25:7	unusual 14:9
somebody 8:19	sunlight 7:16,18	today 3:25 11:2 20:8,	unusually 15:4
sources 6:23,25 7:7,8	Supervisor 3:18,19,	25 21:1	updated 16:19 18:15
9:17,20 10:1 14:6	20	traditional 17:22	use 5:20 12:20 16:15
South 4:22 6:8,13	supplemental 17:20	18:5,14	18:5 24:11
11:3 12:3 15:25	supporting 20:18	trap 7:14	
speak 24:9	sure 8:12 12:7 17:11	treat 5:18	V
spike 15:3	21:11	trend 13:3,10 17:20 19:11	value 11:9,11,21
Staff 4:22,25 21:13	surface 7:14		12:21 13:12,20
24:7,20	system 20:1	triggered 15:21	19:18
standard 4:2 6:15 11:3,5,9,11,21,22		truck 16:13	values 12:2,3,9,10,
12:4,11,15,20,25	T	trucks 9:18	13,18 14:20 19:20
13:7,13,21,22 14:19,	tap 5:10	try 3:8 8:11 22:6	variety 7:7
22 15:2,3,6,8,9,12, 17,19,20 16:3 17:12	technical 20:4	tuning 8:23	ventilation 7:12
18:10,17,24 19:2,13,	technology 3:7	turn 5:14 6:5 9:12	video 5:21 6:2 9:13
21,25	teleconference 4:13	21:7 22:24	12:7
standards 10:13,16,		two 4:11 10:15,22 12:18,21,23 13:20,	videoconferencing 4:7
21,22,25 12:5,13 13:20 16:3	telephone 4:8	21 23:25	violation 5:25
	terms 9:16 13:15 14:24 17:18 19:4,24	two-pager 20:21	VOC 7:7 16:7
stands 9:24	thank 3:5 22:22 25:5	two-year 12:17	
star 5:12 23:6,13	thanks 21:9 25:2,11		VOCS 9:23
start 3:13		U	volatile 9:24
stationary 9:19	thing 24:23		volunteer 22:7
stations 12:2,5,9,11,	things 6:21 24:1 25:8	U.S. 10:12	
19 13:21	think 3:7 9:3,4,5,10 25:4	Uh-huh 22:23	W
status 13:15	third 11:17	understand 21:23	want 3:12 4:14 8:25
Storms 7:22		22:8	9:12 21:22 22:6 23:
strange 24:15	three 5:2 11:20 14:1, 10 15:4 23:8	understood 22:20	wanted 21:11
strategies 16:24,25	three-year 11:12	underway 6:4	warm 7:13
strategy 18:4,6 19:7	12:2,9,14	unmute 4:24 5:15	wasn't 21:14 23:18
subject 11:1	threshold 15:23	21:22,24 22:3	water 7:20,23
submit 25:1	time 5:3,16 12:8 13:7,	unmuted 22:5	way 6:16 8:15
submitted 20:15 21:5	25 14:15 23:9,10	unrealistic 18:6	we'll 3:11 4:2,3 7:8
sulfur 10:15	24:2	unruly 5:23	21:22 23:16,24

we're 3:6,8,25 5:1
16:10 17:19 25:7
we've 14:24 15:5
web 4:12
website 20:23
WEDNESDAY 3:1
weight 17:20 19:10
wildfires 7:9 19:17
wood 9:20
wood-burning 14:5 15:22 17:15
working 19:16
WRIGHT 8:16,18,25
22:3,13,17 24:3,5
written 21:5 25:1
Y
Yeah 8:21 22:18 24:23
year 11:19 14:22
15:11,19 19:16
years 10:22 11:20 12:18,21,23 13:6
16:18
Z
zoom 3:7,10 4:9,12,
21 5:5,6,9,16 6:3
12:6 22:25 24:12
Zorik 3:16 6:5,7 9:5 10:5 21:9 22:20

ATTACHMENT D



SUBJECT: NOTICE OF EXEMPTION FROM THE CALIFORNIA ENVIRONMENTAL QUALITY ACT

PROJECT TITLE: ATTAINMENT PLAN FOR 2006 24-HOUR PM2.5 STANDARD FOR THE SOUTH COAST AIR BASIN

Pursuant to the California Environmental Quality Act (CEQA) Guidelines, the South Coast Air Quality Management District (South Coast AQMD), as Lead Agency, has prepared a Notice of Exemption pursuant to CEQA Guidelines Section 15062 – Notice of Exemption for the project identified above.

If the proposed project is approved, the Notice of Exemption will be electronically filed with the State Clearinghouse of the Governor's Office of Planning and Research to be posted on their CEQAnet Web Portal which, upon posting, may be accessed via the following weblink: <u>https://ceqanet.opr.ca.gov/search/recent</u>. In addition, the Notice of Exemption will be electronically posted on the South Coast AQMD's webpage which can be accessed via the following weblink: <u>http://www.aqmd.gov/nav/about/public-notices/ceqa-notices/notices-of-exemption/noe---year-2020</u>. The electronic filing and posting of the Notice of Exemption is being implemented in accordance with Governor Newsom's Executive Orders N-54-20 and N-80-20 issued on April 22,2020 and September 23, 2020, respectively, for the State of Emergency in California as a result of the threat of COVID-19.

NOTICE OF EXEMPTION FROM THE CALIFORNIA ENVIRONMENTAL QUALITY ACT (CEQA)

To:	Governor's Office of Planning and Research - State	From:	
	Clearinghouse		
	1400 Tenth St, Suite 222		
	Sacramento, CA 95814-5502		

South Coast Air Quality Management District 21865 Copley Drive Diamond Bar, CA 91765

Project Title: Attainment Plan for 2006 24-hour PM2.5 Standard for the South Coast Air Basin

Project Location: The project is located in the four-county South Coast Air Basin portion of the South Coast Air Quality Management District (South Coast AQMD) jurisdiction. The South Coast Air Basin includes all of Orange County and the non-desert portions of Los Angeles, Riverside and San Bernardino counties.

Description of Nature, Purpose, and Beneficiaries of Project: The South Coast Air Basin (Basin) is designated as a Serious nonattainment area for the 2006 24-hour PM2.5 National Ambient Air Quality Standard (standard). The United States Environmental Protection Agency issued a final determination that the Basin failed to achieve the standard (35 micrograms per cubic meter) by the December 31, 2019 attainment deadline triggering the requirement for the South Coast AQMD to revise its State Implementation Plan by December 31, 2020. To demonstrate how attainment of the standard will be achieved, South Coast AQMD has developed an attainment plan for the Basin which addresses directly-emitted PM2.5 and PM2.5 precursors (e.g., nitrogen oxides (NOx), sulfur oxides (SOx), volatile organic compounds (VOC), and ammonia) by: 1) updating the 2018 base year and 2023 future year emission inventories; 2) demonstrating a five percent annual reduction of NOx emissions based on continued implementation of existing regulations; 3) updating the air quality modeling analysis and providing supplemental weight of evidence analysis for demonstrating attainment; 4) evaluating control strategies and emission reductions needed for attainment including potential feasible measures and the impact of existing and recently adopted rules and regulations by South Coast AQMD and California Air Resources Board (CARB); 5) including contingency measures; and 6) addressing other federal Clean Air Act requirements such as a Reasonable Further Progress demonstration. The Basin is expected to attain the 2006 24-hour PM2.5 standard in 2023 based on the continued implementation of existing regulations of existing regulations and programs by the South Coast AQMD and CARB.

Public Agency Approving Project: South Coast Air Quality Management District Agency Carrying Out Project: South Coast Air Quality Management District

Exempt Status:

CEQA Guidelines Section 15061(b)(3) – Common Sense Exemption

CEQA Guidelines Section 15308 - Actions by Regulatory Agencies for Protection of the Environment

Reasons why project is exempt: South Coast AQMD, as Lead Agency, has reviewed the proposed project pursuant to: 1) CEQA Guidelines Section 15002(k) – General Concepts, the three-step process for deciding which document to prepare for a project subject to CEQA; and 2) CEQA Guidelines Section 15061 – Review for Exemption, procedures for determining if a project is exempt from CEQA. Since the proposed project relies on the continued implementation of existing regulations and programs by the South Coast AQMD and CARB to reduce emissions without proposing new requirements that would involve physical changes, it can be seen with certainty that there is no possibility that the proposed project may have a significant adverse effect on the environment. Therefore, the proposed project is exempt from CEQA pursuant to CEQA Guidelines Section 15061(b)(3) – Common Sense Exemption. The proposed project is also categorically exempt from CEQA pursuant to CEQA Guidelines Section 15308 – Actions by Regulatory Agencies for Protection of the Environment, because the proposed project is designed to further protect or enhance the environment by demonstrating how attainment with the 2006 24-hour PM2.5 standard in the Basin will be achieved. Further, there is no substantial evidence indicating that any of the exceptions to the categorical exemption pursuant to CEQA Guidelines Section 15300.2 apply to the proposed project.

Date When Project Will Be Considered for Approval (subject to change): South Coast AQMD Governing Board Hearing: December 4, 2020

CEQA Contact Person: Kendra Reif	Phone Number: (909) 396-2492	Email: <u>kreif@aqmd.gov</u>	Fax: (909) 396-3982	
Regulation Contact Person: Kayla Jordan	Phone Number: (909) 396-2539	Email: <u>kjordan@aqmd.gov</u>	Fax: (909) 396-3324	

Signature:

Date Received for Filing:

(Signed Upon Board Approval)

Barbara Radlein Program Supervisor, CEQA Planning, Rule Development, and Area Sources



South Coast Air Basin Attainment Plan for 2006 24-hour PM2.5 Standard

Board Meeting

December 4, 2020



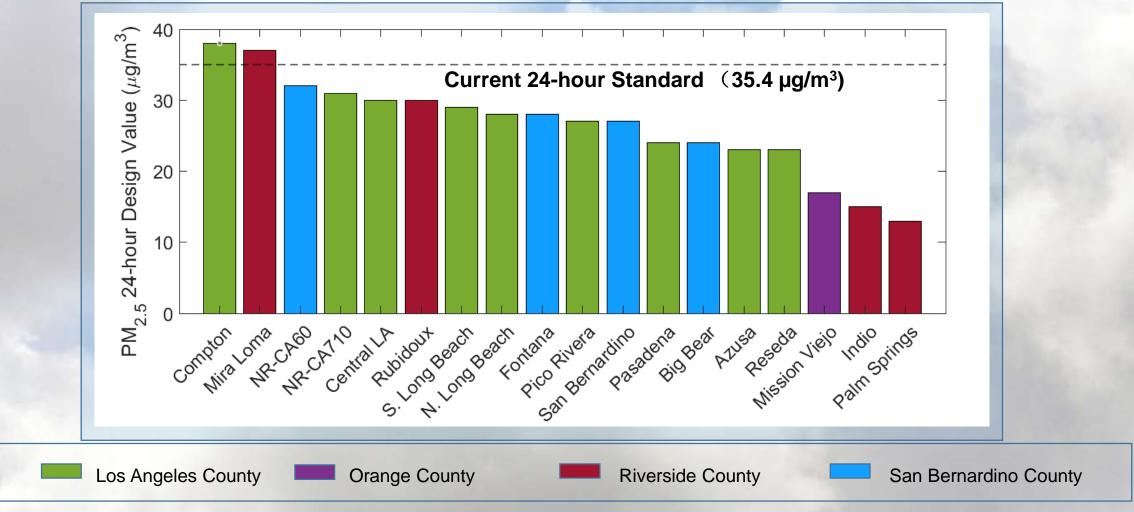
PM2.5 National Ambient Air Quality Standards

National Ambient Air Quality Standards

Standard	Level	Attainment Deadline	South Coast Attainment Status
1997 Annual PM2.5	15 μg/m³	2015	Attained in 2013
1997 24-hour PM2.5	65 μg/m³	2015	Attained in 2013
2006 24-hour PM2.5	35 μg/m³	2019	Serious Nonattainment
2012 Annual PM2.5	12 μg/m³	2025	Serious Nonattainment



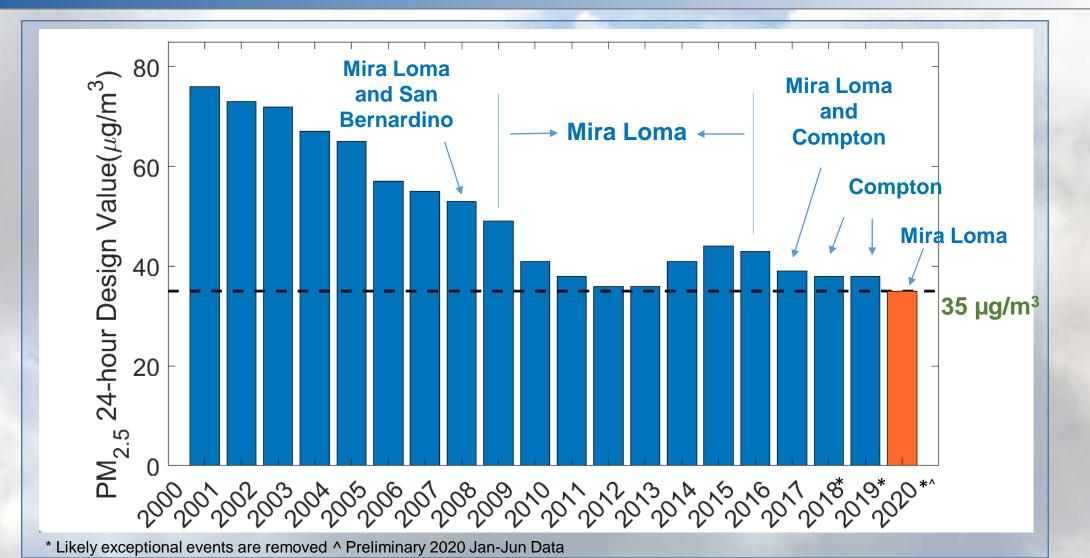
2017-2019 3-year Design Values*



* Data likely to be approved as exceptional events by U.S. EPA removed from analysis



Overall Progress towards Attainment



4

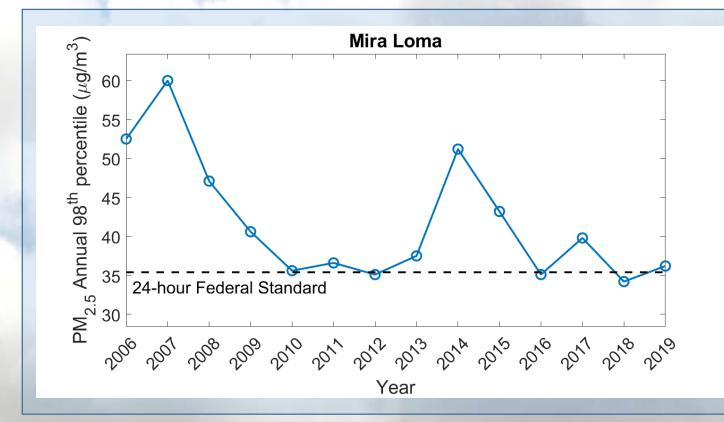


- Based on the design value for 2017-2019, South Coast Air Basin failed to attain the 2006 24-hour PM2.5 standard by December 31, 2019
 - Both the Mira Loma and Compton sites exceeded the standard
- For 2017-2019, Compton became the highest site, due to three abnormally high PM2.5 episodes measured on January 1st and late December 2017
 - Likely causes are anomalous human activities such as wood burning and fireworks, adverse meteorology and other local sources
 - High levels at Compton were not observed before and after 2017



Progress at Mira Loma

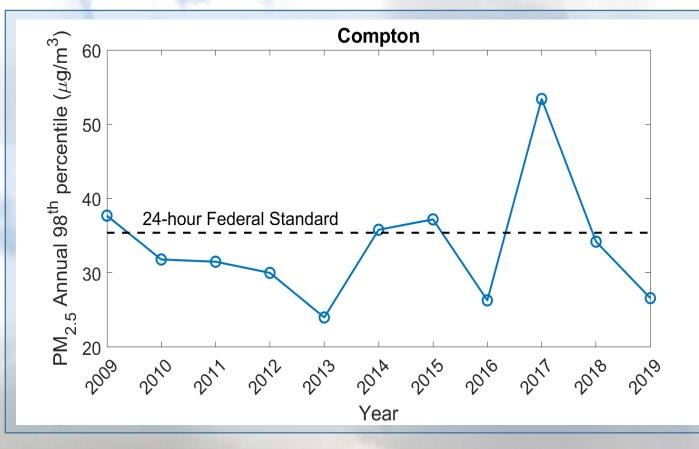
- Mira Loma, the highest site since 2008, is impacted by secondary PM formation as well as local sources
- Mira Loma is very close to attainment
- Preliminary 2020 design value (years 2018-2020) to date shows that Mira Loma will attain by the end of 2020, if there are no more than 4 days above the standard for rest of year*





Progress at Compton

- Monitoring data in Compton shows lower PM2.5 levels prior to 2017 and a sharp increase in 2017 only
- Preliminary 2020 design value (years 2018-2020) to date is well below the standard, indicating Compton will attain the standard by the end of 2020
- Compton could have up to 7 days above 45 ug/m3 for rest of year and still meet the standard*





Implications of Nonattainment

EPA Notice of Failure to Attain

• Final rule published in Federal Register on September 16, 2020

Contingency Measures

- Contingency provisions triggered in Rule 445-Wood Burning Devices
 - Curtailment threshold lowered from 30 to 29 $\mu g/m^3$

State Implementation Plan (SIP) Revision

• Due to EPA on December 31, 2020



PM2.5 Plan Revision – Key Requirements

5% Reduction of PM2.5 or One of Its Precursors (NOx, NH3, SOx, and VOC)

• NOx emissions reduced by more than 5% per year from existing regulations

Emission Inventory and Attainment Demonstration

• Updated emissions inventory; expeditious attainment expected in 2023 based on emission reductions from existing regulations

Control Strategy Analysis

- Continued implementation of Serious area plan control strategy included in 2016 AQMP
- Analysis of other feasible measures

Reasonable Further Progress and Quantitative Milestone

• Demonstrated based on reductions from existing regulations and recently adopted PM regulations

Contingency Measures

Contingency provisions already included in Rule 445 – Wood-Burning Devices



Attainment Demonstration

- **Compton** Supplemental weight of evidence and air quality trend analysis based on monitoring data
 - Traditional attainment demonstration using chemical transport modeling is not appropriate for Compton
 - High PM episodes observed in 2017 were likely driven by anomalous human activities which are not reflected in the emissions inventory
 - If local emissions causing non-attainment are unknown, difficult to develop an effective control strategy
 - Traditional control strategy for Compton would require unrealistic levels of emissions reductions in the entire Basin and may not be effective
 - Compton will very likely be in attainment before U.S. EPA considers plan
- Mira Loma and Other Stations– Traditional Approach Updated emissions inventory and regional air quality modeling
 - Attainment expected with baseline emissions (existing regulations) by 2023 with recently adopted regulations providing further assurances



Path Forward

Submit Required Plan



- Attainment strategy based on Mira Loma, with alternate approach for Compton
- Ongoing emission reductions from adopted rules and regulations
- Demonstrate annual reduction of 5% until attainment
- Plan may be moot if all sites attain by end of 2020 (probability of \sim 50%)

Clean Data Determination



- Closely monitor PM2.5 levels in 2020 (Dec)
- Possible exceptional events such as wildfire and fireworks to be addressed promptly working with CARB and EPA; these exceedances are excluded in design value calculations
- Potential Clean Data Determination by U.S. EPA if 2020 design values are below standard, attainment plan not needed



Public Process

Summer 2020	Fall 2020	Winter 2020	
Mobile Source Committee	Draft Plan Released	South Coast AOMD Board	

- Mobile Source Committee (August 21)
- Advisory Groups
 - STMPR (August 20)
 - AQMP (September 3)

- Draft Plan Released (September 18)
- Regional Public Hearing (October 7)
- Draft Final Plan Released (November 3)
- Set Hearing (November 6)

- South Coast AQMD Board Consideration (December 4)
- CARB Board Consideration (December 10-11) – Submittal to EPA following CARB Approval



Key Public Comments

Comments		Staff Responses	
		 Control strategy analysis includes an evaluation of emissions controls for directly emitted PM2.5 and all PM2.5 precursors (NOx, SOx, VOC, and ammonia) 	
	Evaluation of all potential control measures for PM2.5 and PM2.5 precursors	 Implementation of Best Available Control Measures (BACM) as approved in the 2016 AQMP and 2016 State SIP Strategy as well as an evaluation of additional feasible measures 	
		 Covers point, area, mobile sources as well as transportation control measures 	
		 No additional feasible measures were identified 	
	Local control strategies to reduce emissions from wood burning	 Anomalous wood burning may be the primary cause of high PM levels at Compton in 2017 but since these episodes have not occurred before or after 2017, a localized wood burning control program may not provide any benefits 	
		 Additional control options for residential wood burning will be further evaluated under amendments to Rule 445 (Wood-Burning Devices) 	



Key Public Comments (cont'd)

Comments		Staff Responses	
:	Only EPA SIP-Approved measures may be credited toward attainment or Reasonable Further Progress (RFP)	 Attainment demonstration and 5% annual reductions are based on emission reductions from adopted regulations that have been SIP- approved For RFP demonstration, in addition to the SIP-approved regulations and programs reflected in future baseline emissions, emission reductions from Rule 445 and CARB's Heavy-Duty Vehicle Inspection Program and Periodic Smoke Inspection Program are relied upon; Both have been submitted to the SIP pending EPA's reviews and actions 	



- Adopt the Resolution
 - Determining that the Attainment Plan for 2006 24-hour PM2.5 Standard for the South Coast Air Basin is exempt from the requirements of the California Environmental Quality Act
 - Approving the Attainment Plan for 2006 24-hour PM2.5 Standard for the South Coast Air Basin and directing staff to forward the Attainment Plan to CARB for approval and submission to U.S. EPA for inclusion in the SIP