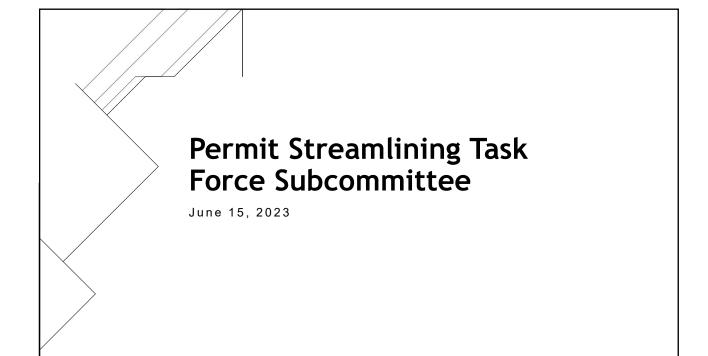


# PERMIT STREAMLINING TASK FORCE SUBCOMMITTEE MEETING June 15, 2023



# Agenda



Application Inventory Update



Strategic Initiatives



Online Filing Update



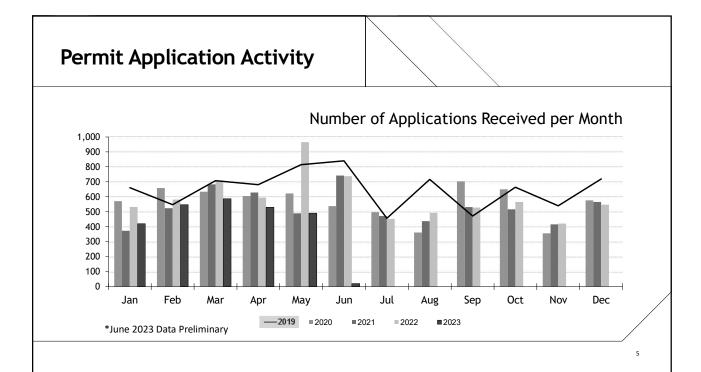
Source Test Tracking Portal

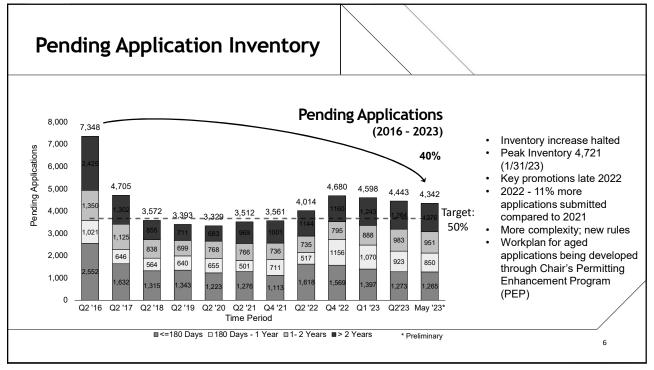


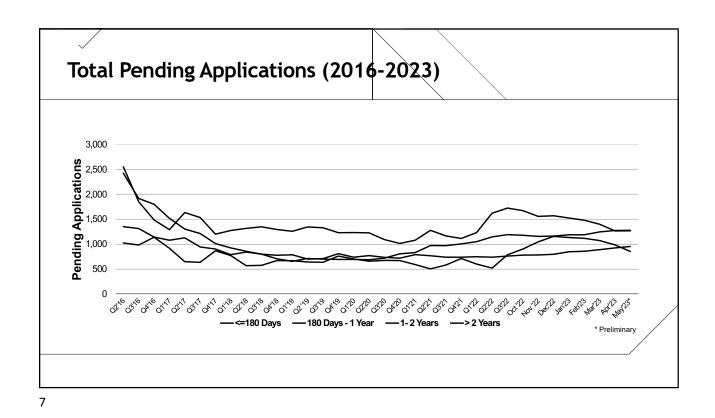
Other Business and Public Comment

3









**Dashboard Pending Action Trends** 5,000 4,500 744 4,000 3,500 3,000 2,500 2,000 728 1,023 744 566 1,002 748 749 931 719 653 688 719 655 Number 1,500 1,000 Apr '20 ■ In Process
■ Awaiting Agency
■ Awaiting Facility \*June 6, 2023

# Pending Permit Application Status Dashboard April 2023 Snapshot

Completeness Determ. (Facility Action)		In Process		Awaiting Facility Action		Awaiting South Coast AQMD Action	
<b>Add'I Info. Req.</b> Related App A/I	<b>7%</b> 1%	Engineering Evaluation and Administrative Processing	62%	Compliance Review Draft  Conduct Source Test Awaiting Constr.	1% 3% <b>2%</b> 2%	Supv/Mgr Review Related App Proc. Other Agency Rev. Source Test Review Policy Review Field Eval Public Notice	14% 3% 2% 1% 1% < 19

Data to be utilized to identify opportunities for permitting enhancements

9

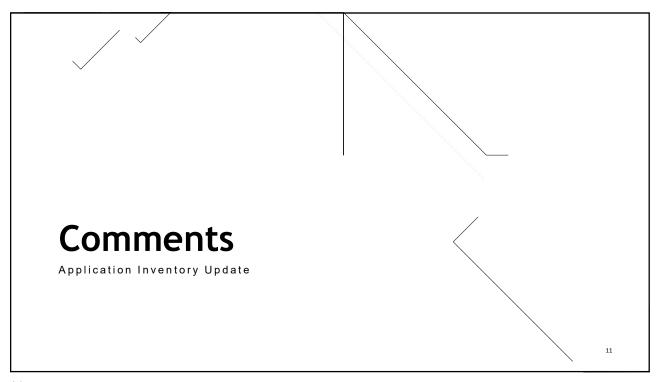
9

## Pending Permit Application Status Dashboard

April 2023 Snapshot - Aged Apps (> 2 years)

Completeness Determ. (Facility Action)		In Process		Awaiting Facility Action		Awaiting South Coast AQMD Action	
<b>Add'I Info. Req.</b> Related App A/I	<b>10%</b> 1%	Engineering Evaluation and Administrative Processing	50%	Compliance Review Draft  Conduct Source Test Awaiting Constr.	2% 2% <b>6%</b> 4%	Supv/Mgr Review Related App Proc. Other Agency Rev. Source Test Review Policy Review Field Eval Public Notice	13% 6% 1% 3% 1% < 19 < 19

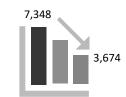
Higher portion of aged applications are awaiting facility action





## Permitting Enhancement Project (PEP)

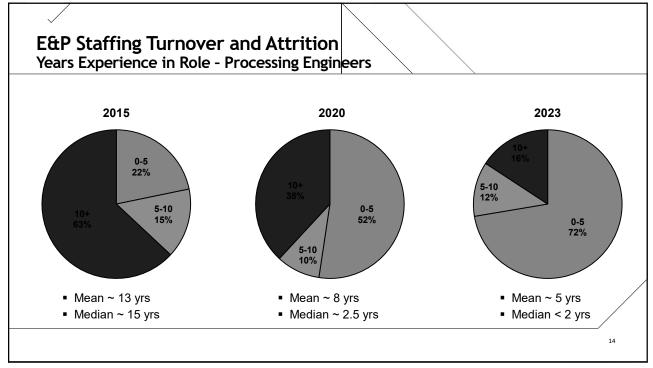
- Chair announced priority initiative to enhance permitting system (April 2023)
  - Staffing and workload challenges resulting in increased application inventory
  - Initiative to modernize permitting process and improve issuance timelines
  - Staff will present a comprehensive workplan at August 2023 Board meeting
- Average of 500-600 applications received monthly
- Previous effort 2016 Action Plan to address:
  - Growing inventory of pending applications
  - Issuing permits in a timely manner
  - Increasing transparency
  - 2016 Goal: cut pending application inventory by 50% (3,674)
  - Current pending application inventory: 4,340



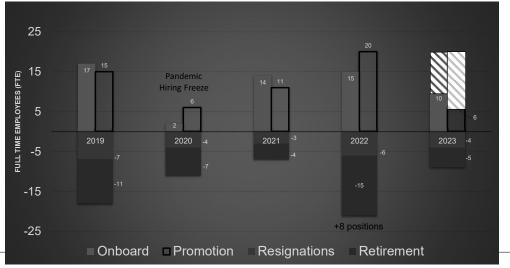
2016 Inventory Reduction

13

13



# E&P Staffing Recent Efforts



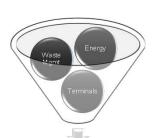
Current Total Budgeted FTEs: 173

15

#### **Workflows**

#### Analysis and Adjustments in 2022

- 2022 Dashboard analysis identified bottlenecks
  - Supervisory review stage (primary bottleneck)
  - Additional supervisory positions added
  - 8 additional positions in Q4 2022
    - · Mid-year budget
    - December 2022 promotions
    - · Staff retention challenges
  - Debottlenecking review
- Source Test Reviews
  - Prioritized aged source test reviews
- Redistribution of workloads

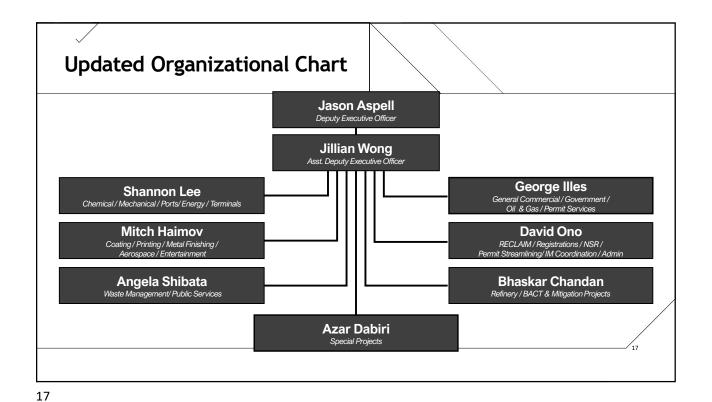


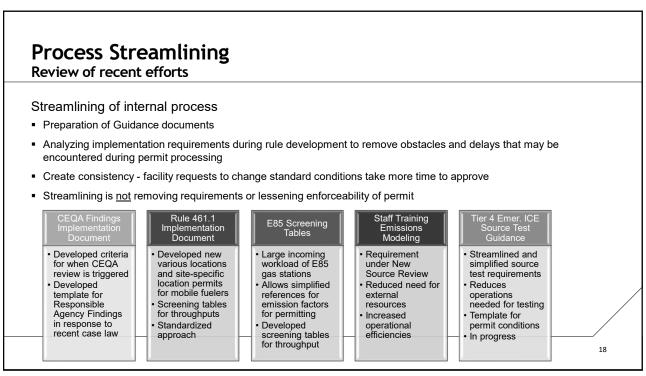
Single Supervisor Review

Removing all single review "points of failure" in the 6 permitting teams

16

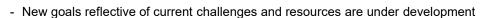
15





#### **E&P Goals**

- Current goal structure to reduce inventory has resulted in focus on quick completions
  - Does not account for volume of incoming applications
  - Includes applications not awaiting District action
  - All applications, regardless of complexity and regulatory timelines, are weighted the same
  - 70% of applications are completed within 180 days
    - Approx. 90% of non-Title V applications are completed within 180 days
  - Complex applications may become aged
    - · Long term projects, changing engineer assignments
    - CEQA
    - · Regulatory and engineering challenges
      - Lower emission limits additional monitoring provisions
      - Monitoring of capture and control efficiencies
      - Rigorous rule requirements





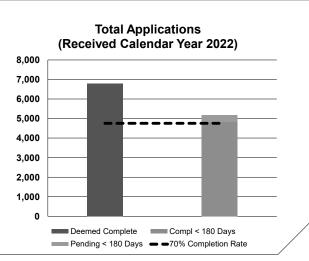
--

19

#### E&P Goals - FY2023/2024

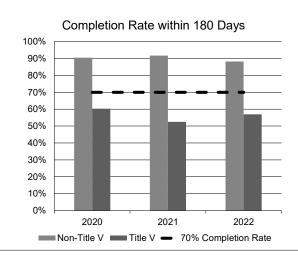
#### **Timely Completion Goal**

- Maintain current completion rate of 70% within 180 days
- For applications received in calendar year 2022, on target to exceed rate
- Reviewing application subcategories for complexity and timelines



20

#### **E&P Goals - Considerations for PEP**



#### **Title V Applications**

- Title V applications are more complex with additional review milestones from EPA and public comment
- Regulation XXX Title V Permits allows additional time for processing
- Title V applications include subcategories for de minimis, administrative and significant amendments
- Initial Title V, significant, and renewal applications have longer (18 month) lead times
- US EPA requires enhanced statement of basis for new approvals

21

21

# **E&P Goals - Considerations for PEP** (cont'd)

- Timelines and metrics for Title V applications may be appropriate for specific teams
- Review other subcategories to identify efficiency opportunities and to estimate processing times
  - Leverage dashboard to track cumulative time for various tasks
  - Segregate applications based on equipment type, regulatory program, industry, federal or state regulatory applicability
  - Revisit E&P team workloads with respect to processing time expectations
  - Align E&P staffing efforts with permit application inventory composition
- Ideal goals and metrics would consider both regulatory timelines and stakeholder expectations

# Other PEP Considerations - Pre-application Meetings

- Encourage pre-application meetings for Title V facilities and complex projects
- Allows staff to get better understanding of project
- Allows applicants to communicate timelines
- Identify the information needed in the permit application CEQA status
- Avoids multiple information requests prior to deeming application complete

23

23

#### Other PEP Considerations

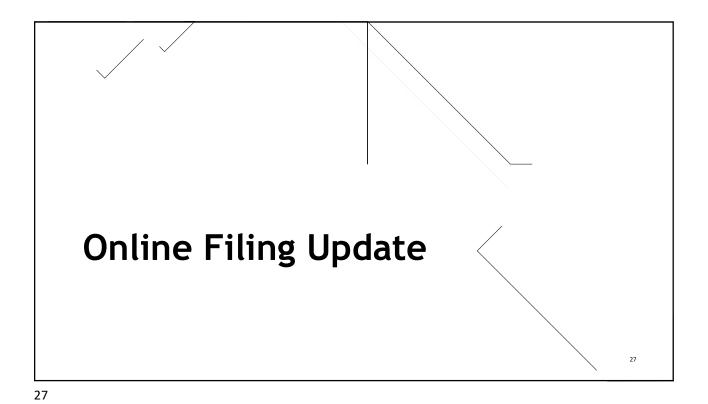
**Permit Public Noticing** 

- Have experienced recent issues with Public Noticing
- Delays in permit issuance due to:
  - Facilities not sending out Public Notices in a timely manner
  - Missing addresses which necessitates re-starting public review period
- Facilities add in their own flyer to the mailing which creates confusion within communities
- New Public Noticing team to streamline this function
  - Lessen burden on processing engineers to track noticing efforts

# Membership Input

Staff is seeking input from Permit Streamlining Task Force members on development of potential PEP measures





### **Online Modules**

#### Rule 222 Registrations

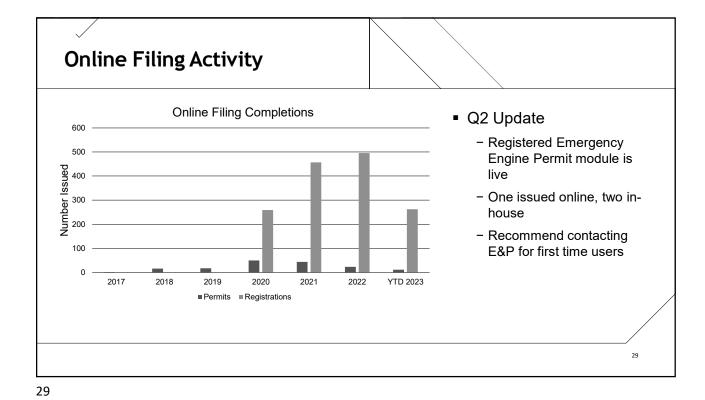
- 222-A, Negative Air Machines (Asbestos)
- 222-B, Boilers (1-2 mmBtu/hr)
- 222-C, Commercial Charbroilers
- 222-CT, Cooling Towers
- 222-TP, Tar Pots
- 222-PW, Pressure Washers
- 222-FO, Food Oven
- 222-OS, Storage of Odorants
- 222-U, Equipment Used to Store Aqueous Urea Solutions
- 222-AT, Asphalt Day Tanker

#### Rule 222 Registrations (cont.)

- 222-AH, Asphalt Pavement Heater
- 222-DB, Diesel Fueled Boiler
- 222-MT, Micro-Turbines
- 222-PH, Portable Diesel Fueled Heater

#### Permit to Operate

- Dry Cleaners
- Automotive Repair Facility Spray Booths
- Certified Emergency Engines Registration Permit
- Gasoline Dispensing Facilities (offline)



## **Development**

- Remaining R222 Forms
  - Remainder of Rule 222 items are infrequently used
  - Continue to have paper option
- Dashboard Enhancement
  - Support PEP efforts
  - Incorporate historical reporting for analysis of trends
  - Allow for additional categories based on stakeholder input
- CLean Air Support System (CLASS) Migration Project
  - CLASS is the software used for permit processing
  - Platform modernization
  - Multi-year, multi-divisional effort



30

